# Agency 2013 Crime Report

## Cascade Police Department

Population: County: 893 Valley

## Offense Overview

<ul> <li>Offense total</li> </ul>	57
<ul><li>% change from 2012</li></ul>	72.7
<ul><li># of cleared offenses</li></ul>	11
Percent cleared	19.3

- Group "A" Crime Rate per 100,000 population 6383.0
- Summary based reporting crime rate per 100,000 population is calculated for other state crime comparisons only. 2799.6

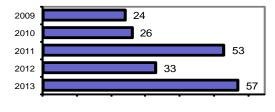
#### **Arrest Overview**

<ul> <li>Arrest total</li> </ul>	16
<ul><li>% change from 2012</li></ul>	23.1
<ul> <li>Adult arrest total</li> </ul>	13
<ul> <li>Juvenile arrest total</li> </ul>	3

Arrest Rate per 100,000 population 1791.7

	Offenses		Arre	ests
Group "A" Offenses	# Reported	# Cleared	Adult	Juvenile
Murder	0	0	0	0
Negligent Manslaughter	0	0	0	0
Rape	0	0	0	0
Robbery	0	0	0	0
Aggravated Assault	0	0	0	0
Burglary	3	0	0	0
Larceny	21	1	1	0
Motor Vehicle Theft	1	0	0	0
Arson	0	0	0	0
Simple Assault	5	0	0	0
Intimidation	4	0	0	0
Bribery	0	0	0	0
Counterfeiting/Forgery	0	0	0	0
Vandalism	9	0	0	0
Drug/Narcotics	6	6	5	0
Drug Equipment	5	4	0	0
Embezzlement	0	0	0	0
Extortion/Blackmail	0	0	0	0
Fraud	1	0	0	0
Gambling	0	0	0	0
Kidnapping	0	0	0	0
Pornography	0	0	0	0
Prostitution	0	0	0	0
Sodomy	0	0	0	0
Sexual Assault w/Object	0	0	0	0
Fondling	0	0	0	0
Incest	0	0	0	0
Statutory Rape	0	0	0	0
Stolen Property	2	0	0	0
Weapon Law Violation	0	0	0	0
Total Group "A"	57	11	6	0

## Total Offenses - 5 year trend



## 2009 9 2010 17 2011 25 2012 13

Total Arrests - 5 year trend

	Arrests	
Group "B" Arrests	Adult	Juvenile
Bad Checks	0	0
Curfew/Vagrancy	0	0
Disorderly Conduct	0	0
DUI	1	0
Drunkenness	0	0
Family Offense-nonviolent	0	0
Liquor Law Violation	0	3
Peeping Tom	0	0
Runaways	0	0
Trespass	0	0
All Other Offenses	6	0
Total Group "B"	7	3

2013

## McCall Police Department

Population: 2,851 County: Valley

Offense Overview	
<ul> <li>Offense total</li> </ul>	274
<ul><li>% change from 2012</li></ul>	-19.2
<ul><li># of cleared offenses</li></ul>	118
<ul> <li>Percent cleared</li> </ul>	43.1

- Group "A" Crime Rate per 100,000 population 9610.7
- Summary based reporting crime rate per 100,000 population is calculated for other state crime comparisons only. 3472.5

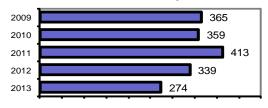
#### **Arrest Overview**

<ul> <li>Arrest total</li> </ul>	184
<ul><li>% change from 2012</li></ul>	-22.7
<ul> <li>Adult arrest total</li> </ul>	160
<ul> <li>Juvenile arrest total</li> </ul>	24

 Arrest Rate per 100,000 population 6453.9

	Offenses		Arre	ests
Group "A" Offenses	# Reported	# Cleared	Adult	Juvenile
Murder	0	0	0	0
Negligent Manslaughter	0	0	0	0
Rape	2	1	1	0
Robbery	1	1	1	0
Aggravated Assault	11	6	3	0
Burglary	20	7	4	1
Larceny	64	8	1	2
Motor Vehicle Theft	1	1	1	0
Arson	0	0	0	0
Simple Assault	47	31	12	3
Intimidation	10	3	0	0
Bribery	0	0	0	0
Counterfeiting/Forgery	1	0	0	0
Vandalism	24	2	1	0
Drug/Narcotics	36	27	18	1
Drug Equipment	32	26	7	1
Embezzlement	0	0	0	0
Extortion/Blackmail	0	0	0	0
Fraud	13	1	0	0
Gambling	0	0	0	0
Kidnapping	0	0	0	0
Pornography	0	0	0	0
Prostitution	0	0	0	0
Sodomy	0	0	0	0
Sexual Assault w/Object	1	0	0	0
Fondling	4	3	0	1
Incest	0	0	0	0
Statutory Rape	0	0	0	0
Stolen Property	0	0	0	0
Weapon Law Violation	7	1	0	0
Total Group "A"	274	118	49	9

## Total Offenses - 5 year trend



# Total Arrests - 5 year trend

2009	272
2010	203
2011	242
2012	238
2013	184
•	

	Arrests	
Group "B" Arrests	Adult	Juvenile
Bad Checks	0	0
Curfew/Vagrancy	0	0
Disorderly Conduct	0	0
DUI	44	1
Drunkenness	4	0
Family Offense-nonviolent	0	0
Liquor Law Violation	16	10
Peeping Tom	0	0
Runaways	0	0
Trespass	1	0
All Other Offenses	46	4
Total Group "B"	111	15

# Agency 2013 Crime Report

## Valley County Sheriff

Population: 5,771 County: Valley

Offense Overview	
<ul> <li>Offense total</li> </ul>	285
<ul><li>% change from 2012</li></ul>	6.7
<ul><li># of cleared offenses</li></ul>	157
Percent cleared	55.1
<ul> <li>Group "A" Crime Rate</li> </ul>	
per 100,000 population	4938.5

 Summary based reporting crime rate per 100,000 population is calculated for other state crime

comparisons only. 1646.2

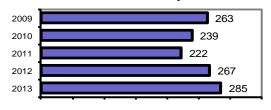
### **Arrest Overview**

<ul> <li>Arrest total</li> </ul>	288
<ul><li>% change from 2012</li></ul>	36.5
<ul> <li>Adult arrest total</li> </ul>	263
<ul> <li>Juvenile arrest total</li> </ul>	25

Arrest Rate per 100,000 population 4990.5

	Offenses			ests
Group "A" Offenses	# Reported	# Cleared	Adult	Juvenile
Murder	0	0	0	0
Negligent Manslaughter	0	0	0	0
Rape	9	5	2	0
Robbery	0	0	0	0
Aggravated Assault	4	3	3	0
Burglary	22	5	1	0
Larceny	57	16	2	0
Motor Vehicle Theft	2	2	1	0
Arson	1	1	0	1
Simple Assault	19	10	4	1
Intimidation	8	4	0	0
Bribery	0	0	0	0
Counterfeiting/Forgery	2	0	0	0
Vandalism	27	7	1	0
Drug/Narcotics	51	49	32	1
Drug Equipment	55	52	15	0
Embezzlement	0	0	0	0
Extortion/Blackmail	0	0	0	0
Fraud	20	1	0	0
Gambling	0	0	0	0
Kidnapping	0	0	0	0
Pornography	0	0	0	0
Prostitution	0	0	0	0
Sodomy	2	0	0	0
Sexual Assault w/Object	0	0	0	0
Fondling	2	1	1	1
Incest	1	0	0	0
Statutory Rape	0	0	0	0
Stolen Property	0	0	0	0
Weapon Law Violation	3	1	1	0
Total Group "A"	285	157	63	4

## Total Offenses - 5 year trend



# Total Arrests - 5 year trend 2009 324 2010 324 2011 259 2012 211 2013 288

	Arrests		
Group "B" Arrests	Adult	Juvenile	
Bad Checks	0	0	
Curfew/Vagrancy	0	0	
Disorderly Conduct	0	0	
DUI	42	0	
Drunkenness	5	0	
Family Offense-nonviolent	0	0	
Liquor Law Violation	31	17	
Peeping Tom	0	0	
Runaways	0	0	
Trespass	0	0	
All Other Offenses	122	4	
Total Group "B"	200	21	

## Valley County Total

Population: 9,515 County: Valley

Offense Overview	
<ul> <li>Offense total</li> </ul>	616
<ul><li>% change from 2012</li></ul>	-3.6
<ul><li># of cleared offenses</li></ul>	286
<ul> <li>Percent cleared</li> </ul>	46.4
Group "A" Crime Rate	

per 100,000 population 6474.0

 Summary based reporting crime rate per 100,000 population is calculated for other state crime comparisons only. 2301.6


#### **Arrest Overview**

<ul> <li>Arrest total</li> </ul>	488
<ul><li>% change from 2012</li></ul>	5.6
<ul> <li>Adult arrest total</li> </ul>	436
<ul> <li>Juvenile arrest total</li> </ul>	52

Arrest Rate per 100,000 population 5128.7

	Offenses		Arrests	
Group "A" Offenses	# Reported	# Cleared	Adult	Juvenile
Murder	0	0	0	0
Negligent Manslaughter	0	0	0	0
Rape	11	6	3	0
Robbery	1	1	1	0
Aggravated Assault	15	9	6	0
Burglary	45	12	5	1
Larceny	142	25	4	2
Motor Vehicle Theft	4	3	2	0
Arson	1	1	0	1
Simple Assault	71	41	16	4
Intimidation	22	7	0	0
Bribery	0	0	0	0
Counterfeiting/Forgery	3	0	0	0
Vandalism	60	9	2	0
Drug/Narcotics	93	82	55	2
Drug Equipment	92	82	22	1
Embezzlement	0	0	0	0
Extortion/Blackmail	0	0	0	0
Fraud	34	2	0	0
Gambling	0	0	0	0
Kidnapping	0	0	0	0
Pornography	0	0	0	0
Prostitution	0	0	0	0
Sodomy	2	0	0	0
Sexual Assault w/Object	1	0	0	0
Fondling	6	4	1	2
Incest	1	0	0	0
Statutory Rape	0	0	0	0
Stolen Property	2	0	0	0
Weapon Law Violation	10	2	1	0
Total Group "A"	616	286	118	13

## Total Offenses - 5 year trend



## 2009 605 2010 544 2011 526 2012 462 2013 488

Total Arrests - 5 year trend

	Arrests		
Group "B" Arrests	Adult	Juvenile	
Bad Checks	0	0	
Curfew/Vagrancy	0	0	
Disorderly Conduct	0	0	
DUI	87	1	
Drunkenness	9	0	
Family Offense-nonviolent	0	0	
Liquor Law Violation	47	30	
Peeping Tom	0	0	
Runaways	0	0	
Trespass	1	0	
All Other Offenses	174	8	
Total Group "B"	318	39	