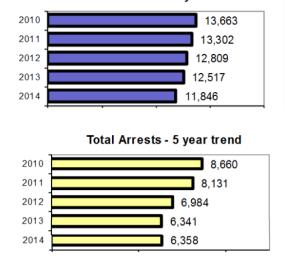
Boise Police Department

Population: 216,260 County: Ada

	-					
			Offe	nses	Arre	ests
		Group "A" Offenses	# Reported	# Cleared	Adult	Juvenile
		Murder	4	3	4	0
Offense Overview		Negligent Manslaughter	0	0	0	0
 Offense total 	11,846	Rape	80	17	11	1
 % change from 2013 	-5.4	Robbery	57	22	17	4
# of cleared offenses	4,471	Aggravated Assault	461	291	181	13
 Percent cleared 	37.7	Burglary	695	58	44	14
		Larceny	3,672	746	563	231
 Group "A" Crime Rate 		Motor Vehicle Theft	198	42	29	4
per 100,000 population	5477.7	Ars on	46	7	5	4
		Simple Assault	1,639	1,168	517	73
 Summary based reporti 	ng	Intimidation	336	121	52	6
crim e rate per 100,000		Bribery	1	이	0	0
population is calculated		Counterfeiting/Forgery	130	22	27	0
for other state crime		Vandalism	1,402	208	90	53
comparisons only.	2410.5	Drug/Narcotics	989	776	575	64
		Drug Equipment	764	692	350	39
		Embezzlement	26	12	12	0
		Extortion/Blackmail	2	0	0	0
Arrest Overview		Fraud	1,020	114	98	6
 Arrest total 	6,358	Gambling	0	0[0	0
 % change from 2013 	0.3	Kidnapping	24	16	5	2
 Adult arrest total 	5,193	Pomography	22	10	7	0
 Juvenile arrest total 	1,165	Prostitution	7	3	3	0
		Sodomy	17	0	1	0
 Arrest Rate per 		Sexual Assault w/Object		[11]	6	3
100,000 population	2940.0	Fondling	65	21	11	6
		Incest	3	1	0	1
		Statutory Rape	11	3	5	0
		Stolen Property	29	9	14	1
		Weapon Law Violation	119	98	41	12
		Total Group "A"	11,846	4,471	2,668	537



	Arrests		
Group "B" Arrests	Adult	Juvenile	
Bad Checks	3	0	
Curfew/Vagrancy	0	25	
Disorderly Conduct	163	27	
DUI	884	12	
Drunkenness	74	0	
Family Offense-nonviolent	13	0	
Liguor Law Violation	257	58	
Peeping Tom	0	0	
Runaways	0	248	
Trespass	165	5	
All Other Offenses	966	253	
Total Group "B"	2,525	628	

Garden City Police Department

Population: 11,332 County: Ada

Offense Overview	
 Offense total 	1,329
 % change from 2013 	9.4
• # of cleared offenses	825
Percent cleared	62.1

- Group "A" Crime Rate per 100,000 population 11727.9
- Summary based reporting crime rate per 100,000 population is calculated for other state crime comparisons only.

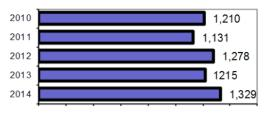
Arrest Overview

 Arrest total 	945
% change from 2013	-6.7
 Adult arrest total 	890
 Juvenile arrest total 	55

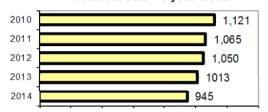
Arrest Rate per 100,000 population 8339.2

	Offe	nses	Arre	ests
Group *A" Offenses	#Reported #Cleared		Adult	Juvenile
Murder	0	0	0	0
Negligent Manslaughter	o	l ol	0	0
Rape	8	5	1	1
Robbery	3	2	0	1
Aggravated Assault	64	47	25	0
Burglary	58	12	8	1
Larceny	353	140	91	15
Motor Vehicle Theft	23	7	5	0
Arson	4	1	1	0
Simple Assault	210	178	84	1
Intimidation	12	8	3	0
Bribery	0	0	0	0
Counterfeiting/Forgery	10	4	1	0
Vandalism	103	35	18	3
Drug/Narcotics	187	166	101	3
Drug Equipment	207	187	124	4
Embezziement	6	3	3	0
Extortion/Blackmail	0	0	0	0
Fraud	52	10	2	0
Gambling	0	0	Q	Q
Kidnapping	1	1	0	0
Pornography	1	0	0	0
Prostitution	0	0	0	0
Sodomy	0	0	0	0
Sexual Assaultw/Object	0	0	0	0
Fondling	7	2	1	0
Incest	0	0	0	0
Statutory Rape	1	1	1	0
Stolen Property	10	7	3	0
Weapon Law Violation	9	9	5	0
Total Group "A"	1,329	825	477	29

Total Offenses - 5 year trend



Total Arrests - 5 year trend

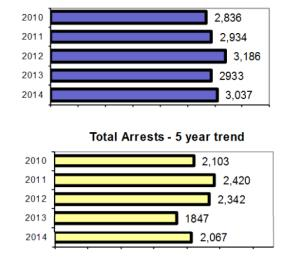


	Arrests		
Group "B" Arrests	Adult	Juvenile	
Bad Checks	0	0	
Curfew/Vagrancy	0	2	
Disorderly Conduct	30	1	
DUI	65	0	
Drunkenness	8	0	
Family Offense-nonviolent	13	0	
Liquor Law Violation	33	7	
Peeping Tom	0	0	
Runaways	0	8	
Trespass	18	0	
All Other Offenses	246	8	
Total Group "B"	413	26	

Meridian Police Department

Population: 85,733 County: Ada

			Offe	nses	Arre	ests
		Group "A" Offenses	# Reported	# Cleared	Adult	Juvenile
		Murder	2	1	0	0
Offense Overview		Negligent Manslaughter	0	0	0	0
 Offense total 	3.037	Rape	14	8	5	0
 % change from 2013 	3.5	Robbery	1	1	1	0
# of cleared offenses	1,535	Aggravated Assault	47	41	17	4
 Percent cleared 	50.5	Burgla <i>r</i> y	189	25	19	15
		Larceny	972	307	222	95
 Group "A" Crime Rate 		Motor Vehicle Theft	31	6	3	2
per 100,000 population	3542.4	Arson	12	4	0	5
		Simple Assault	371	301	129	50
· Summary based reportin	g	Intimidation	62	47	8	7
crime rate per 100,000		Bribery	0	0	0	0
population is calculated		Counterfeiting/Forgery	23	3	2	0
for other state crime		Vandalism	299	60	17	25
comparisons only.	1479.0	Drug/Narcotics	340	308	240	941
-		Drug Equipment	338	316	78	26
		Embezziement	8	3	6	0
		Extortion/Blackmail	0	0	0	0
Arrest Overview		Fraud	220	30	17	3
 Arrest total 	2,067	Gambling	0	0	0	0
 % change from 2013 	11.9	Kidnapping	10	6	0	0
 Adult arrest total 	1,385	Pornography	11	6	0	6
 Juvenile arrest total 	682	Prostitution	0	0	0	0
		Sodomy	2	1	0	0
 Arrest Rate per 		Sexual Assault w/Object	3	2	2	1
100,000 population	2411.0	Fondling	15	4	1	4
		Incest	0	0	0	0
		Statutory Rape	2	2	1	0
		Stolen Property	22	15	6	5
		Weapon Law Violation	43	38	7	14
		Total Group "A"	3,037	1,535	781	356

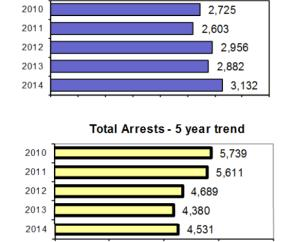


	Arrests	
Group "B" Arrests	Adult	Juvenile
Bad Checks	1	0
Curfew/Vagrancy	0	37
Disorderly Conduct	33	23
DUI	249	3
Drunkenness	4	0
Family Offense-nonviolent	9	0
Liquor Law Violation	42	29
Peeping Tom	0	0
Runaways	0	61
Trespass	7	15
All Other Offenses	259	158
Total Group "B"	604	326

Ada County Sheriff

Population: 128,955 County: Ada

			Offe	nses	Arre	ests
		Group "A" Offenses	# Reported	# Cleared	Adult	Juvenile
		Murder	0	0	0	0
Offense Overview		Negligent Manslaughter	0	0	0	0
 Offense total 	3,132	Rape	36	25	9	6
● % change from 2013	8.7	Robbery	2	0	0	0
# of cleared offenses	1,774	Aggravated Assault	117	97	71	2
 Percent cleared 	56.6	Burglary	191	44	27	12
		Larceny	624	169	67	35
 Group "A" Crime Rate 		Motor Vehicle Theft	35	17	2	5
per 100,000 population	2428.8	Arson	14	8	2	5
		Simple Assault	517	375	140	37
 Summary based reporting 	g	Intimidation	120	78	23	6
crime rate per 100,000		Bribery	0	0	0	0
population is calculated		Counterfeiting/Forgery	17	9	12	0
for other state crime		Vandalism	361	85	28	24
comparisons only.	790.2	Drug/Narcotics	458	391	335	62
		Drug Equipment	426	375	98	24
		Embezziement	8	4	8	0
		Extortion/Blackmail	1	0	0	0
Arrest Overview		Fraud	107	30	22	1
 Arrest total 	4,531	Gambling	0	0 [0	01
 % change from 2013 	3.4	Kidnapping	8	7	1	0
 Adult arrest total 	4,048	Pomography	1	0	1	0
 Juvenile arrest total 	483	Prostitution	0	0	0	0
		Sodomy	27	18	5	12
 Arrest Rate per 		Sexual Assaultw/Object	7	3	3	2
100,000 population	3513.6	Fondling	29	20	2	8
		Incest	1	1	1	0
		Statutory Rape	0	0	0	0
		Stolen Property	8	6	7	0
		Weapon Law Violation	17	12	5	1
		Total Group "A"	3,132	1,774	869	242

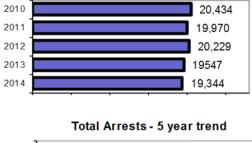


	Arrests		
Group "B" Arrests	Adult	Juvenile	
Bad Checks	1	0	
Curtew/Vagrancy	2	22	
Disorderly Conduct	18	3	
DUI	342	4	
Drunkenness	0	0	
Family Offense-nonviolent	12	0	
Liquor Law Violation	31	38	
Peeping Tom	0	0	
Runaways	0	83	
Trespass	17	3	
All Other Offenses	2,756	88	
Total Group "B"	3,179	241	

Ada County Total

Population: 442,280 County: Ada

				nses	Arre	
		Group "A" Offenses		# Cleared	Adult	Juvenile
		Murder	6	4	4	0
Offense Overview		Negligent Manslaughter	0	0	0	0
 Offense total 	19,344	Rape	138	55	26	8
 % change from 2013 	-1.0	Robbery	63	25	18	_
 # of cleared offenses 	8,605	Aggravated Assault	689	476	294	191
 Percent cleared 	44.5	Burglary	1,133	139	98	
		Larceny	5,621	1,362	943	376
 Group "A" Crime Rate 		Motor Vehicle Theft	287	72	39	11
per 100,000 population	4373.7	Arson	76	20	8	14
		Simple Assault	2,737	2,022	870	
 Summary based reporting 	g	Intimidation	530	254	86	19
crime rate per 100,000		Bribery	1	0	0	0
population is calculated		Counterfeiting/Forgery	180	38	42	0
for other state crime		Vandalism	2,165	388	153	
comparisons only.	1811.7	Drug/Narcotics	1,974	1,641	1,251	223
		Drug Equipment	1,735	1,570	650	93
		Embezziement	48	22	29	0
		Extortion/Blackmail	3	0	0	0
Arrest Overview		Fraud	1,399	184	139	
 Arrest total 	13,901	Gambling	0[0((0	0
 % change from 2013 	2.4	Kidnapping	43	30	6	2
 Adult arrest total 	11,516	Pornography	35	16	8	6
 Juvenile arrest total 	2,385	Prostitution	7	3	3	0
		Sodomy	46	19	6	12
 Arrest Rate per 		Sexual Assaultw/Object	37	16	[11	6
100,000 population	3143.0	Fondling	116	47	15	18
		Incest	4	2	1	1
		Statutory Rape	14	6	7	0
		Stolen Property	69	37	30	6
		Weapon Law Violation	188	157	58	
		Total Group "A"	19,344	8,605	4,795	1,164



2010	17,623
2011	17,227
2012	15,065
2013	13581
2014	13,901

	Arrests	
Group "B" Arrests	Adult	Juvenile
Bad Checks	5	0
Curfew/Vagrancy	2	86
DisorderlyConduct	244	54
DUI	1,540	19
Drunkenness	86	0
Family Offense-nonviolent	47	0
Liquor Law Violation	363	132
Peeping Tom	0	0
Runaways	0	400
Trespass	207	23
All Other Offenses	4,227	507
Total Group "B"	6,721	1,221