Agency 2014 Crime Report

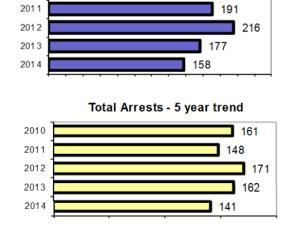
Montpelier Police Department

Population: 2,532 County: Bear Lake

			Offenses		Arrests	
		Group "A" Offenses	# Reported	# Cleared	Adult	Juvenile
		Murder	0	0	0	0
Offense Overview		Negligent Manslaughter	0	0	0	0
 Offense total 	158	Rape	1	1	0	0
 % change from 2013 	-10.7	Robbery	0	0	0	0
 # of cleared offenses 	85	Aggravated Assault	8	7	1	0
 Percent cleared 	53.8	Burglary	6	2	0	1
		Larceny	47	14	12	1
 Group "A" Crime Rate 		Motor Vehicle Theft	1	1	1	0
per 100,000 population	6240.1	Arson	0	0	0	0
		Simple Assault	26	16	7	3
 Summary based reporting 	9	Intimidation	4	1[0	0
crime rate per 100,000		Bribery	0	0	0	0
population is calculated		Counterfeiting/Forgery	0	0	0	0
for other state crime		Vandalism	16	10	8	6
comparisons only.	2488.2	Drug/Narcotics	21	17(16	0
		Drug Equipment	12	11	5	1
		Embezzlement	0	이	0	0
		Extortion/Blackmail	0	0	0	0
Arrest Overview		Fraud	6	1	0	0
Arrest total	141	Gambling	0	0(01	01
 % change from 2013 	-13.0	Kidnapping	0	0	0	0
 Adult arrest total 	120	Pornography	0	이	0	0
 Juvenile arrest total 	21	Prostitution	0	이	0	0
		Sodomy	0	이	0	0
 Arrest Rate per 		Sexual Assault w/Object	0	0	0	01
100,000 population	5568.7	Fondling	10	4[0	2
		Incest	0	0	0	0
		Statutory Rape	0	이	0	0
		Stolen Property	0	이	0	0
		Weapon Law Violation	0	0	0	0
		Total Group "A"	158	85	50	14

Total Offenses - 5 year trend

189



	Arrests			
Group "B" Arrests	Adult	Juvenile		
Bad Checks	2	0		
Curfew/Vagrancy	0	2		
Disorderly Conduct	15	0		
DUI	21	0		
Drunkenness	0	0		
Family Offense-nonviolent	0	0		
Liquor Law Violation	3	1		
Peeping Tom	0	0		
Runaways	0	0		
Trespass	1	1		
All Other Offenses	28	3		
Total Group "B"	70	7		

2010

Agency 2014 Crime Report

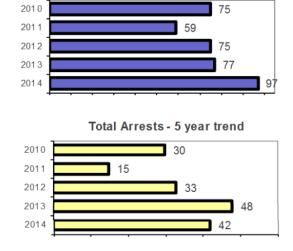
Bear Lake County Sheriff

Population: 3,447 County: Bear Lake

			Offenses		Arrests	
		Group "A" Offenses	# Reported	# Cleared	Adult	Juvenile
		Murder	0	0	0	0
Offense Overview		Negligent Manslaughter	0	0	0	0
 Offense total 	97	Rape	0	0	0	0
 % change from 2013 	26.0	Robbery	0	0	0	[0]
 # of cleared offenses 	26	Aggravated Assault	5	3	[1	0 (
 Percent cleared 	26.8	Burglary	6	1	1	0
		Larceny	32	1	1	0
 Group *A" Crime Rate 		Motor Vehicle Theft	2	0	0	0
per 100,000 population	2814.0	Arson	0	0	0	0
		Simple Assault	21	10	9	0
 Summary based reporting 	g	Intimidation	0	0	0	0
crime rate per 100,000		Bribery	0	0	0	0
population is calculated		Counterfeiting/Forgery	1	0	0	0
for other state crime		Vandalism	9	0	0	0
comparisons only.	1305.5	Drug/Narcotics	6	6	3	0
		Drug Equipment	5	5	3	0
		Embezziement	0	0	0	0
		Extortion/Blackmail	0	0	0	0
Arrest Overview		Fraud	3	0	0	0
 Arrest total 	42	Gambling	0	0{	0	0
 % change from 2013 	-12.5	Kidnapping	0	0	0	0
 Adult arrest total 	39	Pornography	0	0	0	이
 Juvenile arrest total 	3	Prostitution	0	0	0	0
		Sodomy	2	0	0	[0
 Arrest Rate per 		Sexual Assault w/Object	0	0[0	0
100,000 population	1218.5	Fondling	3	0	0	0
		Incest	0	0	0	0
		Statutory Rape	0	0	0	0
		Stolen Property	2	0	0	0
		Weapon Law Violation	0	0	0	0

Total Group "A"

Total Offenses - 5 year trend



	Arrests			
Group *B* Arrests	Adult	Juvenile		
Bad Checks	0	0		
Curfew/Vagrancy	0	0		
DisorderlyConduct	3	0		
DUI	9	0		
Drunkenness	0	0		
Family Offense-nonviolent	0	0		
Liquor Law Violation	3	3		
Peeping Tom	0	0		
Runaways	0	0		
Trespass	2	0		
All Other Offenses	4	0		
Total Group "B"	21	3		

Agency 2014 Crime Report

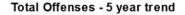
Bear Lake County Total

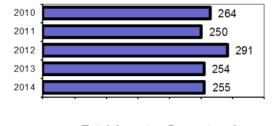
Population: 5,979 County: Bear Lake

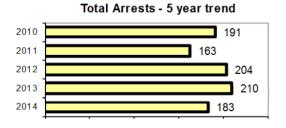
Arrests

Offenses

		Group "A" Offenses	# Reported	# Cleared	Adult	Juvenile
		Murder	0	0	0	0
Offense Overview		Negligent Manslaughter	Ö	ام	ا م	اه
Offense total	255	Rape	1	1	ا م	ō
• % change from 2013	0.4	Robbery	Ö	ol.	ام	ő
• # of cleared offenses	111	Aggravated Assault	13	10	2	0
Percent cleared	43.5	Burglary	12	3	1	1
		Larceny	79	15	13	1
 Group "A" Crime Rate 		Motor Vehicle Theft	3	1	1	o
per 100,000 population	4264.9	Arson	0	o	0	0
		Simple Assault	47	26	16	3
 Summary based reporting 	g	Intimidation	4	1	0	0
crime rate per 100,000		Bribery	0	0	0	0
population is calculated		Counterfeiting/Forgery	1	0	0	0
for other state crime		Vandalism	25	10	8	6
comparisons only.	1806.3	Drug/Narcotics	27	23	19	0
		Drug Equipment	17	16	8	1
		Embezziement	0	0	0	0
		Extortion/Blackmail	0	oľ	0	0
Arrest Overview		Fraud	9	1	0	0
 Arrest total 	183	Gambling	0	0[01	0
 % change from 2013 	-12.9	Kidnapping	0	0[0	0
 Adult arrest total 	159	Pornography	0	O[0	0
 Juvenile arrest total 	24	Prostitution	0	0[0	0
		Sodomy	2	0[0	0
 Arrest Rate per 		Sexual Assault w/Object	0	0[0	0
100,000 population	3060.7	Fondling	13	4[0	2
		Incest	0	0[0	0
		Statutory Rape	0]0	0	0
		Stolen Property	2	0[0	0
		Weapon Law Violation	0	0	0	0
		Total Group "A"	255	111	68	14







	Arrests			
Group "B" Arrests	Adult Juvenil			
Bad Checks	2	0		
Curfew/Vagrancy	0	2		
Disorderly Conduct	18	0		
DUI	30	0		
Drunkenness	0	0		
Family Offense-nonviolent	0	0		
Liquor Law Violation	6	4		
Peeping Tom	0	0		
Runaways	0	0		
Trespass	3	1		
All Other Offenses	32	3		
Total Group "B"	91	10		