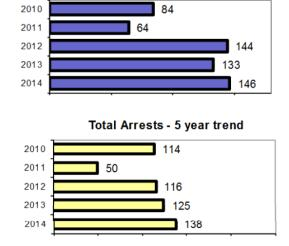
## Agency 2014 Crime Report

# St. Maries Police Department

Population: 2,317 County: Benewah

			Offenses		Arrests	
		Group "A" Offenses	# Reported	# Cleared	Adult	Juvenile
		Murder	0	0	0	0
Offense Overview		Negligent Manslaughter	0	0	0	0
<ul> <li>Offense total</li> </ul>	146	Rape	2	0	0	0
<ul> <li>% change from 2013</li> </ul>	9.8	Robbery	0	0	0	0
<ul><li># of cleared offenses</li></ul>	113	Aggravated Assault	7	7	7	0
<ul> <li>Percent cleared</li> </ul>	77.4	Burglary	4	1[	2	0
		Larceny	20	4	3	0
<ul> <li>Group *A" Crime Rate</li> </ul>		Motor Vehicle Theft	2	2	2	0
per 100,000 population	6301.3	Arson	0	0	0	0
		Simple Assault	21	20	14	1
· Summary based reportin	g	Intimidation	9	7	3	0
crime rate per 100,000		Bribery	0	0	0	0
population is calculated		Counterfeiting/Forgery	3	3	3	0
for other state crime		Vandalism	9	6	4	0
comparisons only.	1510.6	Drug/Narcotics	30	30	31	4 [
		Drug Equipment	29	29	9	0
		Embezzlement	5	2	1	1
		Extortion/Blackmail	0	0	0	0
Arrest Overview		Fraud	2	1	0	0
• Arrest total	138	Gambling	0	0[	0	01
<ul> <li>% change from 2013</li> </ul>	10.4	Kidnapping	1	1	1	0
<ul> <li>Adult arrest total</li> </ul>	124	Pomography	0	0	0	0
<ul> <li>Juvenile arrest total</li> </ul>	14	Prostitution	0	0	0	0
		Sodomy	0	0	0	0
<ul> <li>Arrest Rate per</li> </ul>		Sexual Assault w/Object	0	0[	0	0 [
100,000 population	5956.0	Fondling	1	0	0	0
		Incest	0	0	0	0
		Statutory Rape	0	0	0	0
		Stolen Property	0	0	0	0
		Weapon Law Violation	1	0	0	0
		Total Group "A"	146	113	80	6





	Arrests		
Group *B* Arrests	Adult	Juvenile	
Bad Checks	0	0	
Curfew/Vagrancy	0	0	
Disorderly Conduct	1	0	
DUI	30	0	
Drunkenness	1	0	
Family Offense-nonviolent	0	0	
Liquor Law Violation	11	8	
Peeping Tom	0	0	
Runaways	0	0	
Trespass	0	0	
All Other Offenses	1	0	
Total Group "B"	44	8	

## Agency 2014 Crime Report

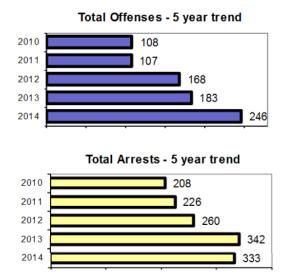
# **Benewah County Sheriff**

Population: 6,732 County: Benewah

Arrests

Offenses

				11909	/ 110	
		Group "A" Offenses	# Reported	# Cleared	Adult	Juvenile
		Murder	2	1	1	0
Offense Overview		Negligent Manslaughter	0	이	0	이
<ul> <li>Offense total</li> </ul>	246	Rape	0	0	0	0
<ul> <li>% change from 2013</li> </ul>	34.4	Robbery	1	0	0	0
<ul> <li># of cleared offenses</li> </ul>	160	Aggravated Assault	13	13	8	0
<ul> <li>Percent cleared</li> </ul>	65.0	Burglary	20	7	4	1
		Larceny	62	15	8	1
<ul> <li>Group *A" Crime Rate</li> </ul>		Motor Vehicle Theft	5	1	0	1
per 100,000 population	3654.2	Arson	1	1	1	0
		Simple Assault	76	60	52	2
<ul> <li>Summary based reporting</li> </ul>	g	Intimidation	0	0	0	0
crime rate per 100,000		Bribery	0	0	0	0
population is calculated		Counterfeiting/Forgery	1	1	1	0
for other state crime		Vandalism	7	6	4	2
comparisons only.	1544.9	Drug/Narcotics	28	27	28	2
		Drug Equipment	28	27	9	2
		Embezziement	0	0	0	0
		Extortion/Blackmail	0	0	0	0
Arrest Overview		Fraud	1	0	0	0
<ul> <li>Arrest total</li> </ul>	333	Gambling	0	0	0	0
<ul> <li>% change from 2013</li> </ul>	-2.6	Kidnapping	0	0	0	0
<ul> <li>Adult arrest total</li> </ul>	295	Pomography	0	0	0	0
<ul> <li>Juvenile arrest total</li> </ul>	38	Prostitution	0	0	0	0
		Sodomy	0	이	0	0
<ul> <li>Arrest Rate per</li> </ul>		Sexual Assault w/Object	0	0	0	0
100,000 population	4946.5	Fondling	0	0	0	0
		Incest	0	0	0	이
		Statutory Rape	0	0	0	0
		Stolen Property	0	이	0	0
		Weapon Law Violation	1	1	1	0
		Total Group "A"	246	160	117	11



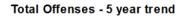
	Arrests		
Group *B" Arrests	Adult Juvenile		
Bad Checks	0	0	
Curfew/Vagrancy	0	0	
Disorderly Conduct	0	0	
DUI	54	0	
Drunkenness	0	0	
Family Offense-nonviolent	3	0	
Liquor Law Violation	16	15	
Peeping Tom	0	0	
Runaways	0	1	
Trespass	10	0	
All Other Offenses	95	11	
Total Group "B"	178	27	

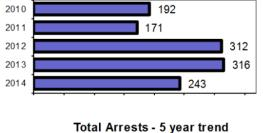
# Agency 2014 Crime Report

# **Benewah County Total**

9,049 Population: County: Benewah

			Offenses		Arrests	
		Group "A" Offenses	#Reported	# Cleared	Adult	Juvenile
		Murder	2	1	1	0
Offense Overview		Negligent Manslaughter	0	0	0	0
<ul> <li>Offense total</li> </ul>	243	Rape	2	0	0	0
<ul> <li>% change from 2013</li> </ul>	-23.1	Robbery	1	0	0	0
<ul><li># of cleared offenses</li></ul>	139	Aggravated Assault	20	20	15	01
<ul> <li>Percent cleared</li> </ul>	57.2	Burglary	24	8	6	1
		Larceny	82	19	11	1
<ul> <li>Group "A" Crime Rate</li> </ul>		Motor Vehicle Theft	7	3	2	1
per 100,000 population	2685.4	Arson	1	1	1	0
		Simple Assault	97	80	66	3
· Summary based reportin	g	Intimidation	9	7	3	0
crime rate per 100,000		Bribery	0	0	0	0
population is calculated		Counterfeiting/Forgery	4	4	4	0
for other state crime		Vandalism	16	12	8	2
comparisons only.	1536.1	Drug/Narcotics	58	57	59	6
		Drug Equipment	57	56	18	2
		Embezziement	5	2	1	1
		Extortion/Blackmail	0	0	0	0
Arrest Overview		Fraud	3	1	0	0
<ul> <li>Arrest total</li> </ul>	361	Gambling	0	0	0	01
<ul> <li>% change from 2013</li> </ul>	-22.7	Kidnapping	1	1	1	0
<ul> <li>Adult arrest total</li> </ul>	320	Pornography	0	0	0	0
<ul> <li>Juvenile arrest total</li> </ul>	41	Prostitution	0	0	0	0
		Sodomy	0	0	0	0
<ul> <li>Arrest Rate per</li> </ul>		Sexual Assault w/Object	0	0[	[ 0	0
100,000 population	3989.4	Fondling	1	0	0	0
		Incest	0	0	0	0
		Statutory Rape	0	0	0	0
		Stolen Property	0	0	0	0
		Weapon Law Violation	2	1	1	0
		Total Group "A"	243	139	98	6





_	
2010	322
2011	276
2012	376
2013	467
2014	361
-	

	Arrests		
Group "B" Arrests	Adult	Juvenile	
Bad Checks	0	0	
Curfew/Vagrancy	0	0	
Disorderly Conduct	1	0	
DUI	84	0	
Drunkenness	1	0	
Family Offense-nonviolent	3	0	
Liquor Law Violation	27	23	
Peeping Tom	0	0	
Runaways	0	1	
Trespass	10	0	
All Other Offenses	96	11	
Total Group "B"	222	35	