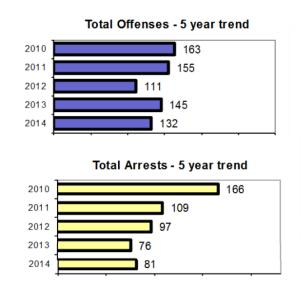
# Agency 2014 Crime Report

## **Orofino Police Department**

Population: 3,096 Clearwater County:

|   |        |                                | Offenses   |           | Arrests |          |
|---|--------|--------------------------------|------------|-----------|---------|----------|
|   |        | Group *A <sup>®</sup> Offenses | # Reported | # Cleared | Adult   | Juvenile |
|   |        | Murder                         | 0          | 0         | 0       | 0        |
| Offense Overvlew                            |        | Negligent Manslaughter         | 0          | 0         | 0       | 0        |
| <ul> <li>Offense total</li> </ul>           | 132    | Rape                           | 0          | 0         | 0       | 0        |
| <ul> <li>% change from 2013</li> </ul>      | -9.0   | Robbery                        | 0          | 0         | 0       | 0        |
| # of cleared offenses                       | 56     | Aggravated Assault             | 5          | 5         | 2       | 0        |
| Percent cleared                             | 42.4   | Burglary                       | 24         | 7         | 5       | 0        |
|   |        | Larceny                        | 46         | 11        | 6       | 1        |
| <ul> <li>Group "A" Crime Rate</li> </ul>    |        | Motor Vehicle Theft            | 4          | 1         | 1       | 0        |
| per 100,000 population                      | 4263.6 | Arson                          | 0          | 0         | 0       | o        |
|   |        | Simple Assault                 | 4          | 4         | 3       | 0        |
| <ul> <li>Summary based reporting</li> </ul> | g      | Intimidation                   | 6          | 4         | 1       | 2        |
| crime rate per 100,000                      |        | Bribery                        | 0          | 0         | 0       | 0        |
| population is calculated                    |        | Counterfeiting/Forgery         | 1          | 1         | 1       | 0        |
| for other state crime                       |        | Vandalism                      | 18         | 4         | 3       | 0        |
| comparisons only.                           | 2551.7 | Drug/Narcotics                 | 9          | 8         | 6       | 1        |
|   |        | Drug Equipment                 | 7          | 7         | 2       | 1        |
|   |        | Embezziement                   | 0          | 0         | 0       | 0        |
|   |        | Extortion/Blackmail            | 0          | 0         | 0       | 0        |
| Arrest Overview                             |        | Fraud                          | 4          | 0         | 0       | 0        |
| <ul> <li>Arrest total</li> </ul>            | 81     | Gambling                       | 0          | 0         | 0       | 01       |
| <ul> <li>% change from 2013</li> </ul>      | 6.6    | Kidnapping                     | 0          | 0         | 0       | 0        |
| <ul> <li>Adult arrest total</li> </ul>      | 69     | Pornography                    | 0          | 0         | 0       | 0        |
| <ul> <li>Juvenile arrest total</li> </ul>   | 12     | Prostitution                   | 0          | 0         | 0       | 0        |
|   |        | Sodomy                         | 0          | 0         | 0       | 0        |
| <ul> <li>Arrest Rate per</li> </ul>         |        | Sexual Assaultw/Object         | 0          | 0         | 0       | 0        |
| 100,000 population                          | 2616.3 | Fondling                       | 0          | 0         | 0       | 0        |
|   |        | Incest                         | 0          | 0         | 0       | 0        |
|   |        | Statutory Rape                 | 0          | 0         | 0       | 0        |
|   |        | Stolen Property                | 4          | 4         | 1       | 0        |
|   |        | Weapon Law Violation           | 0          | 0         | 0       | 0        |
|   |        | Total Group "A"                | 132        | 56        | 31      | 5        |



|                              | Arrests |             |  |  |
|------------------------------|---------|-------------|--|--|
| Crown <sup>#DP</sup> Arrosto |         |             |  |  |
| Group "B" Arrests            | Adult   | Juvenile    |  |  |
| Bad Checks                   | 0       | 0           |  |  |
| Curfew/Vagrancy              | 0       | 0           |  |  |
| Disorderly Conduct           | 8       | 0           |  |  |
| DUI                          | 13      | 0           |  |  |
| Drunkenness                  | 1       |             |  |  |
| Family Offense-nonviolent    | 0       | 0           |  |  |
| Liquor Law Violation         | 3       | 0           |  |  |
| Peeping Tom                  | 0       | 0           |  |  |
| Runaways                     | 0       | 2<br>2<br>3 |  |  |
| Trespass                     | 1       | 2           |  |  |
| All Other Offenses           | 12      | 3           |  |  |
| Total Group "B"              | 38      | 7           |  |  |

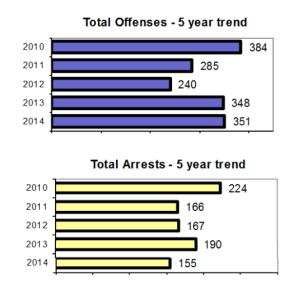
Agency/County Information

# Agency 2014 Crime Report

## **Clearwater County Sheriff**

Population: 6,018 Clearwater County:

|  |        |                                | Offenses   |           | Arrests |          |
|--|--------|--------------------------------|------------|-----------|---------|----------|
|  |        | Group *A <sup>®</sup> Offenses | # Reported | # Cleared | Adult   | Juvenile |
|  |        | Murder                         | 0          | 0         | 0       | 0        |
| Offense Overvlew                           |        | Negligent Manslaughter         | 0          | 0         | 0       | 0        |
| <ul> <li>Offense total</li> </ul>          | 351    | Rape                           | 0          | 0         | 0       | 0        |
| <ul> <li>% change from 2013</li> </ul>     | 0.9    | Robbery                        | 0          | 0         | 0       | 0        |
| # of cleared offenses                      | 146    | Aggravated Assault             | 18         | 12        | 8       | 01       |
| <ul> <li>Percent cleared</li> </ul>        | 41.6   | Burglary                       | 19         | 2         | 0       | 1        |
|  |        | Larceny                        | 90         | 10        | 2       | 0        |
| <ul> <li>Group *A" Crime Rate</li> </ul>   |        | Motor Vehicle Theft            | 5          | 0         | 0       | 0        |
| per 100,000 population                     | 5832.5 | Arson                          | 3          | 1         | 1       | 0        |
|  |        | Simple Assault                 | 48         | 32        | 21      | 2        |
| <ul> <li>Summary based reportin</li> </ul> | g      | Intimidation                   | 32         | 7         | 1       | 0        |
| crime rate per 100,000                     |        | Bribery                        | 0          | 0         | 0       | 0        |
| population is calculated                   |        | Counterfeiting/Forgery         | 0          | 0         | 0       | 0        |
| for other state crime                      |        | Vandalism                      | 33         | 2         | 1       | 1        |
| comparisons only.                          | 2243.3 | Drug/Narcotics                 | 38         | 30        | 23      | 1        |
|  |        | Drug Equipment                 | 42         | 37        | 16      | 1        |
|  |        | Embezziement                   | 0          | 0         | 0       | 0        |
|  |        | Extortion/Blackmail            | 0          | 0         | 0       | 0        |
| Arrest Overview                            |        | Fraud                          | 5          | 1         | 1       | 0        |
| <ul> <li>Arrest total</li> </ul>           | 155    | Gambling                       | 0          | 0         | 0       | 01       |
| <ul> <li>% change from 2013</li> </ul>     | -18.4  | Kidnapping                     | 1          | 1         | 0       | 0        |
| <ul> <li>Adult arrest total</li> </ul>     | 142    | Pornography                    | 0          | 0         | 0       | 0        |
| <ul> <li>Juvenile arrest total</li> </ul>  | 13     | Prostitution                   | 0          | 0         | 0       | 0        |
|  |        | Sodomy                         | 0          | 0         | 0       | 0        |
| <ul> <li>Arrest Rate per</li> </ul>        |        | Sexual Assaultw/Object         | 1          | 1(        | 0       | 1        |
| 100,000 population                         | 2575.6 | Fondling                       | 10         | 4         | 0       | 0        |
|  |        | Incest                         | 0          | 0         | 0       | 0        |
|  |        | Statutory Rape                 | 0          | 0         | 0       | 0        |
|  |        | Stolen Property                | 2          | 2         | 1       | 0        |
|  |        | Weapon Law Violation           | 4          | 4         | 1       | 0        |
|  |        | Total Group "A"                | 351        | 146       | 76      | 7        |



|                           | Arrests |          |  |
|---------------------------|---------|----------|--|
| Group "B" Arrests         | Adult   | Juvenile |  |
| Bad Checks                | 0       | 0        |  |
| Curfew/Vagrancy           | 0       | 0        |  |
| Disorderly Conduct        | 3       | 1        |  |
| DUI                       | 15      | 0        |  |
| Drunkenness               | 4       | 0        |  |
| Family Offense-nonviolent |         | 0        |  |
| Liquor Law Violation      | 3       | 0        |  |
| Peeping Tom               | 0       | 0        |  |
| Runaways                  | 0       | 0        |  |
| Trespass                  | 4       | 2<br>3   |  |
| All Other Offenses        | 35      | 3        |  |
| Total Group "B"           | 66      | 6        |  |

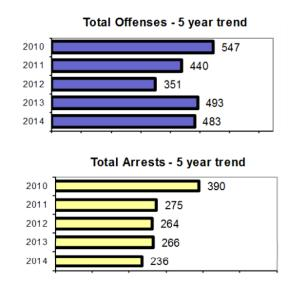
Agency/County Information

# Agency 2014 Crime Report

## **Clearwater County Total**

| Population: | 9,114      |
|-------------|------------|
| County:     | Clearwater |

|  |        |                        | Offenses   |           | Arrests |          |
|--|--------|------------------------|------------|-----------|---------|----------|
|  |        | Group "A" Offenses     | # Reported | # Cleared | Adult   | Juvenile |
|  |        | Murder                 | 0          | 0         | 0       | 0        |
| Offense Overvlew                           |        | Negligent Manslaughter | 0          | 0         | 0       | 0        |
| <ul> <li>Offense total</li> </ul>          | 483    | Rape                   | 0          | 0         | 0       | 0        |
| <ul> <li>% change from 2013</li> </ul>     | -2.0   | Robbery                | 0          | 0         | 0       | 0        |
| # of cleared offenses                      | 202    | Aggravated Assault     | 23         | 17        | 10      | 0        |
| Percent cleared                            | 41.8   | Burglary               | 43         | 9         | 5       | 1        |
|  |        | Larceny                | 136        | 21        | 8       | 1        |
| <ul> <li>Group *A" Crime Rate</li> </ul>   |        | Motor Vehicle Theft    | 9          | 1         | 1       | 0        |
| per 100,000 population                     | 5299.5 | Arson                  | 3          | 1         | 1       | 0        |
|  |        | Simple Assault         | 52         | 36        | 24      | 2        |
| <ul> <li>Summary based reportir</li> </ul> | ıg     | Intimidation           | 38         | 11        | 2       | 2<br>2   |
| crime rate per 100,000                     |        | Bribery                | 0          | 0         | 0       | 0        |
| population is calculated                   |        | Counterfeiting/Forgery | 1          | 1         | 1       | 0        |
| for other state crime                      |        | Vandalism              | 51         | 6         | 4       | 1        |
| comparisons only.                          | 2348.0 | Drug/Narcotics         | 47         | 38        | 29      | 2<br>2   |
|  |        | Drug Equipment         | 49         | 44        | 18      | 2        |
|  |        | Embezzlement           | 0          | 0         | 0       | 0        |
|  |        | Extortion/Blackmail    | 0          | 0         | 0       | 0        |
| Arrest Overview                            |        | Fraud                  | 9          | 1         | 1       | 0        |
| <ul> <li>Arrest total</li> </ul>           | 236    | Gambling               | 0          | 0         | 0       | 0        |
| <ul> <li>% change from 2013</li> </ul>     | -11.3  | Kidnapping             | 1          | 1         | 0       | 0        |
| <ul> <li>Adult arrest total</li> </ul>     | 211    | Pornography            | 0          | 0         | 0       | 0        |
| <ul> <li>Juvenile arrest total</li> </ul>  | 25     | Prostitution           | 0          | 0         | 0       | 0        |
|  |        | Sodomy                 | 0          | 0         | 0       | 0        |
| Arrest Rate per                            |        | Sexual Assaultw/Object | 1          | 1         | 0       | 1        |
| 100,000 population                         | 2589.4 | Fondling               | 10         | 4         | 0       | 0        |
|  |        | Incest                 | 0          | 0         | 0       | 0        |
|  |        | Statutory Rape         | 0          | 0         | 0       | 0        |
|  |        | Stolen Property        | 6          | 6         | 2       | 0        |
|  |        | Weapon Law Violation   | 4          | 4         | 1       | 0        |
|  |        | Total Group "A"        | 483        | 202       | 107     | 12       |



|                           | Arrests        |         |  |  |
|---------------------------|----------------|---------|--|--|
| Group "B" Arrests         | Adult Juvenile |         |  |  |
|                           | Auuit          | Juvenne |  |  |
| Bad Checks                | 0              | 0       |  |  |
| Curfew/Vagrancy           | 0              | 0       |  |  |
| Disorderly Conduct        | 11             | 1       |  |  |
| DUI                       | 28             | 0       |  |  |
| Drunkenness               | 5              | 0       |  |  |
| Family Offense-nonviolent | 2              | 0       |  |  |
| Liquor Law Violation      | 6              | 0       |  |  |
| Peeping Tom               | 0              | 0       |  |  |
| Runaways                  | 0              | 2       |  |  |
| Trespass                  | 5              | 4       |  |  |
| All Other Offenses        | 47             | 6       |  |  |
| Total Group "B"           | 104            | 13      |  |  |

Agency/County Information