Crimes Against Persons

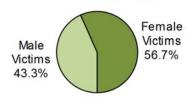


Statewide Profile

Data counts represent the number of victims within a reported incident.

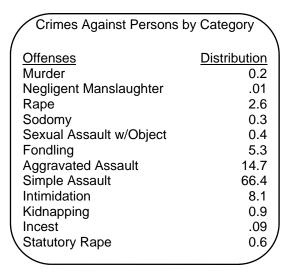
Crimes Against Po	ersons
Offenses Reported	17,008
Change from 2013	0.8%
Rate per 100,000*	1006.4
Total Arrests	6,618

Crimes Against Persons in 2014 Gender Comparison

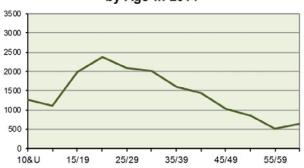


21.5% of victims of crimes against persons were under 18 years of age.

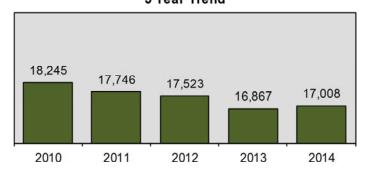
Most frequent month of crime occurrence was July; least frequent was November.



Victims of Crimes Against Persons by Age in 2014



Total Crimes Against Persons 5 Year Trend



^{*} Adjusted population base: 1,689,916.

2014 Crimes Against Persons

Victims by Age and Gender

A ===	Murder	Neg. Man- Slaughter	Rape	Sodomy	Sex. Assit. w /Object	Fondle	Kidnan	Agg. Assault	Simple	Intimi-	beest	Stat. Rape	Total
Age 10 & Under	Murdei	Slaugfilei	Rape	Southing	w /Object	ronule	Kidilap	ASSBUIL	ASSAUIL	uation	Incest	reape	TOTAL
Female	2	0	15	10	11	257	12	46	268	19	8	2	650
Male	0	0	2	12	8	127	7	68	362	22	0	ó	608
11/12	-	U		12	0	121	-	00	302			_ v	000
Female	0	0	7	0	1	64	5	10	96	9	1	1	194
Male	0	0	ó	1	Ö	17	1	21	136	7			184
13/14	0	U	U		U	1.5	-	21	130		- 1	-	104
Female	0	0	44	6	7	132	9	11	189	11	1	30	440
Male	1	0	0	2	í	25	1	31	219	17	l i		300
15	-	U	U			25	-	31	219	11			300
Female	0	0	43	2	2	82	2	10	118	9	0	19	287
Male	0	0	1	1	0	14	Ó	25	121	12	1		176
16		U	- 1	- 1		14	-	25	121	12	- 1	<u>'</u>	176
Female			20	2	_	50		40	440	40		07	260
Male	0	0	32	3	5	52 5	2	16 25	112	10	1	27	150
Male 17	U	U	1	U	1	3	2	25	99	12	1	4	150
			0.4	•		AF		4.0	404	40			040
Female	1 1	0	24	0	3	35	3	16	101	19	0	14	216
Male	0	0	2	0	0	11	1	17	101	8	0	3	143
18/19												_	
Female	0	0	47	2	4	11	11	58	296	49	0	0	478
Male	0	0	1	2	0	8	1	65	191	17	1	0	286
20/24							_						
Female	2	1	81	1	5	19	17	197	972	114	0	0	1,409
Male	2	0	0	5	0	2	1	198	719	35	0	0	962
25/29													
Female	0	1	39	0	4	10	21	196	842	126	0	0	1,239
Male	4	0	11	1	1	2	7	178	605	43	0	0	842
30/34													
Female	[1]	0	35	1	2	7	15	159	834	138	0	0	1,192
Male	0	0	2	2	0	1	1	151	605	52	0	0	814
35/39													
Female	2	0	27	3	2	2	10	145	661	101	0	0	953
Male	2	0	0	0	0	0	4	139	451	44	0	0	640
40/44													
Female	0	0	15	2	2	3	6	101	548	102	0	0	779
Male	4	11	0	1	1	1		108	473	63	0		656
45/49													
Female	0	0	14	0	1	3	5	72	391	69	0	0	555
Male	4	0	0	1	0	2		85	335	30	0		460
50/54													
Female	0	0	7	0	1	1	1	54	283	56	0	0	403
Male	l ol	Ō	o	Ö	Ö	Ó	2	104	297	28	Ŏ		431
55/59							_	15.				_	
Female	1	0	3	0	2	2	4	27	180	35	0	0	254
Male	l il	Ŏ	Ŏ	Ŏ	ō	ō	Ìò	47	173	23		Ö	244
60/Over	<u> </u>	•	_					71	,,,				
Female	0	0	8	1	2	8	1	31	211	47	0	0	309
Male	1 1	1	0	Ö	Ō	Ö		54	222	45			323
Unk Age			3							75			020
Female	0	0	0	0	3	11	0	17	39	8	0	0	78
Male	2	0	0	1	0	'¦		17	57	14	0		93
Total		U	J	,	U	1	<u> </u>	17	3/	14		V	93
Female	9	2	441	31	57	699	124	1,166	6,141	922	11	93	9,696
Male	21	2		29	12			1,100		922 472			7,312

Victim Injury by Type

Up to five different types of injuries can be entered for each victim.

			Severe	Other			
Offense	Broken Bones	Internal	Lacerations	Major	Loss of Teeth	Unconscious	Minor
Rape	0	23	0	3	1	4	89
Sodomy	0	0	0	0	0	0	6
Sexual Assault w/Object	0	3	0	0	0	0	9
Fondling	0	8	1	0	0	0	60
Aggravated Assault	129	195	204	209	30	98	715
Kidnapping/Abduction	1	4	4	5	1	3	33
Total	130	233	209	217	32	105	912

Type of Weapon Used in Commission of Crime

Up to three different types of injuries can be entered for each offense.

	Hand	Rifle/	Other	Firearm		Blunt			Fire/			
Offense	Gun	Shotgun	Firearm	(unk type)	Knife	Object	Vehicle	Personal	Explosive	Drug	Asphyx.	Other
Murder	8	2	0	3	6	1	0	6	0	0	1	0
Neg. Manslaughter	0	0	0	1	0	0	1	1	0	1	0	0
Rape	3	0	0	1	7	0	0	404	0	4	0	4
Sodomy	1	0	0	0	0	0	0	51	0	0	0	0
Sexual Assault w/Obj	0	0	0	0	0	1	0	55	0	0	0	6
Fondling	0	0	0	0	0	1	0	721	0	1	0	15
Aggravated Assault	171	53	15	52	385	218	130	836	6	6	186	176
Kidnapping/Abduction	8	0	0	1	4	4	2	88	0	0	0	12
Total	191	55	15	58	402	225	133	2,162	6	12	187	213

Idaho Victims by Race/Ethnicity

			American					
			Indian/				Non	
Offense	White	Black	Alaskan Native	Asian	Unk	Hispanic	Hispanic	Unk
Murder	23	1	0	0	6	6	17	7
Negligent Manslaughter	3	0	0	0	1	1	2	1
Rape	394	3	7	1	46	47	359	45
Sadomy	51	0	1	1	7	3	50	7
Sexual Assault w/Object	52	0	1	1	15	4	49	16
Fondling	764	6	5	4	136	100	649	166
Aggravated Assault	2,070	57	29	14	329	326	1,861	312
Simple Assault	9,606	177	157	47	1,320	1,030	8,809	1,468
Intimidation	1,158	14	14	5	203	108	1,053	233
Kidnapping/Abduction	140	3	2	0	15	16	124	20
Incest	15	0	0	0	1	1	14	1
Statutory Rape	90	1	1	0	11	6	84	13
Total	14,366	262	217	73	2,090	1,648	13,071	2,289

Relationship of Victim to Offender (s) by Offense

Relationship of victim to Offender						1401	(3) by Offerise					
Relationship	Murder	Neg. Man- Slaughter	Rape	Sodomy	Sex. Asslt. w /Object	Fondle	Kidnap	Agg. Asslt.	Simple Asslt.	Intimi- dation	Incest	Stat. Rape
Aquaintance	3	2	157	16	24	174	18	529	2,147	322	1	34
Babysittee (the baby)	0	0	0	0	0	4	0	1	12	0	0	0
Boy/Girlfriend	3	1	75	3	7	35	46	467	2,083	192	0	31
Child of Boy/Girlfriend	0	0	2	0	2	21	4	12	60	1	0	0
Child	2	2	6	5	5	121	12	108	788	43	5	2
Common-Law Spouse	1	0	1	0	0	0	0	41	208	8	0	0
Employee	0	0	1	0	1	9	0	3	50	1	0	0
Employer	0	0	1	0	0	1	0	2	15	4	0	0
Friend	0	0	55	11	7	60	4	119	444	43	0	24
Grandchild	0	0	2	0	0	29	2	4	31	0	0	0
Grandparent	0	0	0	0	0	0	1	6	41	2	0	0
Homosexual Relation	0	0	0	0	0	1	1	17	61	5	0	0
Inlaw	0	0	1	0	0	4	0	9	82	20	0	0
Neighbor	0	0	8	5	0	22	1	68	192	65	0	1
Other Family Member	0	0	5	5	2	110	4	31	222	10	1	2
Otherwise Known	21	0	29	9	10	88	7	325	1,169	213	0	12
Parent	2	0	0	0	1	0	3	74	599	36	0	0
Unknow n	14	1	38	2	3	63	19	317	841	115	0	5
Sibling (Brother or Sister)	1	0	5	3	3	61	2	68	397	32	7	0
Stephchild	2	0	5	0	0	38	1	16	118	0	0	0
Spouse	3	0	19	1	2	0	21	253	1,629	101	0	0
Stepparent	0	0	0	0	0	6	0	10	65	4	0	1
Stepsibling	0	0	4	1	0	38	0	2	19	2	1	1
Stranger	7	0	35	6	1	31	31	544	1,090	152	1	0
Victim is Offender	0	0	5	٥	2	13	4	139	1.503	34	2	1
Ex-Spouse	1	0	6	0	1	0	18	30	212	76	0	0

Relational Category

Intimate Partner Violence down

2013 2014 0.07%
5,669 5,665

Data counts indicate those relationships in which two individuals now have or have had an intimate relationship with one another.

Intimate Partner Violence							
Victim Type	Reported	Distribution					
Spouse	2030	35.8					
Boy/Girlfriend	2947	52.0					
Common-law Spouse	259	4.6					
Ex-Spouse	344	6.1					
Homosexual Relation	85	1.5					

 Violence Against Children
 down

 2013
 2014

 1,532
 1,481

Data counts indicate those relationships in which the offender is identified as having a parental, guardian, or caretaker role with the victim.

Violence Aga	ainst Children	
Victim Type	Reported	<u>Distribution</u>
Child	1114	75.2
Stepchild	180	12.1
Child of Boy/Girlfriend	102	6.8
Grandchild	68	4.5
Babysittee	17	1.4 <i>)</i>

Family Violence

2013 2014
1,943 2,009 3.4%

Data counts indicate those relationships in which the victim and the offender are related by blood or marriage. Excluded are those relationships listed in another category.

, F	amily Violence)
Victim Type Parent Sibling Other Family In-Law Stepparent Stepsibling Grandparent	Reported 717 580 392 116 86 68 50	Distribution 35.6 28.9 19.5 5.8 4.3 3.4 2.5

Other Relational Violence down 2013 2014 4,975 4,745

Data counts indicate those relationships that are not classified under the other categories listed above.

Other Rela	itional violend	e
Victim Type Acquaintance Friend	Reported 3523 771	Distribution 74.2 16.2
Neighbor	363	7.7
Employee/Employer	88	1.9

Murder

Definition - The willful killing of one human being by another -

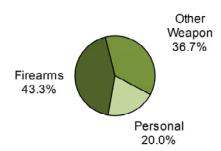
30
11.1%
1.8
16,

The classification of this offense is based solely on police investigation as opposed to the determination of a court, medical examiner, coroner, jury, or other judicial body. Deaths caused by negligence, suicide, accident, or justifiable homicide are not included in the offense of murder. Attempts and assaults to murder are classified as aggravated assaults and not as murder.

Relationship of Victim to C	Offender(s)
Intimate Partner	26.6%
Family Relationship	23.3%
(excluding relationships identified in another of	category)
Stranger	23.3%
Acquaintance	10.0%

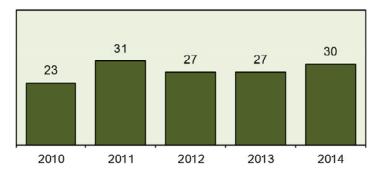
66.6% of murder incidents occurred at a residence.

Murder Incidents by Type of Weapons Used in 2014



Arrestee Information				
	Adult		Juv	enile
<u>Race</u>		Female	Male	Female
White	11	1	1	0
Black	2	0	0	0
Indian	0	0	0	0
Asian	0	0	0	0
Unknown	1	0	0	0
Ethnicity				
Non Hispanic	13	1	1	0
Hispanic	0	0	0	0
Unknown	1	0	0	0/
\				'

Murder 5 Year Trend



^{*} Adjusted population base: 1,689,916.

Non-Consensual Sex Offenses

Definition

Any sexual act directed against another person, forcible and/or against that person's will; or not forcible or against the person's will where the victim is incapable of giving consent -

Non-Consensual Offenses

Offenses Reported	1,495
Change from 2013	1.4%
Rate per 100,000*	88.5
Total Arrests	317

32.8% of non-consensual sex offense arrestees were juveniles.

Relationship of Victim to Offender(s)

Family Relationship	32.1%
(excluding relationships identified in another category)	
Acquaintance	24.8%
Intimate Partner	10.1%
Otherwise Known	9.1%
Friend	8.9%
Stranger	4.9%

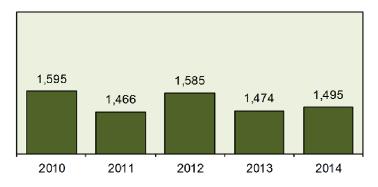
Non-Consensual Sex Offenses Category

30.0% of victims of non-consensual sex offenses were 10 years of age or younger.

Arrestee Information

				,
	Α	Adult		/enile
Race	Male	Female	Male	Female
White	180	8	88	5
Black	5	1	1	0
Indian	3	0	0	0
Asian	1	0	0	0
Unknown	15	0	9	1
Ethnicity				
Non Hispanic	150	8	71	5
Hispanic	31	0	11	0
Unknown	23	1	16	1/

Total Non-Consensual Sex Offenses 5 Year Trend



* Adjusted population base: 1,689,916.

2014 Sex Offenses


Rape

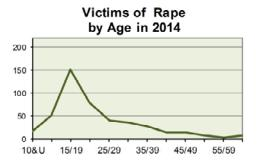
Definition

- The carnal knowledge of a person, forcible and/or against that person's will; or not forcible or against the person's will where the victim is incapable of giving consent -

451
-3.8%
26.7
81)

Attempts to rape are included in this category. Statutory rape (without force) is not included, having a classification of its own.





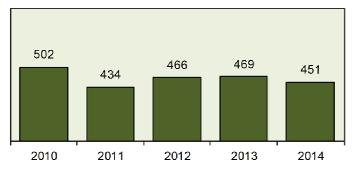
37.9% of rape victims were under 18 years of age.

Relationship of Victim to Offender	(s)
Acquaintance	34.8%
Intimate Partner	22.4%
Friend	12.2%
Otherwise Known	6.4%
Family Relationship	6.4%
(excluding relationships identified in another category))

14.8% of rape arrestees were juveniles.

72.9% of rapes occurred at a residence.

Rape 5 Year Trend



2014 Idaho Group "A" Crime

Sodomy

Definition - The oral or anal sexual intercourse with another person, forcible and/or against that person's will; or not forcible or against the person's will where the victim is incapable of giving consent -

<u>Sodomy</u>)
Offenses Reported	60
Change from 2013	-31.0%
Rate per 100,000*	3.5
Total Arrests	21)
(

66.6% of sodomy offense arrestees were juveniles.

Relationship of Victim to Of	fender(s)
Acquaintance	26.6%
Family Relationship	23.3%
Friend	18.3%
Stranger	10.0%
Intimate Partner	6.6%

Arrestee Information				
	А	Adult		venile
Race White Black Indian Asian Unknown	Male 6 0 0 1	Female 0 0 0 0 0 0 0	Male 13 0 0 1	Female 0 0 0 0 0 0 0 0 0
Ethnicity Non Hispanic Hispanic Unknown	6 0 1	0 0 0	12 0 2	0 0

36.7% of sodomy victims were under 10 years old.

Sexual Assault with an Object

Definition - To use an object or instrument (anything other than the offender's genitalia) to unlawfully penetrate the genital or anal opening of the body of another person, forcible and/or against that person's will; or not forcible or against the person's will where the victim is incapable of giving consent -

Sexual Assault v	v/Object
Offenses Reported	69
Change from 2013	-20.7%
Rate per 100,000*	4.1
Total Arrests	23

34.8% of sexual assault with an object arrestees were juveniles.

Relationship of Victir	n to Offender(s)
Acquaintance	34.8%
Family Relationship	18.8%
Intimate Partner	14.5%
Friend	10.1%

Ar	restee l	Informatio	on	
	А	dult	Ju	venile
Race	Male	Female	Male	Female
White	10	2	7	0
Black	0	0	0	0
Indian	0	0	0	0
Asian	0	0	0	0
Unknown	2	0	1	0
Ethnicity Non Hispanic Hispanic Unknown	8 2 2	2 0 0	7 0 1	0 0 0
				' /

60.8% of sexual assault with an object victims were under 18 years old.

^{*} Adjusted population base: 1,689,916.

Fondling

Definition - The touching of the private body parts of another person for the purpose of sexual gratification, forcible and/or against that person's will; or not forcible or against the person's will where the victim is incapable of giving consent -

1	<u>Fondling</u>	
l	Offenses Reported	915
l	Change from 2013 Rate per 100,000*	10.3%
l	Rate per 100,000*	54.1
l	Total Arrests	192

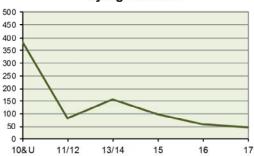
This offense is an element of rape, sodomy, and sexual assault with an object; therefore, only reported when it is the sole sex offense committed against a victim.

Relationship of Victim to Offender(s)		
Family Relationship	46.3%	
Acquaintance	19.0%	
Otherwise Known	9.6%	
Friend	6.6%	
Boy/girlfriend	3.8%	
<u> </u>		

42.4% of fondling victims were 10 years of age or younger.

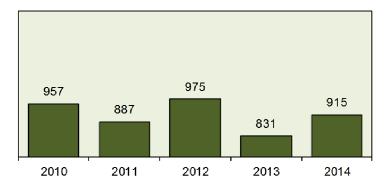
36.5% of fondling arrestees were juveniles.

Juvenile Victims of	Fondling
by Age in 20	14



Arrestee Information				
(А	dult	Ju	/enile
Race White Black Indian Asian Unknown	Male 101 2 2 1 9	Female 6 1 0 0 0 0	Male 58 0 0 0 6	Female 5 0 0 0 1
Ethnicity Non Hispanic Hispanic Unknown	81 19 15	6 0 1	48 10 6	5 0 1

Fondling 5 Year Trend



Aggravated Assault

Definition

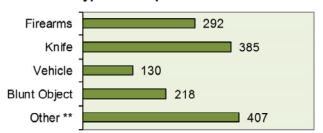
- An unlawful attack by one person upon another wherein the offender uses a weapon or displays it in a threatening manner, or the victim suffers obvious severe or aggravated bodily injury involving apparent broken bones, loss of teeth, possible internal injury, severe laceration, or loss of consciousness -

Aggravated Assault

Offenses Reported	2,499
Change from 2013	-0.9%
Rate per 100,000*	147.9
Total Arrests	1,189

53.6% of aggravated assault incidents occurred at a residence.

Aggravated Assault Incidents by Type of Weapons Used in 2014



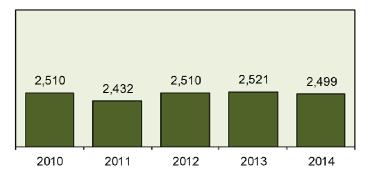
Arrestee Information					
(Α	dult	Ju	venile `	
Race	Male	Female	Male	Female	
White	821	162	55	14	
Black	33	1	3	2	
Indian	13	3	3	1	
Asian	6	2	0	0	
Unknown	55	8	1	2	
<u>Ethnicity</u>					
Non Hispanic	695	144	57	14	
Hispanic	156	21	4	3	
Unknown	77	11	1	2/	

It is not necessary that a victim sustain an injury from an aggravated assault when the weapon used has the potential to cause serious personal injury. Attempted murders are included in this category.

Relationship of Victim to Offender(s)	
Intimate Partner Stranger	32.3% 21.7%
Acquaintance	21.2%
Family Relationship (excluding relationships identified in another category)	13.2%
Otherwise Known	13.0%

6.8% of aggravated assault arrestees were juveniles.

Aggravated Assault 5 Year Trend



^{*} Adjusted population base: 1,689,916. **Other excludes personal (hand, fist, feet, etc.) weapon.

Simple Assault

Definition

- An unlawful physical attack by one person upon another where neither the offender displays a weapon, nor the victim suffers obvious severe or aggravated bodily injury involving apparent broken bones, loss of teeth, possible internal injury, severe laceration, or loss of consciousness -

Simple Assault Offenses Reported 11,307 Change from 2013 -0.3% Rate per 100,000* 669.1

Total Arrests

55.9% of simple assaults occurred at a residence.

Simple Assault Victims by Age in 2014 2500 1500 1000 500 10&U 15/19 25/29 35/39 45/49 55/59

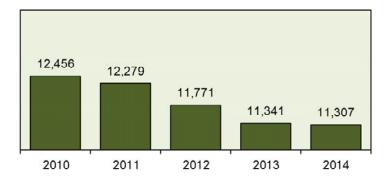
	Relationship of Victim to Offender	r(s)
Intir	mate Partner	37.1%
Fan	nily Relationship	20.7%
	uding relationships identified in another category)	
	quaintance	18.9%
Vict	tim/Offender	13.3%
Oth	erwise Known	10.3%

4,725

16.3% of simple assault arrestees were juveniles.

Arrestee Information				
	Ad	dult	Ju	enile
Race White Black Indian Asian Unknown	Male 2483 95 57 9 149	Female 1014 16 32 12 80	Male 436 15 9 3 42	Female 227 15 6 2 14
Ethnicity Non Hispanic Hispanic Unknown	2283 327 183	970 91 93	387 64 54	213 33 18

Simple Assault 5 Year Trend



^{*} Adjusted population base: 1,689,916.

Intimidation

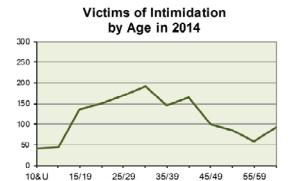
Definition

- To unlawfully place another person in reasonable fear of bodily harm through the use of threatening words and/or other conduct, but without displaying a weapon or subjecting the victim to actual physical attack -

<u>nidation</u>	
orted	1,394
2013	14.2%
000*	82.5
	286
	orted 2013 200*

Intimidation can be made in person, by telephone, or in writing. Stalking incidents and bomb threats are included in this category.

Ar	restee I	nformatio	n	
	А	dult	Ju	venile
Race	Male	Female	Male	Female
White	186	32	28	8
Black	5	0	1	0
Indian	1	0	0	0
Asian	0	0	0	0
Unknown	21	1	2	0
Ethnicity				
Non Hispanic	173	32	24	7
Hispanic	15	0	4	0
Unknown	25	1	3	1/

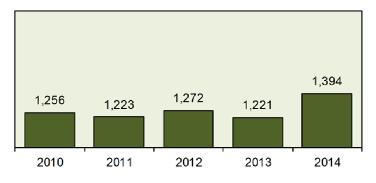


Relationship of Victim to Offender(s)	
Intimate Partner	27.4%
Acquaintance	23.1%
Otherwise Known	15.3%
Stranger	10.9%
Family Relationship	9.3%
(excluding relationships identified in another category))
`	

14.0% of intimidation arrestees were juveniles.

55.8% of intimidation incidents occurred at a residence.

Intimidation 5 Year Trend



* Adjusted population base: 1,689,916.

Kidnapping/Abduction

Definition

- The unlawful seizure, transportation, and/or detention of a person against his/her will, or a minor without the consent of his/her custodial parent(s) or legal guardian -

Kidnapping/Abduction

Reported Offenses	160
Change from 2013	-1.2%
Rate per 100,000*	9.5
Total Arrests	47)

28.1% of kidnapping/ abduction victims were under 18 years old. Although the object of a kidnap may be to obtain money or property, kidnapping is a crime against persons. This offense includes not only kidnapping and abduction, but hostage taking as well. This category is intended to capture information on only the persons actually kidnapped or abducted, not those persons or organizations paying ransoms. Therefore, for each offense of kidnapping, the victims are only the persons taken or detained against their will.

Adult Juvenile Female Male Female Race Male White 31 5 Black 2 0 0 0 0 Indian 0 0 0 Asian 0 0 0 0 Unknown 1 0 1 0 **Ethnicity**

28

5

1

6

0

1

3

2

1

0

0

0

Arrestee Information

Kidnapping/Abduction Victims by Age in 2014



Relationship of Victim to Off	ender(s)
Intimate Partner	53.8%
Stranger	19.4%
Acquaintance	11.3%
Child/Stepchild/Grandchild	11.3%
Otherwise Known	4.4%

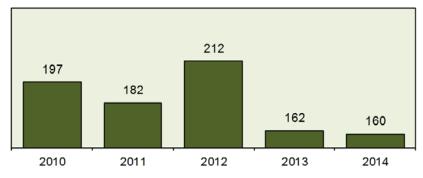
Kidnapping/Abduction 5 Year Trend

62.5% of incidents of kidnapping/abduction were from a residence.

Non Hispanic

Hispanic

Unknown



^{*} Adjusted population base: 1,689,916.

Consensual Sex Offenses

Offenses Reported 16 Change from 2013 23.1% Rate per 100,000* 0.9 Total Arrests 4

Definition - Non-forcible sexual intercourse with persons who are related to each other within the degrees wherein marriage is prohibited by law -

Incest

Relationship of Victim to C	Offender(s)
Sibling Child	50.0%
Child	31.3%
Other Family Member	6.3%

Arrestee Information					
(Α	Adult		Juvenile	
Race	Male	Female	Male	Female	
White	1	1	2	0	
Black	0	0	0	0	
Indian	0	0	0	0	
Asian	0	0	0	0	
Unknown	0	0	0	0	
<u>Ethnicity</u>					
Non Hispanic	1	1	2	0	
Hispanic	0	0	0	0	
Unknown	0	0	0	0 /	
	١		١	' ノ	

Offenses Reported 103 Change from 2013 -2.8% Rate per 100,000* 6.1 Total Arrests 32

Statutory age of consent in Idaho is 18 years of age.

Statutory Rape

Definition - Non-forcible sexual intercourse with a person who is under the statutory age of consent -

Arrestee Information				
	Adult		Juvenile	
Race	Male	Female	Male	Female
White	27	3	1	0
Black	0	0	0	0
Indian	0	0	0	0
Asian	0	0	0	0
Unknown	1	0	0	0
<u>Ethnicity</u>				
Non Hispanic	23	3	1	0
Hispanic	2	0	0	0
Unknown	3	0	0	0 /

^{*} Adjusted population base: 1,689,916.