Crimes Against Society

~~~~~



### Statewide Profile

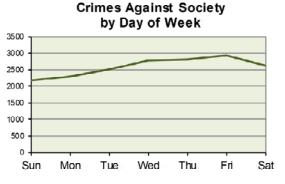
Data counts represent each offense within a reported crime incident.

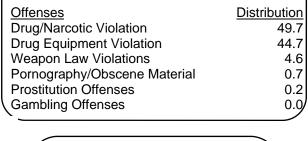
### Crimes Against Society

| Offenses Reported | 18,098  |
|-------------------|---------|
| Change from 2013  | 2.2%    |
| Rate per 100,000* | 1,071.0 |
| Total Arrests     | 10,463  |
|                   | · /     |

"Crimes Against Society" represent society's prohibition against engaging in certain types of activity. For reporting purposes under the UCR/NIBRS rules and guidelines, all victims of crimes against society are classified as "society" victims. Individual data on persons directly and/or indirectly affected by a crime against society, such as pornography, is not collected.

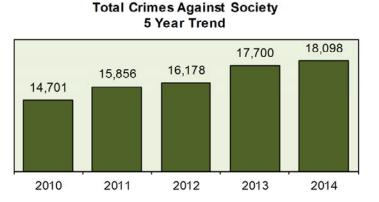
| Society Crime Locations |          |
|-------------------------|----------|
| "Top Five"              |          |
| Highway/Road            | Offens   |
| Residence               | Drug/N   |
| Parking Lot/Garage      | Drug E   |
| School                  | Weapo    |
| Hotel/Motel             | Pornog   |
|                         | Prostit  |
|                         | <u> </u> |





Crimes Against Society Category

| / | Type of Criminal Ac                      | tivity               |
|---|------------------------------------------|----------------------|
|   | <u>Activity</u><br>Possessing/Concealing | Distribution<br>77.6 |
|   | Using/Consuming                          | 15.4                 |
|   | Distributing/Selling                     | 4.1                  |
|   | Transporting/Importing                   | 1.6                  |
|   | Buying/Receiving                         | 0.6                  |
|   | Cultivation/Manufacturing                | 0.4                  |
|   | Operating/Promoting                      | 0.4                  |
|   | Exploiting Children                      | 0.2/                 |
| 1 |                                          |                      |



Most frequent month of crime occurrence was March; least frequent was September.

77.0% of society crime incidents indicated suspect(s) used alcohol and/or drugs during commission of crime.

\* Adjusted population base: 1,689,916.

Crimes Against Society

### 2014 Crimes Against Society

### **Drug/Narcotic Violations**

Definition - The unlawful cultivation, manufacture, distribution, sale, purchase, use, possession, transportation, or importation of any controlled drug or narcotic substance -

| Drug/Narcotic Viol                                         | ations |
|------------------------------------------------------------|--------|
| Offenses Reported<br>Change from 2013<br>Rate per 100,000* | 8,996  |
| Change from 2013                                           | 3.0%   |
| Rate per 100,000*                                          | 532.3  |
| Total Arrests                                              | 7,412  |

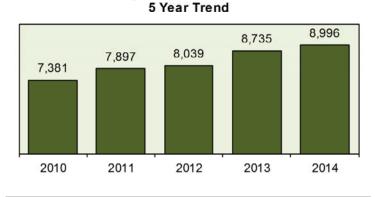
75.2% of drug/narcotic violation incidents indicated suspect(s) used alcohol and/or drugs during commission of crime.

| Type of Criminal Ac       | ctivity             |
|---------------------------|---------------------|
| <u>Activity</u>           | <b>Distribution</b> |
| Possessing/Concealing     | 73.7                |
| Using/Consuming           | 15.5                |
| Distributing/Selling      | 7.1                 |
| Transporting/Importing    | 1.7                 |
| Buying/Receiving          | 1.0                 |
| Cultivating/Manufacturing | 0.6                 |
| Operating/Promoting       | 0.3                 |
| Exploiting Children       | 0.02/               |
|                           |                     |

#### **Drug/Narcotic Arrests** by Age in 2014



| Arrestee Information                                        |                                        |                                        |                                   |                                    |
|-------------------------------------------------------------|----------------------------------------|----------------------------------------|-----------------------------------|------------------------------------|
|                                                             | Adult                                  |                                        | Juvenile                          |                                    |
| <u>Race</u><br>White<br>Black<br>Indian<br>Asian<br>Unknown | Male<br>4073<br>121<br>49<br>29<br>494 | Female<br>1539<br>22<br>28<br>3<br>155 | Male<br>545<br>12<br>9<br>1<br>67 | Female<br>221<br>4<br>9<br>2<br>15 |
| <u>Ethnicity</u><br>Non Hispanic<br>Hispanic<br>Unknown     | 3621<br>587<br>558                     | 1453<br>97<br>197                      | 437<br>117<br>80                  | 198<br>30<br>23                    |



**Drug/Narcotics Violations** 

11.9% of drug/narcotic arrestees were juveniles.

34.7% of adult drug/narcotic arrests were between the ages of 18-24 years of age.

\* Adjusted population base: 1,689,916.

Crimes Against Society

# 2014 Drug/Narcotic Violations

### Usage of Drugs and/or Alcohol

21.5% of the total Group "A" incidents reported in 2014 indicated drug and/or alcohol usage during the commission of a crime.

1.0% increase from last year's suspected drug and/or alcohol usage during the commission of Group "A" incidents.

### Drug/Alcohol Usage in 2014



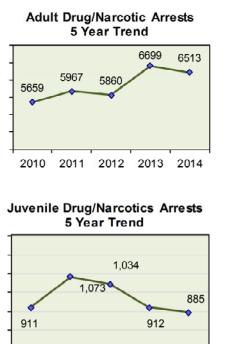
Alcohol & Drugs 4.6%

Reported Group "A" Incidents in which the Offender (s) was Suspected of Using Drugs and/or Alcohol in the Commission of the Crime

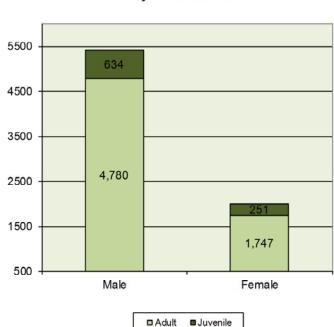
|                         | Suspected of  | Suspected of | Suspected of Using | Total Incidents of | Suspected    |
|-------------------------|---------------|--------------|--------------------|--------------------|--------------|
| Group "A" Offenses      | Using Alcohol | •            |                    | Suspected Usage    | Usage %      |
| Murder                  | 1             | 2            | 0                  | 3                  | 10.0%        |
| Rape                    | 52            | 18           | 4                  | 74                 | 16_4%        |
| Robbery                 | 16            | 10           | 1                  | 27                 | 13.5%        |
| Aggravated Assault      | 428           | 104          | 29                 | 561                | 22.4%        |
| Burglary/B & E          | 94            | 104          | 5                  | 203                | 3.3%         |
| Larceny/Theft Offenses  | 233           | 229          | 16                 | 478                | 2.9%         |
| Motor Vehicle Theft     | 31            | 27           | 3                  | 61                 | 3.8%         |
| Arson                   | 3             | 4            | 1                  | 8                  | 3.6%         |
| Simple Assault          | 1,572         | 207          | 47                 | 1,826              | 16.1%        |
| Intimidation            | 50            | 19           | 4                  | 73                 | 5.2%         |
| Bribery                 | 0             | 0            | 0                  | 0                  | 0.0%         |
| Counterfeiting/Forgery  | 2             | 11           | 0                  | 13                 | 2.3%         |
| Destruction of Property | 271           | 58           | 11                 | 340                | <b>3.9</b> % |
| Drug/Narcotic           | 410           | 6,026        | 336                | 6,772              | 75.3%        |
| Drug Equipment          | 382           | 5,326        | 297                | 6,005              | 74.7%        |
| Embezzlement            | 0             | 2            | 0                  | 2                  | 1.4%         |
| Extortion/Blackmail     | 0             | 0            | 0                  | 0                  | 0.0%         |
| Fraud Offenses          | 15            | 18           | 1                  | 34                 | 1.0%         |
| Gambling Offenses       | 1             | 0            | 0                  | 1                  | 100.0%       |
| Kidnapping/Abduction    | 15            | 8            | 3                  | 26                 | 16.3%        |
| Pornography             | 2             | 4            | 0                  | 6                  | <b>4</b> .4% |
| Prostitution            | 2             | 6            | 0                  | 8                  | 26.7%        |
| Sodomy                  | 5             | 1            | 1                  | 7                  | 11.7%        |
| Sexual Assault w/Obj.   | 7             | 2            | 0                  | 9                  | 13.0%        |
| Fondling                | 27            | 12           | 4                  | 43                 | 4.7%         |
| Incest                  | 0             | 0            | 0                  | 0                  | 0.0%         |
| Statutory Rape          | 6             | 8            | 4                  | 18                 | 17.5%        |
| Stolen Property         | 12            | 57           | 1                  | 70                 | 14.3%        |
| Weapon Law              | 79            | 115          | 9                  | 203                | 24.2%        |

Crimes Against Society

# 2014 Drug/Narcotic Violations



2012 2013 2014



### Drug/Narcotic Arrests by Gender in 2014

Drugs Seized in Idaho

| Type of Drug        | 2014 Measurements            | 2013 Measurements            |  |  |
|---------------------|------------------------------|------------------------------|--|--|
| "Ctack"             | 141.9 grams                  | 52.3 grams                   |  |  |
| Cocaine             | 1.3 lbs                      | 138.7 lbs                    |  |  |
| Hashish             | 750.9 grams                  | 1,138.3 grams<br>972.6 grams |  |  |
| Heroin              | <b>3.4 oz, 215.2 lbs</b>     |                              |  |  |
| Marijuana           | 2768.5 lbs; 5704 plants      | 1,342.1 lbs; 5,673 plants    |  |  |
| LSD                 | 15.8 grams; 83 du            | 2.0 grams; 10,218.5 du       |  |  |
| Amphetamines &      |                              |                              |  |  |
| Methamphetamines    | 138.8 lbs; 562.9 du          | 140.4 lbs; 755.1 du          |  |  |
| Morphine            | 3.7 grams; 414.5 du          | 71.5 grams                   |  |  |
| Opium               | 9.8 grams; 105 du; 15 plants | 11 plants; 24.5 du           |  |  |
| Barbituates         | 5 grams; 159 du              | 310 du                       |  |  |
| Other Hallucinogens | 2463.6 grams ; 649 du        | <b>35.9 lbs; 876.8 du</b>    |  |  |
| Other Narcotics     | 3063.7 grams; 8719.5 du      | 3,034.3 grams; 5,884.6 du    |  |  |
| Other Stimulants    | 132.1 grams; 527 du          | 633.9 grams; 200 du          |  |  |
| Other Depressants   | 47.4 grams; 1485.6 du        | 684.3 du; 2.1 lbs            |  |  |
| Other Drugs         | 11.5 lbs; 10,537.3 du        | 5.3 lbs                      |  |  |
| Unknown Drug Type   | 6.7 lbs; 1563.8 du           | 6.5 lbs; 662.8 du            |  |  |

Crimes Against Society

2010 2011

### Drug Equipment Violations

Definition

-The unlawful manufacture, sale, purchase, possession, or transportation of equipment or devices utilized in preparing and/or using drugs or narcotics -

| (Drug Equipment Vic | olations |
|---------------------|----------|
| Offenses Reported   | 8,097    |
| Change from 2013    | 3.0%     |
| Rate per 100,000*   | 479.1    |
| Total Arrests       | 2,646    |

This offense includes the operation of "meth labs." Seized materials used to produce any illegal controlled substance would be classified under drug equipment violation.

|              | ted Value of ipment Seized |
|--------------|----------------------------|
| 2010         | \$58,694                   |
| 2011         | \$63,892                   |
| 2012         | \$105,831                  |
| 2013         | \$67,494                   |
| 2014         | \$78,905                   |
| $\mathbf{i}$ |                            |

| Type of Criminal Ac       | ctivity      |
|---------------------------|--------------|
| Activity                  | Distribution |
| Possessing/Concealing     | 81.4         |
| Using/Consuming           | 15.4         |
| Transporting/Importing    | 1.5          |
| Distributing/Selling      | 0.9          |
| Buying/Receiving          | 0.3          |
| Operating/Promoting       | 0.3          |
| Cultivating/Manufacturing | 0.2          |
| Exploiting Children       | 0.01/        |
| $\mathbf{i}$              |              |

74.2% of drug equipment incidents indicated suspect(s) used alcohol and/or drugs during commission of crime.

| A                                                       | rrestee                              | Informatio                           | n                                | $\overline{}$                     |
|---------------------------------------------------------|--------------------------------------|--------------------------------------|----------------------------------|-----------------------------------|
| (                                                       | Ad                                   | dult                                 | Juv                              | enile                             |
| Race<br>White<br>Black<br>Indian<br>Asian<br>Unknown    | Male<br>1420<br>30<br>23<br>5<br>161 | Female<br>567<br>10<br>17<br>0<br>44 | Male<br>247<br>6<br>7<br>0<br>29 | Female<br>60<br>1<br>0<br>0<br>14 |
| <u>Ethnicity</u><br>Non Hispanic<br>Hispanic<br>Unknown | 1271<br>177<br>191                   | 540<br>37<br>61                      | 197<br>60<br>32                  | 57<br>5<br>13                     |

13.8% of drug equipment arrestees were juveniles.

# Gambling Offenses

Definition

 Unlawfully bet or wager money or something else of value; assist, promote, or operate a game of chance for money or some other stakes; possess or transmit wagering information; manufacture, sell, purchase, possess, or transport gambling equipment, devices, or goods; or tamper with the outcome of a sporting event or contest to gain a gambling advantage -

#### Gambling Offenses

Offenses Reported1Change from 2013-91.6%Rate per 100,000\*0.06Total Arrests0

| Gambling Offenses by Category |          |  |  |
|-------------------------------|----------|--|--|
| <u>Classification</u>         | Reported |  |  |
| Operating/Promoting/Assisting | 0        |  |  |
| Gambling Equipment            | 0        |  |  |
| Betting/Wagering              | 1        |  |  |

\* Adjusted population base: 1,689,916.

### Pornography/Obscene Material

Definition

- The violation of laws or ordinances prohibiting the manufacturing, publishing, sale, purchase, or possession of sexually explicit material, i.e., literature, photographs, etc. -

### Pornography/Obscene Material

| Offenses Reported | 135   |
|-------------------|-------|
| Change from 2013  | 20.0% |
| Rate per 100,000* | 7.9   |
| Total Arrests     | 34 ,  |

| Type of Criminal Activity |              |  |  |
|---------------------------|--------------|--|--|
| Activity                  | Distribution |  |  |
| Possessing/Concealing     | 46.1         |  |  |
| Exploiting Children       | 23.4         |  |  |
| Distributing/Selling      | 14.3         |  |  |
| Transporting              | 6.5          |  |  |
| Cultivating               | 5.2          |  |  |
| Using/Consuming           | 3.9          |  |  |
| Operating/Promoting       | 0.6          |  |  |
| Buying/Receiving          | 0/           |  |  |
|                           |              |  |  |

| Arrestee Information                 |                      |                       |                     |                       |
|--------------------------------------|----------------------|-----------------------|---------------------|-----------------------|
|                                      | Adult                |                       | Juv                 | enile                 |
| Race<br>White<br>Black<br>Indian     | Male<br>17<br>0<br>1 | Female<br>2<br>0<br>0 | Male<br>6<br>0<br>0 | Female<br>4<br>0<br>0 |
| Asian<br>Unknown<br><u>Ethnicity</u> | 0<br>3               | 0<br>0                | 0<br>0              | 0<br>1                |
| Non Hispanic<br>Hispanic<br>Unknown  | 19<br>1<br>3         | 2<br>0<br>0           | 6<br>0<br>0         | 4<br>0<br>1           |

19.3% of pornography/obscene material incidents were classified as computer crime.

Prostitution Offenses by Category

Reported

24

C

**Classification** 

Accipting/Dromoto

Prostitution

### **Prostitution Offense**

| Do | fini      | tion |
|----|-----------|------|
| De | , ,,, ,,, | uon  |

- To unlawfully engage in or promote sexual activities for profit -

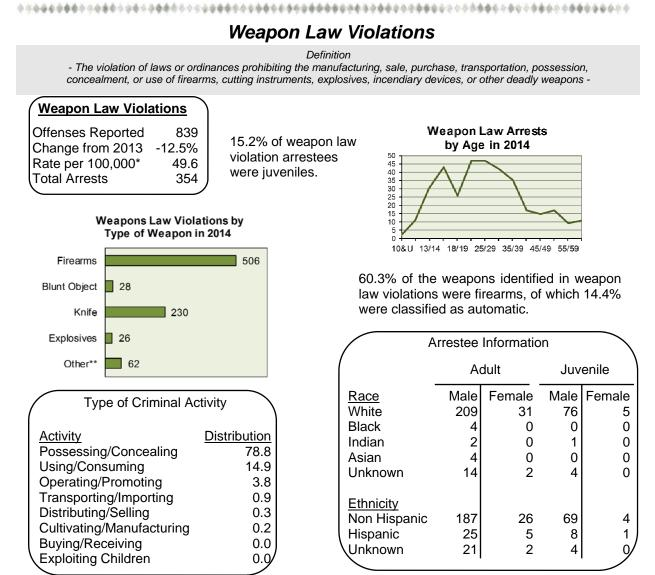
### Prostitution Offenses

Offenses Reported30Change from 20137.1%Rate per 100,000\*1.8Total Arrests17

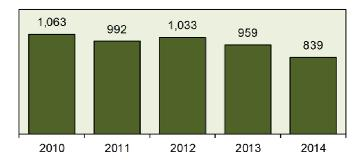
These offenses are categorized under two types of criminal activity: 1) Prostitution, which is to unlawfully engage in sexual relations for profit. 2) Assisting/promoting prostitution, which is defined as to solicit customers or transport persons for prostitution purposes; to own, manage, or operate a dwelling or other establishment for the purpose of providing a place where prostitution is performed; or to otherwise assist or promote prostitution.

| Assisting            | /Promc | ote    | 6    | $\mathcal{I}$ |
|----------------------|--------|--------|------|---------------|
| Arrestee Information |        |        |      | $\overline{}$ |
|                      | Adult  |        | Juv  | enile         |
| Race                 | Male   | Female | Male | Female        |
| White                | 4      | 3      | 0    | 0             |
| Black                | 2      | 4      | 0    | 0             |
| Indian               | 0      | 0      | 0    | 0             |
| Asian                | 0      | 1      | 0    | 0             |
| Unknown              | 0      | 2      | 0    | 0             |
| <u>Ethnicity</u>     |        |        |      |               |
| Non Hispanic         | 4      | 7      | 0    | 0             |
| Hispanic             | 2      | 1      | 0    | 0             |
| Unknown              | 0      | 2      | 0    | %             |
|                      |        |        |      |               |

\* Adjusted population base: 1,689,916.



#### Weapon Law Violations 5 Year Trend



\* Adjusted population base: 1,689,916. \*\* Other excludes personal (hand, fist, feet, etc.) weapon.

Crimes Against Society

page 55