Agency 2015 Crime Report

Montpelier Police Department

Population: 2,523 County: Bear Lake

Arrests

Offenses

0

0

187

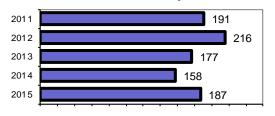
		Group "A" Offenses	# Reported	# Cleared	Adult	Juvenile
		Murder	0	0	0	0
Offense Overview		Negligent Manslaughter	0	0	0	0
 Offense total 	187	Rape	0	0	0	0
% change from 2014	18.4	Robbery	0	0	0	0
# of cleared offenses	96	Aggravated Assault	3	2	2	0
 Percent cleared 	51.3	Burglary	4	1	1	0
		Larceny	50	8	6	4
 Group "A" Crime Rate 		Motor Vehicle Theft	3	1	1	0
per 100,000 population	7411.8	Arson	0	0	0	0
		Simple Assault	30	22	17	2
 Summary based reportir 	ng	Intimidation	12	8	5	0
crime rate per 100,000		Bribery	0	0	0	0
population is calculated		Counterfeiting/Forgery	2	1	0	0
for other state crime		Vandalism	16	4	2	2
comparisons only.	2378.1	Drug/Narcotics	34	29	21	4
		Drug Equipment	13	11	7	0
		Embezzlement	0	0	0	0
		Extortion/Blackmail	0	0	0	0
Arrest Overview		Fraud	10	5	4	0
 Arrest total 	165	Gambling	0	0	0	0
% change from 2014	17.0	Kidnapping	0	0	0	0
 Adult arrest total 	142	Pornography	1	0	0	0
 Juvenile arrest total 	23	Prostitution	0	0	0	0
		Sodomy	2	0	0	0
 Arrest Rate per 		Sexual Assault w/Object	0	0	0	0
100,000 population	6539.8	Fondling	6	4	0	0
		Incest	0	0	0	0
		Statutory Rape	1	0	0	0
			_	_		

Stolen Property

Total Group "A"

Weapon Law Violation

Total Offenses - 5 year trend



Total Arrests - 5 year trend				
2011	148			
2012	171			
2013	162			
2014	141			
2015	165			

	Arrests	
Group "B" Arrests	Adult	Juvenile
Bad Checks	0	0
Curfew/Vagrancy	0	0
Disorderly Conduct	13	1
DUI	13	0
Drunkenness	0	0
Family Offense-nonviolent	0	0
Liquor Law Violation	18	7
Peeping Tom	0	0
Runaways	0	0
Trespass	0	0
All Other Offenses	32	3
Total Group "B"	76	11

Agency/County Information

page 97

0

0

66

Agency 2015 Crime Report

Bear Lake County Sheriff

Population: 3,444 County: Bear Lake

Offense Overview	
 Offense total 	

Offense total
% change from 2014
of cleared offenses
Percent cleared
18.0

• Group "A" Crime Rate per 100,000 population 2903.6

 Summary based reporting crime rate per 100,000 population is calculated for other state crime comparisons only.

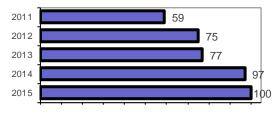
Arrest Overview

Arrest total 39
% change from 2014 -7.1
Adult arrest total 34
Juvenile arrest total 5

Arrest Rate per 100,000 population 1132.4

	Offe	nses	Arre	ests
Group "A" Offenses	# Reported	# Cleared	Adult	Juvenile
Murder	0	0	0	0
Negligent Manslaughter	0	0	0	0
Rape	2	0	0	0
Robbery	0	0	0	0
Aggravated Assault	3	3	1	0
Burglary	9	0	0	0
Larceny	22	1	1	0
Motor Vehicle Theft	2	0	0	0
Arson	0	0	0	0
Simple Assault	13	5	3	0
Intimidation	3	0	0	0
Bribery	0	0	0	0
Counterfeiting/Forgery	0	0	0	0
Vandalism	31	3	2	0
Drug/Narcotics	4	4	3	0
Drug Equipment	3	2	2	0
Embezzlement	0	0	0	0
Extortion/Blackmail	0	0	0	0
Fraud	3	0	0	0
Gambling	0	0	0	0
Kidnapping	0	0	0	0
Pornography	0	0	0	0
Prostitution	0	0	0	0
Sodomy	0	0	0	0
Sexual Assault w/Object	0	0	0	0
Fondling	2	0	0	0
Incest	0	0	0	0
Statutory Rape	1	0	0	0
Stolen Property	0	0	0	0
Weapon Law Violation	2	0	0	0
Total Group "A"	100	18	12	0

Total Offenses - 5 year trend



Total Arrests - 5 year trend



	Arrests		
Group "B" Arrests	Adult	Juvenile	
Bad Checks	0	0	
Curfew/Vagrancy	0	0	
Disorderly Conduct	2	0	
DUI	12	0	
Drunkenness	0	0	
Family Offense-nonviolent	0	0	
Liquor Law Violation	6	5	
Peeping Tom	0	0	
Runaways	0	0	
Trespass	0	0	
All Other Offenses	2	0	
Total Group "B"	22	5	

Agency/County Information

page 98

2015 Crime In Idaho

Agency 2015 Crime Report

Bear Lake County Total

Population: 5,967 County: Bear Lake

Onense	Overview	
• Offens	e total	

Offense Overview

Offense total	287
% change from 2014	12.5
# of cleared offenses	114
 Percent cleared 	39.7

- Group "A" Crime Rate per 100,000 population 4809.8
- Summary based reporting crime rate per 100,000 population is calculated for other state crime comparisons only.

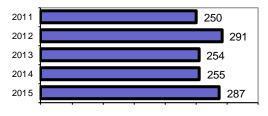
Arrest Overview

 Arrest total 	204
% change from 2014	11.5
 Adult arrest total 	176
 Juvenile arrest total 	28

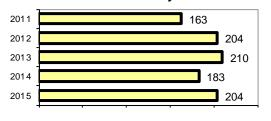
Arrest Rate per 100,000 population 3418.8

	Offe	nses	Arre	ests
Group "A" Offenses	# Reported	# Cleared	Adult	Juvenile
Murder	0	0	0	0
Negligent Manslaughter	0	0	0	0
Rape	2	0	0	0
Robbery	0	0	0	0
Aggravated Assault	6	5	3	0
Burglary	13	1	1	0
Larceny	72	9	7	4
Motor Vehicle Theft	5	1	1	0
Arson	0	0	0	0
Simple Assault	43	27	20	2
Intimidation	15	8	5	0
Bribery	0	0	0	0
Counterfeiting/Forgery	2	1	0	0
Vandalism	47	7	4	2
Drug/Narcotics	38	33	24	4
Drug Equipment	16	13	9	0
Embezzlement	0	0	0	0
Extortion/Blackmail	0	0	0	0
Fraud	13	5	4	0
Gambling	0	0	0	0
Kidnapping	0	0	0	0
Pornography	1	0	0	0
Prostitution	0	0	0	0
Sodomy	2	0	0	0
Sexual Assault w/Object	0	0	0	0
Fondling	8	4	0	0
Incest	0	0	0	0
Statutory Rape	2	0	0	0
Stolen Property	0	0	0	0
Weapon Law Violation	2	0	0	0
Total Group "A"	287	114	78	12

Total Offenses - 5 year trend



Total Arrests - 5 year trend



	Arrests	
Group "B" Arrests	Adult	Juvenile
Bad Checks	0	0
Curfew/Vagrancy	0	0
Disorderly Conduct	15	1
DUI	25	0
Drunkenness	0	0
Family Offense-nonviolent	0	0
Liquor Law Violation	24	12
Peeping Tom	0	0
Runaways	0	0
Trespass	0	0
All Other Offenses	34	3
Total Group "B"	98	16

Agency/County Information

page 99

2015 Crime In Idaho