Bellevue Marshal

Population: 2
County: B

2,296 Blaine

		_		
Catt	one.	A ()	ver۱	/iew

 Offense total 	63
% change from 2014	-4.5
# of cleared offenses	46
 Percent cleared 	73.0

- Group "A" Crime Rate per 100,000 population 2743.9
- Summary based reporting crime rate per 100,000 population is calculated for other state crime comparisons only.

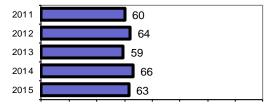
Arrest Overview

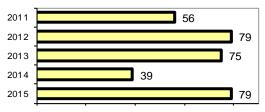
 Arrest total 	79
% change from 2014	102.6
 Adult arrest total 	59
 Juvenile arrest total 	20

• Arrest Rate per 100,000 population 3440.8

	Offe	nses	Arre	ests
Group "A" Offenses	# Reported	# Cleared	Adult	Juvenile
Murder	0	0	0	0
Negligent Manslaughter	0	0	0	0
Rape	0	0	0	0
Robbery	0	0	0	0
Aggravated Assault	6	6	5	0
Burglary	19	16	15	14
Larceny	9	1	1	0
Motor Vehicle Theft	3	1	1	0
Arson	0	0	0	0
Simple Assault	8	8	8	0
Intimidation	0	0	0	0
Bribery	0	0	0	0
Counterfeiting/Forgery	1	1	0	0
Vandalism	6	2	1	0
Drug/Narcotics	6	6	3	3
Drug Equipment	2	2	1	0
Embezzlement	0	0	0	0
Extortion/Blackmail	0	0	0	0
Fraud	0	0	0	0
Gambling	0	0	0	0
Kidnapping	0	0	0	0
Pornography	0	0	0	0
Prostitution	0	0	0	0
Sodomy	0	0	0	0
Sexual Assault w/Object	0	0	0	0
Fondling	0	0	0	0
Incest	0	0	0	0
Statutory Rape	0	0	0	0
Stolen Property	0	0	0	0
Weapon Law Violation	3	3	2	0
Total Group "A"	63	46	37	17

Total Offenses - 5 year trend





	Arrests	
Group "B" Arrests	Adult	Juvenile
Bad Checks	1	0
Curfew/Vagrancy	0	0
Disorderly Conduct	2	0
DUI	12	3
Drunkenness	0	0
Family Offense-nonviolent	0	0
Liquor Law Violation	2	0
Peeping Tom	0	0
Runaways	0	0
Trespass	2	0
All Other Offenses	3	0
Total Group "B"	22	3

page 108

Hailey Police Department

Population: 8, County: Bla

8,112 Blaine

Offense Overview

 Offense total 	189
% change from 2014	-12.5
# of cleared offenses	139
 Percent cleared 	73.5

- Group "A" Crime Rate per 100,000 population 2329.9
- Summary based reporting crime rate per 100,000 population is calculated for other state crime comparisons only.

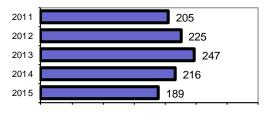
Arrest Overview

 Arrest total 	265
% change from 2014	11.3
 Adult arrest total 	175
 Juvenile arrest total 	90

Arrest Rate per 100,000 population 3266.8

	Offe	nses	Arre	ests
Group "A" Offenses	# Reported	# Cleared	Adult	Juvenile
Murder	0	0	0	0
Negligent Manslaughter	0	0	0	0
Rape	1	0	0	0
Robbery	0	0	0	0
Aggravated Assault	24	24	17	5
Burglary	16	5	6	2
Larceny	17	11	3	2
Motor Vehicle Theft	3	0	0	0
Arson	0	0	0	0
Simple Assault	15	15	11	2
Intimidation	7	7	5	0
Bribery	0	0	0	0
Counterfeiting/Forgery	0	0	1	0
Vandalism	39	11	5	4
Drug/Narcotics	38	38	15	23
Drug Equipment	17	17	1	2
Embezzlement	0	0	0	0
Extortion/Blackmail	0	0	1	0
Fraud	2	2	2	0
Gambling	0	0	0	0
Kidnapping	3	3	2	0
Pornography	0	0	0	0
Prostitution	0	0	0	0
Sodomy	0	0	0	0
Sexual Assault w/Object	0	0	0	0
Fondling	0	0	0	0
Incest	0	0	0	0
Statutory Rape	0	0	0	0
Stolen Property	0	0	0	0
Weapon Law Violation	7	6	3	0
Total Group "A"	189	139	72	40

Total Offenses - 5 year trend





	Arrests	
Group "B" Arrests	Adult	Juvenile
Bad Checks	2	0
Curfew/Vagrancy	0	1
Disorderly Conduct	1	1
DUI	39	0
Drunkenness	0	0
Family Offense-nonviolent	0	0
Liquor Law Violation	10	21
Peeping Tom	0	0
Runaways	0	0
Trespass	3	0
All Other Offenses	48	27
Total Group "B"	103	50

Agency/County Information

page 109

Ketchum Police Department

Population: 2,723 County: Blaine

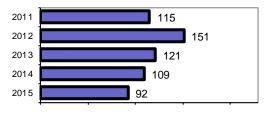
Arrests

Offenses

			Olio	11000	7 410	
		Group "A" Offenses	# Reported	# Cleared	Adult	Juvenile
		Murder	0	0	0	0
Offense Overview		Negligent Manslaughter	0	0	0	0
 Offense total 	92	Rape	3	3	0	0
% change from 2014	-15.6	Robbery	0	0	0	0
# of cleared offenses	36	Aggravated Assault	5	4	2	0
 Percent cleared 	39.1	Burglary	9	4	3	0
		Larceny	32	9	6	0
 Group "A" Crime Rate 		Motor Vehicle Theft	9	0	0	0
per 100,000 population	3378.6	Arson	0	0	0	0
		Simple Assault	5	4	2	0
 Summary based reportir 	ng	Intimidation	0	0	0	0
crime rate per 100,000		Bribery	0	0	0	0
population is calculated		Counterfeiting/Forgery	0	0	0	0
for other state crime		Vandalism	20	5	5	0
comparisons only.	2130.0	Drug/Narcotics	3	3	3	0
		Drug Equipment	1	1	0	0
		Embezzlement	0	0	0	0
		Extortion/Blackmail	0	0	1	0
Arrest Overview		Fraud	3	1	1	0
 Arrest total 	52	Gambling	0	0	0	0
% change from 2014	-20.0	Kidnapping	0	0	0	0
 Adult arrest total 	49	Pornography	0	0	0	0
 Juvenile arrest total 	3	Prostitution	0	0	0	0
		Sodomy	1	1	1	0
 Arrest Rate per 		Sexual Assault w/Object	0	0	0	0
100,000 population	1909.7	Fondling	0	0	0	0
		Incest	0	0	0	0
		Statutory Rape	0	0	1	0
		Stolen Property	0	0	1	0
		1			1 .	_

Stolen Property Weapon Law Violation Total Group "A"

Total Offenses - 5 year trend



	Total Arrests - 5 year trend
2011	78
2012	87
2013	51
2014	65
2015	52

	Arrests	
Group "B" Arrests	Adult	Juvenile
Bad Checks	0	0
Curfew/Vagrancy	0	0
Disorderly Conduct	2	0
DUI	13	0
Drunkenness	0	0
Family Offense-nonviolent	0	0
Liquor Law Violation	2	0
Peeping Tom	0	0
Runaways	0	0
Trespass	4	0
All Other Offenses	1	3
Total Group "B"	22	3

Agency/County Information

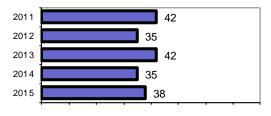
page 110

Sun Valley Police Department

Population: 1,414 County: Blaine

			Offe	nses	Arre	ests
		Group "A" Offenses	# Reported	# Cleared	Adult	Juvenile
		Murder	0	0	0	0
Offense Overview		Negligent Manslaughter	0	0	0	0
 Offense total 	38	Rape	0	0	0	0
% change from 2014	8.6	Robbery	0	0	0	0
# of cleared offenses	14	Aggravated Assault	3	3	2	0
 Percent cleared 	36.8	Burglary	6	1	1	0
		Larceny	11	1	0	0
 Group "A" Crime Rate 		Motor Vehicle Theft	3	0	0	0
per 100,000 population	2687.4	Arson	0	0	0	0
		Simple Assault	3	3	1	0
 Summary based reporting 	ng	Intimidation	0	0	0	0
crime rate per 100,000		Bribery	0	0	0	0
population is calculated		Counterfeiting/Forgery	0	0	0	0
for other state crime		Vandalism	5	1	0	0
comparisons only.	1626.6	Drug/Narcotics	2	2	0	2
		Drug Equipment	1	1	1	0
		Embezzlement	0	0	0	0
		Extortion/Blackmail	0	0	0	0
Arrest Overview		Fraud	3	1	1	0
 Arrest total 	38	Gambling	0	0	0	0
% change from 2014	192.3	Kidnapping	0	0	0	0
 Adult arrest total 	27	Pornography	0	0	0	0
 Juvenile arrest total 	11	Prostitution	0	0	0	0
		Sodomy	0	0	0	0
 Arrest Rate per 		Sexual Assault w/Object	0	0	0	0
100,000 population	2687.4	Fondling	1	1	1	0
		Incest	0	0	0	0
		Statutory Rape	0	0	0	0
		Stolen Property	0	0	0	0
		Weapon Law Violation	0	0	0	0
		Total Group "A"	38	14	7	2

Total Offenses - 5 year trend



2011 13 2012 18 2013 19 2014 13 2015 38

	Arrests		
Group "B" Arrests	Adult	Juvenile	
Bad Checks	0	0	
Curfew/Vagrancy	0	0	
Disorderly Conduct	0	0	
DUI	6	0	
Drunkenness	0	0	
Family Offense-nonviolent	0	0	
Liquor Law Violation	12	8	
Peeping Tom	0	0	
Runaways	0	0	
Trespass	0	0	
All Other Offenses	2	1	
Total Group "B"	20	9	

Agency/County Information

page 111

2015 Crime In Idaho

Blaine County Sheriff

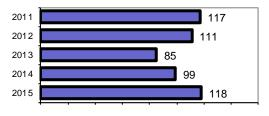
Population: 7,034 County: Blaine

Arrests

Offenses

		Group "A" Offenses	# Reported	# Cleared	Adult	Juvenile
		Murder	# Keponed 0	# Cleared 0	Addit 0	Juverille
Offense Overview			0	<u> </u>	0	0
	118	Negligent Manslaughter	ŭ	0	0	1
Offense total Offense total	_	Rape	0	0	0	1
% change from 2014 % change from 2014	19.2	Robbery	0	0	0	0
• # of cleared offenses	72	Aggravated Assault	3	2	0	0
 Percent cleared 	61.0	Burglary	12	5	3	0
		Larceny	21	6	1	0
Group "A" Crime Rate		Motor Vehicle Theft	4	0	0	0
per 100,000 population	1677.6	Arson	1	0	0	0
		Simple Assault	10	10	4	2
 Summary based reporting 	ng	Intimidation	4	3	0	0
crime rate per 100,000		Bribery	0	0	0	0
population is calculated		Counterfeiting/Forgery	1	1	0	0
for other state crime		Vandalism	16	2	1	0
comparisons only.	582.9	Drug/Narcotics	22	22	13	4
		Drug Equipment	12	12	0	0
		Embezzlement	0	0	1	0
		Extortion/Blackmail	0	0	0	0
Arrest Overview		Fraud	4	1	0	0
 Arrest total 	107	Gambling	0	0	0	0
% change from 2014	18.9	Kidnapping	1	1	0	0
Adult arrest total	91	Pornography	2	2	1	0
 Juvenile arrest total 	16	Prostitution	0	0	0	0
		Sodomy	0	0	0	0
 Arrest Rate per 		Sexual Assault w/Object	0	0	0	0
100,000 population	1521.2	Fondling	0	0	0	0
		Incest	0	0	0	0
		Statutory Rape	0	0	0	0
		Stolen Property	2	2	0	1
		Weapon Law Violation	3	3	3	0
		Total Group "A"	118	72	27	8

Total Offenses - 5 year trend



Total Arrests - 5 year trend 2011 154 2012 166 2013 118 2014 90 2015 107

	Arrests		
Group "B" Arrests	Adult	Juvenile	
Bad Checks	0	0	
Curfew/Vagrancy	0	0	
Disorderly Conduct	0	0	
DUI	26	0	
Drunkenness	0	0	
Family Offense-nonviolent	0	0	
Liquor Law Violation	4	5	
Peeping Tom	0	0	
Runaways	0	0	
Trespass	1	0	
All Other Offenses	33	3	
Total Group "B"	64	8	

Agency/County Information

page 112

2015 Crime In Idaho

Blaine County Total

Population: 21,579 County: Blaine

Offense	Overview	
~"		

Offense total	500
% change from 2014	-4.8
# of cleared offenses	307
 Percent cleared 	61.4

- Group "A" Crime Rate per 100,000 population 2317.1
- Summary based reporting crime rate per 100,000 population is calculated for other state crime comparisons only.

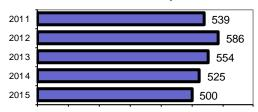
Arrest Overview

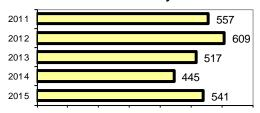
 Arrest total 	541
% change from 2014	21.6
 Adult arrest total 	401
 Juvenile arrest total 	140

Arrest Rate per 100,000 population 2507.1

	Offenses		Arrests	
Group "A" Offenses	# Reported	# Cleared	Adult	Juvenile
Murder	0	0	0	0
Negligent Manslaughter	0	0	0	0
Rape	4	3	0	1
Robbery	0	0	0	0
Aggravated Assault	41	39	26	5
Burglary	62	31	28	16
Larceny	90	28	11	2
Motor Vehicle Theft	22	1	1	0
Arson	1	0	0	0
Simple Assault	41	40	26	4
Intimidation	11	10	5	0
Bribery	0	0	0	0
Counterfeiting/Forgery	2	2	1	0
Vandalism	86	21	12	4
Drug/Narcotics	71	71	34	32
Drug Equipment	33	33	3	2
Embezzlement	0	0	1	0
Extortion/Blackmail	0	0	2	0
Fraud	12	5	4	0
Gambling	0	0	0	0
Kidnapping	4	4	2	0
Pornography	2	2	1	0
Prostitution	0	0	0	0
Sodomy	1	1	1	0
Sexual Assault w/Object	0	0	0	0
Fondling	1	1	1	0
Incest	0	0	0	0
Statutory Rape	0	0	1	0
Stolen Property	2	2	1	1
Weapon Law Violation	14	13	9	0
Total Group "A"	500	307	170	67

Total Offenses - 5 year trend





	Arrests		
Group "B" Arrests	Adult	Juvenile	
Bad Checks	3	0	
Curfew/Vagrancy	0	1	
Disorderly Conduct	5	1	
DUI	96	3	
Drunkenness	0	0	
Family Offense-nonviolent	0	0	
Liquor Law Violation	30	34	
Peeping Tom	0	0	
Runaways	0	0	
Trespass	10	0	
All Other Offenses	87	34	
Total Group "B"	231	73	

Agency/County Information

page 113

2015 Crime In Idaho