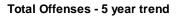
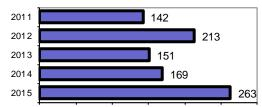
Ponderay Police Department

Population: 1,136 County: Bonner

-			Offe	nses	Arre	ests
		Group "A" Offenses	# Reported	# Cleared	Adult	Juvenile
		Murder	0	0	0	0
Offense Overview		Negligent Manslaughter	0	0	0	0
 Offense total 	263	Rape	0	0	0	0
 % change from 2014 	55.6	Robbery	2	1	1	0
 # of cleared offenses 	154	Aggravated Assault	0	0	0	0
 Percent cleared 	58.6	Burglary	10	5	7	0
		Larceny	116	47	24	11
 Group "A" Crime Rate 		Motor Vehicle Theft	4	1	0	0
per 100,000 population	23151.4	Arson	0	0	0	0
		Simple Assault	29	25	12	3
 Summary based reporting 	ng	Intimidation	4	2	2	0
crime rate per 100,000		Bribery	0	0	0	0
population is calculated		Counterfeiting/Forgery	2	1	0	0
for other state crime		Vandalism	7	0	2	0
comparisons only.	11619.7	Drug/Narcotics	39	34	33	2
		Drug Equipment	36	30	6	2
		Embezzlement	0	0	0	0
		Extortion/Blackmail	0	0	0	0
Arrest Overview		Fraud	5	0	0	0
 Arrest total 	202	Gambling	0	0	0	0
 % change from 2014 	88.8	Kidnapping	0	0	0	0
 Adult arrest total 	176	Pornography	0	0	0	0
 Juvenile arrest total 	26	Prostitution	0	0	0	0
		Sodomy	0	0	0	0
 Arrest Rate per 		Sexual Assault w/Object	0	0	0	0
100,000 population	17781.7	Fondling	4	4	3	0
		Incest	0	0	0	0
		Statutory Rape	0	0	0	0
		Stolen Property	0	0	5	1
		Weapon Law Violation	5	4	1	0
		Total Group "A"	263	154	96	19





Total Arrests - 5 year trend



Agency/County Information

	Arrests		
Group "B" Arrests	Adult	Juvenile	
Bad Checks	0	0	
Curfew/Vagrancy	0	0	
Disorderly Conduct	1	0	
DUI	18	0	
Drunkenness	0	0	
Family Offense-nonviolent	0	0	
Liquor Law Violation	4	3	
Peeping Tom	0	0	
Runaways	0	0	
Trespass	12	1	
All Other Offenses	45	3	
Total Group "B"	80	7	

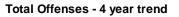
page 115

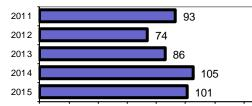
2015 Crime In Idaho

Priest River Police Department

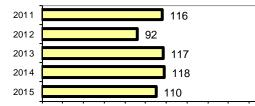
Population: 1,753 County: Bonner

			Offe	nses	Arre	ests
		Group "A" Offenses	# Reported	# Cleared	Adult	Juvenile
		Murder	0	0	0	0
Offense Overview		Negligent Manslaughter	0	0	0	0
 Offense total 	101	Rape	0	0	0	0
 % change from 2014 	-3.8	Robbery	0	0	0	0
 # of cleared offenses 	52	Aggravated Assault	1	1	2	0
 Percent cleared 	51.5	Burglary	7	1	0	1
		Larceny	35	12	5	6
 Group "A" Crime Rate 		Motor Vehicle Theft	2	0	0	0
per 100,000 population	5761.6	Arson	0	0	0	0
		Simple Assault	18	18	7	5
 Summary based reporting 	ng	Intimidation	0	0	1	0
crime rate per 100,000		Bribery	0	0	0	0
population is calculated		Counterfeiting/Forgery	1	0	0	0
for other state crime		Vandalism	20	6	3	0
comparisons only.	2567.0	Drug/Narcotics	9	9	6	3
		Drug Equipment	4	3	2	0
		Embezzlement	0	0	0	0
		Extortion/Blackmail	0	0	0	0
Arrest Overview		Fraud	2	0	0	0
 Arrest total 	110	Gambling	0	0	0	0
 % change from 2014 	-6.8	Kidnapping	0	0	0	0
 Adult arrest total 	82	Pornography	0	0	0	0
 Juvenile arrest total 	28	Prostitution	0	0	0	0
		Sodomy	0	0	0	0
 Arrest Rate per 		Sexual Assault w/Object	0	0	0	0
100,000 population	6275.0	Fondling	0	0	0	0
		Incest	0	0	0	0
		Statutory Rape	0	0	0	0
		Stolen Property	0	0	2	0
		Weapon Law Violation	2	2	0	1
		Total Group "A"	101	52	28	16





Total Arrests - 4 year trend

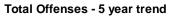


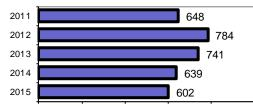
	Arrests		
Group "B" Arrests	Adult	Juvenile	
Bad Checks	0	0	
Curfew/Vagrancy	0	0	
Disorderly Conduct	2	1	
DUI	10	0	
Drunkenness	0	0	
Family Offense-nonviolent	1	0	
Liquor Law Violation	1	4	
Peeping Tom	0	0	
Runaways	0	0	
Trespass	1	0	
All Other Offenses	39	7	
Total Group "B"	54	12	

Sandpoint Police Department

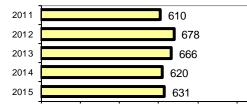
Population: 7,860 County: Bonner

			Offenses		Arrests	
		Group "A" Offenses	# Reported	# Cleared	Adult	Juvenile
		Murder	0	0	0	0
Offense Overview		Negligent Manslaughter	0	0	0	0
 Offense total 	602	Rape	0	0	1	0
 % change from 2014 	-5.8	Robbery	0	0	0	0
 # of cleared offenses 	309	Aggravated Assault	7	7	12	1
 Percent cleared 	51.3	Burglary	40	11	6	11
		Larceny	169	56	33	18
 Group "A" Crime Rate 		Motor Vehicle Theft	3	0	0	0
per 100,000 population	7659.0	Arson	0	0	0	0
		Simple Assault	128	82	37	12
 Summary based reporting 	g	Intimidation	3	3	0	0
crime rate per 100,000		Bribery	0	0	0	0
population is calculated		Counterfeiting/Forgery	2	0	0	0
for other state crime		Vandalism	79	14	9	4
comparisons only.	2786.3	Drug/Narcotics	88	78	60	27
		Drug Equipment	54	52	10	6
		Embezzlement	0	0	0	0
		Extortion/Blackmail	0	0	0	0
Arrest Overview		Fraud	16	0	0	0
 Arrest total 	631	Gambling	0	0	0	0
 % change from 2014 	1.8	Kidnapping	0	0	0	0
 Adult arrest total 	491	Pornography	0	0	0	0
 Juvenile arrest total 	140	Prostitution	0	0	0	0
		Sodomy	0	0	0	0
 Arrest Rate per 		Sexual Assault w/Object	0	0	0	0
100,000 population	8028.0	Fondling	6	3	2	0
· · ·		Incest	0	0	0	0
		Statutory Rape	0	0	0	0
		Stolen Property	2	0	1	1
		Weapon Law Violation	5	3	1	1
		Total Group "A"	602	309	172	81





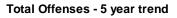
Total Arrests - 5 year trend

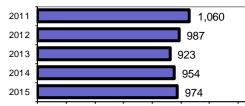


	Arrests		
Group "B" Arrests	Adult	Juvenile	
Bad Checks	0	0	
Curfew/Vagrancy	0	1	
Disorderly Conduct	5	0	
DUI	65	0	
Drunkenness	3	6	
Family Offense-nonviolent	3	0	
Liquor Law Violation	19	15	
Peeping Tom	0	0	
Runaways	0	0	
Trespass	5	0	
All Other Offenses	219	37	
Total Group "B"	319	59	

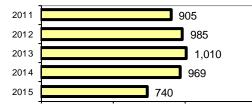
Bonner County Sheriff

			Offe	nses	Arre	ests
		Group "A" Offenses	# Reported	# Cleared	Adult	Juvenile
		Murder	0	0	0	0
Offense Overview		Negligent Manslaughter	0	0	1	0
 Offense total 	974	Rape	9	1	2	0
 % change from 2014 	2.1	Robbery	0	0	0	0
 # of cleared offenses 	354	Aggravated Assault	35	29	25	0
 Percent cleared 	36.3	Burglary	151	10	7	0
		Larceny	202	10	6	3
 Group "A" Crime Rate 		Motor Vehicle Theft	35	5	0	0
per 100,000 population	3131.8	Arson	1	0	0	0
		Simple Assault	137	76	63	3
 Summary based reportir 	g	Intimidation	5	2	1	0
crime rate per 100,000		Bribery	0	0	0	0
population is calculated		Counterfeiting/Forgery	0	0	0	0
for other state crime		Vandalism	70	12	7	2
comparisons only.	1392.3	Drug/Narcotics	140	125	131	1
		Drug Equipment	58	49	12	3
		Embezzlement	0	0	0	0
		Extortion/Blackmail	0	0	0	0
Arrest Overview		Fraud	50	1	0	0
 Arrest total 	740	Gambling	0	0	0	0
 % change from 2014 	-23.6	Kidnapping	1	1	1	0
 Adult arrest total 	716	Pornography	1	1	0	0
 Juvenile arrest total 	24	Prostitution	0	0	0	0
		Sodomy	0	0	0	0
 Arrest Rate per 		Sexual Assault w/Object		4	0	0
100,000 population	2379.4	Fondling	28	5	5	0
		Incest	0	0	0	0
		Statutory Rape	4	1	0	0
		Stolen Property	11	8	10	0
		Weapon Law Violation	31	14	2	0
		Total Group "A"	974	354	273	12





Total Arrests - 5 year trend




	Arrests		
Group "B" Arrests	Adult	Juvenile	
Bad Checks	1	0	
Curfew/Vagrancy	0	0	
Disorderly Conduct	5	0	
DUI	68	1	
Drunkenness	2	0	
Family Offense-nonviolent	2	0	
Liquor Law Violation	9	4	
Peeping Tom	0	0	
Runaways	0	0	
Trespass	12	0	
All Other Offenses	344	7	
Total Group "B"	443	12	

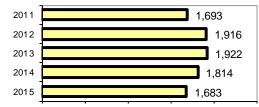
Bonner County Total

	-		Offe	nses	Arre	ests
		Group "A" Offenses	# Reported	# Cleared	Adult	Juvenile
		Murder	0	0	0	0
Offense Overview		Negligent Manslaughter	0	0	1	0
 Offense total 	1,940	Rape	9	1	3	0
 % change from 2014 	3.9	Robbery	2	1	1	0
 # of cleared offenses 	869	Aggravated Assault	43	37	39	1
 Percent cleared 	44.8	Burglary	208	27	20	12
		Larceny	522	125	68	38
 Group "A" Crime Rate 		Motor Vehicle Theft	44	6	0	0
per 100,000 population	4635.7	Arson	1	0	0	0
		Simple Assault	312	201	119	23
 Summary based reportir 	ng	Intimidation	12	7	4	0
crime rate per 100,000		Bribery	0	0	0	0
population is calculated		Counterfeiting/Forgery	5	1	0	0
for other state crime		Vandalism	176	32	21	6
comparisons only.	1980.9	Drug/Narcotics	276	246	230	33
		Drug Equipment	152	134	30	11
		Embezzlement	0	0	0	0
		Extortion/Blackmail	0	0	0	0
Arrest Overview		Fraud	73	1	0	0
 Arrest total 	1,683	Gambling	0	0	0	0
 % change from 2014 	-7.2	Kidnapping	1	1	1	0
 Adult arrest total 	1,465	Pornography	1	1	0	0
 Juvenile arrest total 	218	Prostitution	0	0	0	0
		Sodomy	0	0	0	0
 Arrest Rate per 		Sexual Assault w/Object	5	4	0	0
100,000 population	4021.6	Fondling	38	12	10	0
		Incest	0	0	0	0
		Statutory Rape	4	1	0	0
		Stolen Property	13	8	18	2 2
		Weapon Law Violation	43	23	4	
		Total Group "A"	1,940	869	569	128

Total Offenses - 5 year trend



Total Arrests - 5 year trend



	Arrests		
Group "B" Arrests	Adult	Juvenile	
Bad Checks	1	0	
Curfew/Vagrancy	0	1	
Disorderly Conduct	13	1	
DUI	161	1	
Drunkenness	5	6	
Family Offense-nonviolent	6	0	
Liquor Law Violation	33	26	
Peeping Tom	0	0	
Runaways	0	0	
Trespass	30	1	
All Other Offenses	647	54	
Total Group "B"	896	90	