Agency 2015 Crime Report

Bonners Ferry Police Department

Population:
County: Bo

2,475 Boundary

\sim	ce _			^ -				
U	пе	ns	еı	U١	/e	ΓVI	e۷	v

Offense total	139
% change from 2014	-29.8
# of cleared offenses	114
 Percent cleared 	82.0

- Group "A" Crime Rate per 100,000 population 5616.2
- Summary based reporting crime rate per 100,000 population is calculated for other state crime comparisons only.

Arrest Overview

 Arrest total 	145
% change from 2014	-26.0
 Adult arrest total 	141
 Juvenile arrest total 	4

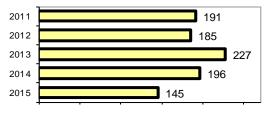
Arrest Rate per 100,000 population 5858.6

	Offenses		Arre	Arrests	
Group "A" Offenses	# Reported	# Cleared	Adult	Juvenile	
Murder	0	0	0	0	
Negligent Manslaughter	0	0	0	0	
Rape	0	0	0	0	
Robbery	0	0	0	0	
Aggravated Assault	0	0	0	0	
Burglary	8	1	1	0	
Larceny	35	24	22	2	
Motor Vehicle Theft	1	1	1	0	
Arson	0	0	0	0	
Simple Assault	15	15	15	0	
Intimidation	0	0	0	0	
Bribery	0	0	0	0	
Counterfeiting/Forgery	1	0	0	0	
Vandalism	8	2	1	0	
Drug/Narcotics	39	39	39	2	
Drug Equipment	32	32	3	0	
Embezzlement	0	0	0	0	
Extortion/Blackmail	0	0	0	0	
Fraud	0	0	0	0	
Gambling	0	0	0	0	
Kidnapping	0	0	0	0	
Pornography	0	0	0	0	
Prostitution	0	0	0	0	
Sodomy	0	0	0	0	
Sexual Assault w/Object	0	0	0	0	
Fondling	0	0	0	0	
Incest	0	0	0	0	
Statutory Rape	0	0	0	0	
Stolen Property	0	0	0	0	
Weapon Law Violation	0	0	0	0	
Total Group "A"	139	114	82	4	

Total Offenses - 5 year trend



Total Arrests - 5 year trend



	Arı	rests
Group "B" Arrests	Adult	Juvenile
Bad Checks	0	0
Curfew/Vagrancy	0	0
Disorderly Conduct	0	0
DUI	7	0
Drunkenness	0	0
Family Offense-nonviolent	0	0
Liquor Law Violation	0	0
Peeping Tom	0	0
Runaways	0	0
Trespass	0	0
All Other Offenses	52	0
Total Group "B"	59	0

Agency/County Information

page 123

Agency 2015 Crime Report

Boundary County Sheriff

Population: 8,521 County: Boundary

Offense Overview	
 Offense total 	171
% change from 2014	20.4

% change from 2014# of cleared offensesPercent cleared29.2

• Group "A" Crime Rate per 100,000 population 2006.8

 Summary based reporting crime rate per 100,000 population is calculated for other state crime comparisons only.

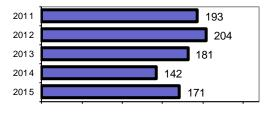
Arrest Overview

52
-7.1
50
2

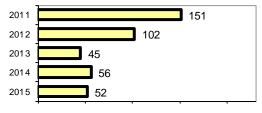
• Arrest Rate per 100,000 population 610.3

	Offenses		Arrests	
Group "A" Offenses	# Reported	# Cleared	Adult	Juvenile
Murder	2	2	2	0
Negligent Manslaughter	0	0	0	0
Rape	3	1	1	0
Robbery	0	0	0	0
Aggravated Assault	2	2	1	0
Burglary	47	2	2	0
Larceny	35	0	0	0
Motor Vehicle Theft	6	1	1	0
Arson	0	0	0	0
Simple Assault	16	12	5	1
Intimidation	0	0	0	0
Bribery	0	0	0	0
Counterfeiting/Forgery	0	0	0	0
Vandalism	27	2	1	0
Drug/Narcotics	15	15	15	0
Drug Equipment	13	12	0	0
Embezzlement	0	0	0	0
Extortion/Blackmail	0	0	0	0
Fraud	2	0	0	0
Gambling	0	0	0	0
Kidnapping	0	0	0	0
Pornography	0	0	0	0
Prostitution	0	0	0	0
Sodomy	0	0	0	0
Sexual Assault w/Object	0	0	0	0
Fondling	0	0	0	0
Incest	0	0	0	0
Statutory Rape	3	1	1	0
Stolen Property	0	0	0	0
Weapon Law Violation	0	0	0	0
Total Group "A"	171	50	29	1

Total Offenses - 5 year trend



Total Arrests - 5 year trend



	Arrests	
Group "B" Arrests	Adult	Juvenile
Bad Checks	0	0
Curfew/Vagrancy	0	0
Disorderly Conduct	0	0
DUI	16	0
Drunkenness	1	0
Family Offense-nonviolent	0	0
Liquor Law Violation	3	1
Peeping Tom	0	0
Runaways	0	0
Trespass	0	0
All Other Offenses	1	0
Total Group "B"	21	1

Agency/County Information

page 124

2015 Crime In Idaho

Agency 2015 Crime Report

Boundary County Total

Population: 10,996 County: Boundary

Offense	Overview
---------	----------

Offense total	310
% change from 2014	-8.8
# of cleared offenses	164
 Percent cleared 	52.9

- Group "A" Crime Rate per 100,000 population 2819.2
- Summary based reporting crime rate per 100,000 population is calculated for other state crime comparisons only.

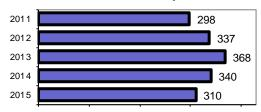
Arrest Overview

Arrest total	197
% change from 2014	-21.8
 Adult arrest total 	191
 Juvenile arrest total 	6

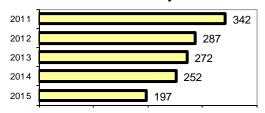
Arrest Rate per 100,000 population 1791.6

	Offenses		Arrests	
Group "A" Offenses	# Reported	# Cleared	Adult	Juvenile
Murder	2	2	2	0
Negligent Manslaughter	0	0	0	0
Rape	3	1	1	0
Robbery	0	0	0	0
Aggravated Assault	2	2	1	0
Burglary	55	3	3	0
Larceny	70	24	22	2
Motor Vehicle Theft	7	2	2	0
Arson	0	0	0	0
Simple Assault	31	27	20	1
Intimidation	0	0	0	0
Bribery	0	0	0	0
Counterfeiting/Forgery	1	0	0	0
Vandalism	35	4	2	0
Drug/Narcotics	54	54	54	2
Drug Equipment	45	44	3	0
Embezzlement	0	0	0	0
Extortion/Blackmail	0	0	0	0
Fraud	2	0	0	0
Gambling	0	0	0	0
Kidnapping	0	0	0	0
Pornography	0	0	0	0
Prostitution	0	0	0	0
Sodomy	0	0	0	0
Sexual Assault w/Object	0	0	0	0
Fondling	0	0	0	0
Incest	0	0	0	0
Statutory Rape	3	1	1	0
Stolen Property	0	0	0	0
Weapon Law Violation	0	0	0	0
Total Group "A"	310	164	111	5

Total Offenses - 5 year trend



Total Arrests - 5 year trend



	Arrests		
Group "B" Arrests	Adult	Juvenile	
Bad Checks	0	0	
Curfew/Vagrancy	0	0	
Disorderly Conduct	0	0	
DUI	23	0	
Drunkenness	1	0	
Family Offense-nonviolent	0	0	
Liquor Law Violation	3	1	
Peeping Tom	0	0	
Runaways	0	0	
Trespass	0	0	
All Other Offenses	53	0	
Total Group "B"	80	1	

Agency/County Information

page 125