## Caldwell Police Department

Po

opulation:	51,206
County:	Canyon

#### Offense Overview

<ul> <li>Offense total</li> </ul>	2,730
<ul><li>% change from 2014</li></ul>	-20.3
<ul><li># of cleared offenses</li></ul>	1,703
<ul> <li>Percent cleared</li> </ul>	62 4

- Group "A" Crime Rate per 100,000 population 5331.4
- Summary based reporting crime rate per 100,000 population is calculated for other state crime comparisons only. 1976.3

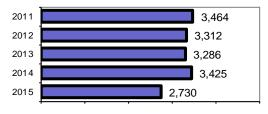
#### **Arrest Overview**

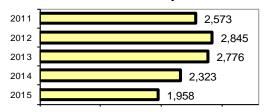
<ul> <li>Arrest total</li> </ul>	1,958
<ul><li>% change from 2014</li></ul>	-15.7
<ul> <li>Adult arrest total</li> </ul>	1,624
<ul> <li>Juvenile arrest total</li> </ul>	334

• Arrest Rate per 100,000 population 3823.8

	Offenses		Arre	ests
Group "A" Offenses	# Reported	# Cleared	Adult	Juvenile
Murder	0	0	0	0
Negligent Manslaughter	0	0	0	0
Rape	3	3	1	0
Robbery	10	5	5	0
Aggravated Assault	80	68	45	3
Burglary	165	34	32	11
Larceny	652	289	272	69
Motor Vehicle Theft	97	28	1	4
Arson	5	1	0	2
Simple Assault	334	288	143	29
Intimidation	19	16	3	2
Bribery	1	1	1	0
Counterfeiting/Forgery	23	4	2	0
Vandalism	325	92	13	39
Drug/Narcotics	364	345	218	23
Drug Equipment	446	428	274	27
Embezzlement	6	0	0	0
Extortion/Blackmail	1	0	0	0
Fraud	86	21	3	1
Gambling	0	0	0	0
Kidnapping	3	2	2	0
Pornography	2	0	0	0
Prostitution	2	2	1	0
Sodomy	0	0	0	0
Sexual Assault w/Object	3	2	0	1
Fondling	13	8	2	2
Incest	0	0	0	0
Statutory Rape	0	0	0	0
Stolen Property	31	14	5	0
Weapon Law Violation	59	52	11	8
Total Group "A"	2,730	1,703	1,034	221

#### Total Offenses - 5 year trend





	Arrests		
Group "B" Arrests	Adult	Juvenile	
Bad Checks	0	0	
Curfew/Vagrancy	0	13	
Disorderly Conduct	143	21	
DUI	215	3	
Drunkenness	31	17	
Family Offense-nonviolent	56	1	
Liquor Law Violation	8	0	
Peeping Tom	0	0	
Runaways	0	40	
Trespass	12	3	
All Other Offenses	125	15	
Total Group "B"	590	113	

page 128

# Nampa Police Department

Population: 89,875 County: Canyon

Offense Overview     Offense total     % change from 2014     # of cleared offenses     Percent cleared	6,350 <b>14.5</b> 2,903 45.7
Group "A" Crime Rate per 100,000 population	7065.4

 Summary based reporting crime rate per 100,000 population is calculated for other state crime comparisons only. 3372.5

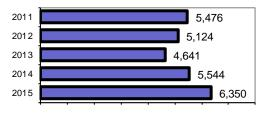
#### **Arrest Overview**


<ul> <li>Arrest total</li> </ul>	3,841
<ul><li>% change from 2014</li></ul>	-0.7
<ul> <li>Adult arrest total</li> </ul>	2,955
<ul> <li>Juvenile arrest total</li> </ul>	886

Arrest Rate per 100,000 population 4273.7

	Offenses		Arre	ests
Group "A" Offenses	# Reported	# Cleared	Adult	Juvenile
Murder	6	4	2	0
Negligent Manslaughter	0	0	0	0
Rape	67	13	1	0
Robbery	13	10	11	4
Aggravated Assault	217	151	76	12
Burglary	486	74	83	28
Larceny	1,955	618	491	168
Motor Vehicle Theft	262	52	9	15
Arson	25	4	3	1
Simple Assault	823	645	255	86
Intimidation	90	41	8	0
Bribery	0	0	0	0
Counterfeiting/Forgery	58	22	7	0
Vandalism	753	146	49	30
Drug/Narcotics	497	434	333	66
Drug Equipment	512	476	156	41
Embezzlement	3	1	0	0
Extortion/Blackmail	1	1	0	0
Fraud	253	39	5	1
Gambling	0	0	0	0
Kidnapping	16	12	10	0
Pornography	25	11	2	2
Prostitution	0	0	1	0
Sodomy	12	5	0	0
Sexual Assault w/Object	5	1	2	0
Fondling	114	41	17	4
Incest	0	0	0	0
Statutory Rape	16	11	0	0
Stolen Property	46	22	9	0
Weapon Law Violation	95	69	20	20
Total Group "A"	6,350	2,903	1,550	478

#### Total Offenses - 5 year trend





	Arrests		
Group "B" Arrests	Adult	Juvenile	
Bad Checks	4	0	
Curfew/Vagrancy	0	60	
Disorderly Conduct	157	32	
DUI	332	3	
Drunkenness	9	0	
Family Offense-nonviolent	117	0	
Liquor Law Violation	26	17	
Peeping Tom	0	0	
Runaways	0	220	
Trespass	29	7	
All Other Offenses	731	69	
Total Group "B"	1,405	408	

Agency/County Information

page 129

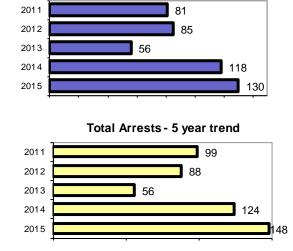
2015 Crime In Idaho

## Parma Police Department

Population: 2,086 County: Canyon

			Offe	nses	Arre	ests
		Group "A" Offenses	# Reported	# Cleared	Adult	Juvenile
		Murder	0	0	0	0
Offense Overview		Negligent Manslaughter	0	0	0	0
<ul> <li>Offense total</li> </ul>	130	Rape	0	0	0	0
<ul><li>% change from 2014</li></ul>	10.2	Robbery	1	1	2	0
<ul><li># of cleared offenses</li></ul>	111	Aggravated Assault	5	5	5	0
<ul> <li>Percent cleared</li> </ul>	85.4	Burglary	7	1	1	0
		Larceny	8	2	4	0
<ul> <li>Group "A" Crime Rate</li> </ul>		Motor Vehicle Theft	4	1	1	0
per 100,000 population	6232.0	Arson	0	0	0	0
		Simple Assault	12	11	13	0
<ul> <li>Summary based reportir</li> </ul>	ng	Intimidation	1	1	1	0
crime rate per 100,000		Bribery	0	0	0	0
population is calculated		Counterfeiting/Forgery	1	1	0	0
for other state crime		Vandalism	10	8	6	0
comparisons only.	1198.5	Drug/Narcotics	31	31	30	3
		Drug Equipment	38	38	13	0
		Embezzlement	0	0	0	0
		Extortion/Blackmail	0	0	0	0
Arrest Overview		Fraud	3	2	2	0
<ul> <li>Arrest total</li> </ul>	148	Gambling	0	0	0	0
<ul><li>% change from 2014</li></ul>	19.4	Kidnapping	0	0	0	0
<ul> <li>Adult arrest total</li> </ul>	141	Pornography	0	0	0	0
<ul> <li>Juvenile arrest total</li> </ul>	7	Prostitution	0	0	0	0
		Sodomy	0	0	0	0
<ul> <li>Arrest Rate per</li> </ul>		Sexual Assault w/Object	0	0	0	0
100,000 population	7094.9	Fondling	1	1	0	1
		Incest	0	0	0	0
		Statutory Rape	1	1	1	0
		Stolen Property	3	3	2	0
		Weapon Law Violation	4	4	1	0
		Total Group "A"	130	111	82	4

#### Total Offenses - 5 year trend



	Arrests		
Group "B" Arrests	Adult	Juvenile	
Bad Checks	1	0	
Curfew/Vagrancy	0	0	
Disorderly Conduct	14	1	
DUI	28	1	
Drunkenness	2	0	
Family Offense-nonviolent	7	0	
Liquor Law Violation	2	1	
Peeping Tom	1	0	
Runaways	0	0	
Trespass	2	0	
All Other Offenses	2	0	
Total Group "B"	59	3	

Agency/County Information

page 130

2015 Crime In Idaho

## Wilder Police Department

Population:
County:

1,613 Canyon

#### Offense Overview

- Offense total 81
  % change from 2014 -2.4
  # of cleared offenses 47
  Percent cleared 58.0
- Group "A" Crime Rate per 100,000 population 5021.7
- Summary based reporting crime rate per 100,000 population is calculated for other state crime comparisons only. 1301.9

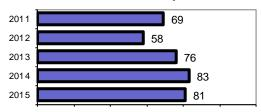
#### **Arrest Overview**

78
16.4
66
12

Arrest Rate per 100,000 population 4835.7

	Offenses		Arrests	
Group "A" Offenses	# Reported	# Cleared	Adult	Juvenile
Murder	0	0	0	0
Negligent Manslaughter	0	0	0	0
Rape	0	0	0	0
Robbery	0	0	0	0
Aggravated Assault	3	1	1	0
Burglary	8	1	0	0
Larceny	9	2	1	1
Motor Vehicle Theft	1	0	0	0
Arson	0	0	0	0
Simple Assault	10	5	4	0
Intimidation	2	1	0	0
Bribery	0	0	0	0
Counterfeiting/Forgery	0	0	0	0
Vandalism	5	0	0	0
Drug/Narcotics	19	17	7	1
Drug Equipment	17	17	13	1
Embezzlement	0	0	0	0
Extortion/Blackmail	0	0	0	0
Fraud	2	0	0	0
Gambling	0	0	0	0
Kidnapping	0	0	0	0
Pornography	0	0	0	0
Prostitution	0	0	0	0
Sodomy	0	0	0	0
Sexual Assault w/Object	0	0	0	0
Fondling	1	0	0	0
Incest	0	0	0	0
Statutory Rape	0	0	0	0
Stolen Property	1	0	0	0
Weapon Law Violation	3	3	0	1
Total Group "A"	81	47	26	4

#### Total Offenses - 5 year trend





	Arrests		
Group "B" Arrests	Adult	Juvenile	
Bad Checks	0	0	
Curfew/Vagrancy	0	0	
Disorderly Conduct	8	1	
DUI	23	3	
Drunkenness	2	1	
Family Offense-nonviolent	2	0	
Liquor Law Violation	1	0	
Peeping Tom	0	0	
Runaways	0	1	
Trespass	2	0	
All Other Offenses	2	2	
Total Group "B"	40	8	

Agency/County Information

page 131

## Canyon County Sheriff

Population: 62,440 County: Canyon

Offense total	1,582
% change from 2014	3.1

Offense Overview

% change from 2014# of cleared offensesPercent cleared49.1

• Group "A" Crime Rate per 100,000 population 2533.6

 Summary based reporting crime rate per 100,000 population is calculated for other state crime comparisons only. 1066.6

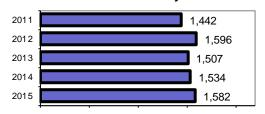
#### **Arrest Overview**

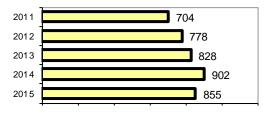
Arrest total	855
<ul><li>% change from 2014</li></ul>	-5.2
<ul> <li>Adult arrest total</li> </ul>	712
<ul> <li>Juvenile arrest total</li> </ul>	143

• Arrest Rate per 100,000 population 1369.3

	Offe	nses	Arre	ests
Group "A" Offenses	# Reported	# Cleared	Adult	Juvenile
Murder	1	0	0	0
Negligent Manslaughter	0	0	0	0
Rape	15	7	0	0
Robbery	1	1	1	1
Aggravated Assault	72	61	44	2
Burglary	223	45	26	8
Larceny	254	39	20	15
Motor Vehicle Theft	98	13	3	2
Arson	2	2	1	1
Simple Assault	223	188	77	12
Intimidation	32	23	9	0
Bribery	0	0	0	0
Counterfeiting/Forgery	12	5	1	1
Vandalism	143	27	9	5
Drug/Narcotics	179	167	127	16
Drug Equipment	151	146	45	10
Embezzlement	0	0	0	0
Extortion/Blackmail	0	0	0	0
Fraud	103	9	1	0
Gambling	0	0	0	0
Kidnapping	5	3	0	0
Pornography	2	0	0	0
Prostitution	0	0	0	0
Sodomy	2	2	0	0
Sexual Assault w/Object	2	1	1	0
Fondling	36	20	2	2
Incest	0	0	0	0
Statutory Rape	0	0	0	0
Stolen Property	13	9	9	1
Weapon Law Violation	13	9	8	0
Total Group "A"	1,582	777	384	76

#### Total Offenses - 5 year trend





	Arrests	
Group "B" Arrests	Adult	Juvenile
Bad Checks	0	0
Curfew/Vagrancy	0	1
Disorderly Conduct	10	1
DUI	161	0
Drunkenness	5	9
Family Offense-nonviolent	36	0
Liquor Law Violation	6	1
Peeping Tom	0	0
Runaways	0	13
Trespass	8	4
All Other Offenses	102	38
Total Group "B"	328	67

Agency/County Information

page 132

## Canyon County Total

Population: 207,220 County: Canyon

Offense Overview	
<ul> <li>Offense total</li> </ul>	10,873
<ul><li>% change from 2014</li></ul>	1.6
<ul><li># of cleared offenses</li></ul>	5,541
<ul> <li>Percent cleared</li> </ul>	51.0
Group "A" Crime Rate per 100,000 population	5247.1

•	Summary based reporting	J
	crime rate per 100,000	
	population is calculated	
	for other state crime	
	comparisons only.	2294.7

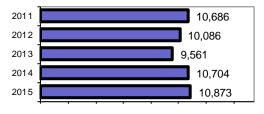
#### **Arrest Overview**

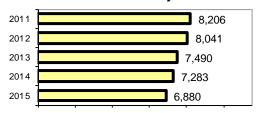
6,880
-5.5
5,498
1,382

Arrest Rate per 100,000 population 3320.1

	Offenses		Arrests	
Group "A" Offenses	# Reported	# Cleared	Adult	Juvenile
Murder	7	4	2	0
Negligent Manslaughter	0	0	0	0
Rape	85	23	2	0
Robbery	25	17	19	5
Aggravated Assault	377	286	171	17
Burglary	889	155	142	47
Larceny	2,878	950	788	253
Motor Vehicle Theft	462	94	14	21
Arson	32	7	4	4
Simple Assault	1,402	1,137	492	127
Intimidation	144	82	21	2
Bribery	1	1	1	0
Counterfeiting/Forgery	94	32	10	1
Vandalism	1,236	273	77	74
Drug/Narcotics	1,090	994	715	109
Drug Equipment	1,164	1,105	501	79
Embezzlement	9	1	0	0
Extortion/Blackmail	2	1	0	0
Fraud	447	71	11	2
Gambling	0	0	0	0
Kidnapping	24	17	12	0
Pornography	29	11	2	2
Prostitution	2	2	2	0
Sodomy	14	7	0	0
Sexual Assault w/Object	10	4	3	1
Fondling	165	70	21	9
Incest	0	0	0	0
Statutory Rape	17	12	1	0
Stolen Property	94	48	25	1
Weapon Law Violation	174	137	40	29
Total Group "A"	10,873	5,541	3,076	783

#### Total Offenses - 5 year trend





	Arrests		
Group "B" Arrests	Adult	Juvenile	
Bad Checks	5	0	
Curfew/Vagrancy	0	74	
Disorderly Conduct	332	56	
DUI	759	10	
Drunkenness	49	27	
Family Offense-nonviolent	218	1	
Liquor Law Violation	43	19	
Peeping Tom	1	0	
Runaways	0	274	
Trespass	53	14	
All Other Offenses	962	124	
Total Group "B"	2,422	599	

Agency/County Information

page 133