Agency 2015 Crime Report

Orofino Police Department

Population: County: 3,111 Clearwater

Offense Overview	
 Offense total 	158

% change from 2014# of cleared offensesPercent cleared42.4

• Group "A" Crime Rate per 100,000 population 5078.8

 Summary based reporting crime rate per 100,000 population is calculated for other state crime comparisons only. 2668.0

Arrest Overview

Arrest total	100
% change from 2014	23.5
 Adult arrest total 	75
 Juvenile arrest total 	25

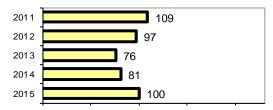
Arrest Rate per 100,000 population 3214.4

	Offenses		Arre	ests
Group "A" Offenses	# Reported	# Cleared	Adult	Juvenile
Murder	0	0	0	0
Negligent Manslaughter	0	0	0	0
Rape	0	0	0	0
Robbery	1	1	1	0
Aggravated Assault	4	4	4	1
Burglary	20	5	2	0
Larceny	52	12	8	2
Motor Vehicle Theft	6	1	0	0
Arson	0	0	0	0
Simple Assault	16	15	11	1
Intimidation	7	4	1	0
Bribery	0	0	0	0
Counterfeiting/Forgery	0	0	0	0
Vandalism	26	5	0	4
Drug/Narcotics	7	7	5	0
Drug Equipment	5	5	3	0
Embezzlement	1	1	1	0
Extortion/Blackmail	0	0	0	0
Fraud	7	3	2	0
Gambling	0	0	0	0
Kidnapping	1	1	0	0
Pornography	0	0	0	0
Prostitution	0	0	0	0
Sodomy	0	0	0	0
Sexual Assault w/Object	0	0	0	0
Fondling	0	0	1	0
Incest	0	0	0	0
Statutory Rape	0	0	0	0
Stolen Property	3	1	0	1
Weapon Law Violation	2	2	0	2
Total Group "A"	158	67	39	11

Total Offenses - 5 year trend



Total Arrests - 5 year trend



	Arrests	
Group "B" Arrests	Adult	Juvenile
Bad Checks	1	0
Curfew/Vagrancy	0	0
Disorderly Conduct	8	0
DUI	6	0
Drunkenness	0	0
Family Offense-nonviolent	0	0
Liquor Law Violation	2	0
Peeping Tom	0	0
Runaways	0	1
Trespass	0	1
All Other Offenses	19	12
Total Group "B"	36	14

Agency 2015 Crime Report

Clearwater County Sheriff

Population: 5,940 County: Clearwater

	verview

 Offense total 	334
% change from 2014	-4.8
# of cleared offenses	132
 Percent cleared 	39.5

- Group "A" Crime Rate per 100,000 population 5622.9
- Summary based reporting crime rate per 100,000 population is calculated for other state crime comparisons only.

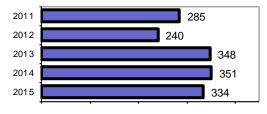
Arrest Overview

 Arrest total 	217
% change from 2014	40.0
 Adult arrest total 	200
 Juvenile arrest total 	17

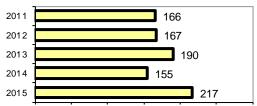
Arrest Rate per 100,000 population 3653.2

	Offenses		Arre	ests
Group "A" Offenses	# Reported	# Cleared	Adult	Juvenile
Murder	0	0	0	0
Negligent Manslaughter	0	0	0	0
Rape	0	0	0	0
Robbery	0	0	0	0
Aggravated Assault	16	11	6	0
Burglary	17	3	3	0
Larceny	75	7	6	1
Motor Vehicle Theft	5	1	0	0
Arson	0	0	0	0
Simple Assault	47	35	23	0
Intimidation	47	9	1	0
Bribery	0	0	0	0
Counterfeiting/Forgery	0	0	0	0
Vandalism	39	6	4	1
Drug/Narcotics	30	25	17	1
Drug Equipment	39	33	19	1
Embezzlement	0	0	0	0
Extortion/Blackmail	0	0	0	0
Fraud	10	0	0	0
Gambling	0	0	0	0
Kidnapping	0	0	0	0
Pornography	0	0	0	0
Prostitution	0	0	0	0
Sodomy	0	0	0	0
Sexual Assault w/Object	0	0	0	0
Fondling	7	0	0	0
Incest	0	0	0	0
Statutory Rape	0	0	0	0
Stolen Property	1	1	1	0
Weapon Law Violation	1	1	0	0
Total Group "A"	334	132	80	4

Total Offenses - 5 year trend



Total Arrests - 5 year trend



	Arrests		
Group "B" Arrests	Adult	Juvenile	
Bad Checks	0	0	
Curfew/Vagrancy	0	0	
Disorderly Conduct	3	0	
DUI	14	0	
Drunkenness	1	0	
Family Offense-nonviolent	5	0	
Liquor Law Violation	21	10	
Peeping Tom	0	0	
Runaways	0	0	
Trespass	6	0	
All Other Offenses	70	3	
Total Group "B"	120	13	

Agency/County Information

page 140

2015 Crime In Idaho

Agency 2015 Crime Report

Clearwater County Total

Population: 9,051 County: Clearwater

Offense Overview	
 Offense total 	492
% change from 2014	1.9
# of cleared offenses	199
 Percent cleared 	40.4

- Group "A" Crime Rate per 100,000 population 5435.9
- Summary based reporting crime rate per 100,000 population is calculated for other state crime comparisons only. 2165.5

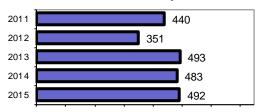
Arrest Overview

34.3
275
42

Arrest Rate per 100,000 population 3502.4

	Offe	nses	Arre	ests
Group "A" Offenses	# Reported	# Cleared	Adult	Juvenile
Murder	0	0	0	0
Negligent Manslaughter	0	0	0	0
Rape	0	0	0	0
Robbery	1	1	1	0
Aggravated Assault	20	15	10	1
Burglary	37	8	5	0
Larceny	127	19	14	3
Motor Vehicle Theft	11	2	0	0
Arson	0	0	0	0
Simple Assault	63	50	34	1
Intimidation	54	13	2	0
Bribery	0	0	0	0
Counterfeiting/Forgery	0	0	0	0
Vandalism	65	11	4	5
Drug/Narcotics	37	32	22	1
Drug Equipment	44	38	22	1
Embezzlement	1	1	1	0
Extortion/Blackmail	0	0	0	0
Fraud	17	3	2	0
Gambling	0	0	0	0
Kidnapping	1	1	0	0
Pornography	0	0	0	0
Prostitution	0	0	0	0
Sodomy	0	0	0	0
Sexual Assault w/Object	0	0	0	0
Fondling	7	0	1	0
Incest	0	0	0	0
Statutory Rape	0	0	0	0
Stolen Property	4	2	1	1
Weapon Law Violation	3	3	0	2
Total Group "A"	492	199	119	15

Total Offenses - 5 year trend



Total Arrests - 5 year trend



	Arrests	
Group "B" Arrests	Adult	Juvenile
Bad Checks	1	0
Curfew/Vagrancy	0	0
Disorderly Conduct	11	0
DUI	20	0
Drunkenness	1	0
Family Offense-nonviolent	5	0
Liquor Law Violation	23	10
Peeping Tom	0	0
Runaways	0	1
Trespass	6	1
All Other Offenses	89	15
Total Group "B"	156	27

Agency/County Information

page 141

2015 Crime In Idaho