# Crimes Against Society



#### Statewide Profile

Data counts represent each offense within a reported crime incident.

#### **Crimes Against Society**

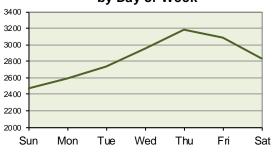
Offenses Reported 19,880 Change from 2014 9.8% Rate per 100,000\* 1,160.2 Total Arrests 11,550 "Crimes Against Society" represent society's prohibition against engaging in certain types of activity. For reporting purposes under the UCR/NIBRS rules and guidelines, all victims of crimes against society are classified as "society" victims. Individual data on persons directly and/or indirectly affected by a crime against society, such as pornography, are not collected.

Society Crime Locations
"Top Five"
Highway/Road
Residence
Parking Lot/Garage
School
Hotel/Motel

#### Crimes Against Society Category

<u>Offenses</u>	<b>Distribution</b>
Drug/Narcotic Violation	49.4
Drug Equipment Violation	44.2
Weapon Law Violations	5.1
Pornography/Obscene Material	1.0
Prostitution Offenses	0.2
Gambling Offenses	0.0

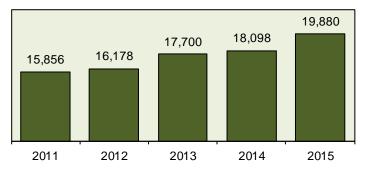
# Crimes Against Society by Day of Week



#### Type of Criminal Activity

<b>71</b>	,
<u>Activity</u>	<b>Distribution</b>
Possessing/Concealing	93.2
Using/Consuming	18.5
Distributing/Selling	4.8
Transporting/Importing	2.0
Buying/Receiving	0.6
Operating/Promoting	0.4
Cultivation/Manufacturing	0.3
Exploiting Children	0.3
(	

# Total Crimes Against Society 5 Year Trend



Most frequent month of crime occurrence was March; least frequent was June.

68.4% of society crime incidents indicated suspect(s) used alcohol and/or drugs during commission of crime.

## **Drug/Narcotic Violations**


#### Definition

- The unlawful cultivation, manufacture, distribution, sale, purchase, use, possession, transportation, or importation of any controlled drug or narcotic substance -

otic Viol	ations
eported	9,829
n 2014	9.3%
0,000*	573.6
S	8,325
	eported n 2014 0,000*

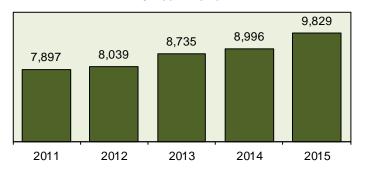
62.7% of drug/narcotic violation incidents indicated suspect(s) used alcohol and/or drugs during commission of crime.

Type of Criminal Ad	ctivity
Activity	Distribution
Possessing/Concealing	90.1
Using/Consuming	19.1
Distributing/Selling	7.6
Transporting/Importing	2.1
Buying/Receiving	0.9
Cultivating/Manufacturing	0.3
Operating/Promoting	0.2
Exploiting Children	0.03



Arrestee Information				
	Adult		Juv	enile
Race White	Male	Female	Male	Female
Black	4,486 156	1,839 18	558 18	189 3
Indian Asian	75 31	53 13	11 3	2
Unknown	551	194	76	26
<u>Ethnicity</u>				
Non Hispanic	3,972 684	1,698 175	463 118	153 33
Hispanic ∖Unknown	643	244	85	34 /

#### Drug/Narcotics Violations 5 Year Trend



10.6% of drug/narcotic arrestees were juveniles.

34.7% of adult drug/narcotic arrestees were 18-24 years of age.

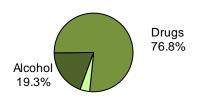
\* Adjusted population base: 1,713,542.

# Usage of Drugs and/or Alcohol

21.1% of the total Group "A" incidents reported in 2015 indicated drug and/or alcohol usage during the commission of a crime.

0.4% decrease from last year's suspected drug and/or alcohol usage during the commission of Group "A" incidents.

#### Drug/Alcohol Usage in 2015



Alcohol & Drugs 3.9%

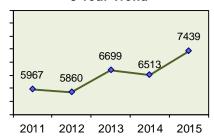
# Reported Group "A" Incidents in which the Offender(s) was Suspected of Using Drugs and/or Alcohol in the Commission of the Crime

	Suspected of	Suspected of	Suspected of Using	Total Incidents of	Suspected
Group "A" Offenses	Using Alcohol	Using Drugs	Drugs and Alcohol	Suspected Usage	Usage %
Murder	1	5	1	7	23.3%
Rape	60	28	8	96	17.9%
Robbery	11	13	0	24	12.5%
Aggravated Assault	399	104	21	524	20.0%
Burglary/B & E	70	84	3	157	2.7%
Larceny/Theft Offenses	191	213	13	417	1.9%
Motor Vehicle Theft	25	32	2	59	3.1%
Arson	8	2	1	11	4.6%
Simple Assault	1,360	217	30	1,607	14.2%
Intimidation	50	17	4	71	5.0%
Bribery	1	0	0	1	33.3%
Counterfeiting/Forgery	1	13	1	15	2.2%
Destruction of Property	215	71	14	300	3.5%
Drug/Narcotic	384	6,421	299	7,104	72.3%
Drug Equipment	321	5,595	248	6,164	70.1%
Embezzlement	2	3	0	5	3.7%
Extortion/Blackmail	0	0	0	0	0.0%
Fraud Offenses	18	31	1	50	1.2%
Gambling Offenses	0	0	0	0	0.0%
Kidnapping/Abduction	10	9	1	20	14.3%
Pornography	3	0	0	3	1.5%
Prostitution	2	8	1	11	32.4%
Sodomy	8	3	1	12	13.6%
Sexual Assault w/Obj.	4	3	1	8	9.6%
Fondling	23	9	2	34	3.9%
Incest	0	1	0	1	7.1%
Statutory Rape	5	6	1	12	10.5%
Stolen Property	20	52	5	77	15.4%
Weapon Law	96	159	14	269	26.4%

# 2015 Drug/Narcotic Violations

# 

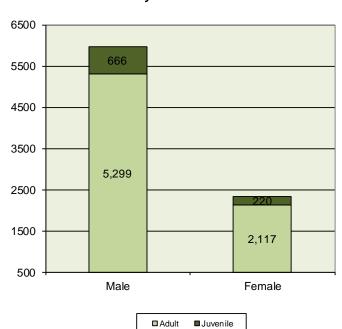
#### Adult Drug/Narcotic Arrests 5 Year Trend



#### Juvenile Drug/Narcotics Arrests 5 Year Trend



# Drug/Narcotic Arrests by Gender in 2015



## Drugs Seized in Idaho

Type of Drug	2015 Measurements	2014 Measurements
"Crack"	439.1 grams	141.9 grams
Cocaine	1.2 lbs	1.3 lbs
Hashish	2277.7 grams	750.9 grams
Heroin	10.9 oz; 8.6 lbs	3.4 oz; 215.2 lbs
Marijuana	773.8 lbs; 6000 plants	2768.5 lbs; 5704 plants
LSD	35.7 grams; 141 du	15.8 grams; 83 du
Amphetamines &		
Methamphetamines	97.9 lbs; 3776.2 du	138.8 lbs; 562.9 du
Morphine	10.3 grams; 347.1 du	3.7 grams; 414.5 du
Opium	21.9 grams; 160.0 du; 13 plants	9.8 grams; 105 du; 15 plants
Barbituates	140.8 du	5 grams; 159 du
Other Hallucinogens	1211.3 grams; 593.8 du	2463.6 grams; 649 du
Other Narcotics	535.3 grams; 7633.1 du	1804.2 grams; 8719.5 du
Other Stimulants	192.3 grams; 332.5 du	132.1 grams; 527 du
Other Depressants	8.7 grams; 829.6 du	47.4 grams; 1485.6 du
Other Drugs	5.2 lbs; 9133.5 du	11.5 lbs; 10,537.3 du
Unknown Drug Type	8.5 lbs; 1821.0 du	6.7 lbs; 1563.8 du

# 2015 Idaho Crimes Against Society

## **Drug Equipment Violations**

#### Definition

-The unlawful manufacture, sale, purchase, possession, or transportation of equipment or devices utilized in preparing and/or using drugs or narcotics -

#### Drug Equipment Violations

Offenses Reported 8,793 Change from 2014 8.6% Rate per 100,000\* 513.1 Total Arrests 2,780 This offense includes the operation of "meth labs." Seized materials used to produce any illegal controlled substance would be classified under drug equipment violation.

	ted Value of ipment Seized
2011	\$63,892
2012	\$105,831
2013	\$67,494
2014	\$78,905
2015	\$109,838,

#### Type of Criminal Activity

<u>Activity</u>	<b>Distribution</b>
Possessing/Concealing	96.6
Using/Consuming	18.2
Transporting/Importing	1.9
Distributing/Selling	1.7
Buying/Receiving	0.3
Operating/Promoting	0.1
Cultivating/Manufacturing	0.05
Exploiting Children	0.02
\	/

70.1% of drug equipment incidents indicated suspect(s) used alcohol and/or drugs during commission of crime.

Arrestee Information				
	Ad	dult	Juv	enile
Race White Black Indian Asian Unknown	Male 1,515 28 18 6 178	Female 595 8 9 5	Male 214 4 7 1 21	Female 87 2 0 1 20
Ethnicity Non Hispanic Hispanic Unknown	1,304 254 187	538 64 70	167 56 24	71 17 22

12.8% of drug equipment arrestees were juveniles.

## **Gambling Offenses**

#### Definition

- Unlawfully bet or wager money or something else of value; assist, promote, or operate a game
of chance for money or some other stakes; possess or transmit wagering information;
manufacture, sell, purchase, possess, or transport gambling equipment, devices, or goods;
or tamper with the outcome of a sporting event or contest to gain a gambling advantage -

## **Gambling Offenses**

Offenses Reported 0
Change from 2014 -100%
Rate per 100,000\* 0.00
Total Arrests 0

#### Gambling Offenses by Category

<u>Classification</u>	Reported
Operating/Promoting/Assisting	. 0
Gambling Equipment	0
Betting/Wagering	0

<sup>\*</sup> Adjusted population base: 1,713,542.

# 2015 Idaho Crimes Against Society

## Pornography/Obscene Material

#### Definition

- The violation of laws or ordinances prohibiting the manufacturing, publishing, sale, purchase, or possession of sexually explicit material, i.e., literature, photographs, etc. -

#### Pornography/Obscene Material

Offenses Reported	204
Change from 2014	51.1%
Rate per 100,000*	11.9
Total Arrests	65
(	

#### Type of Criminal Activity

<u>Activity</u>	<b>Distribution</b>
Possessing/Concealing	38.2
Distributing/Selling	26.0
Exploiting Children	24.0
Cultivating	9.8
Using/Consuming	7.4
Transporting	6.4
Buying/Receiving	3.4
\Operating/Promoting	2.0
_	

#### Arrestee Information

	Adult		Juv	enile
Race White	Male 30	Female 1	Male 16	Female 10
Black	0	0	3	0
Indian	0	0	0	0
Asian	1	0	0	0
Unknown	4	0	0	0
Ethnicity Non Hispanic	26	1	17	9
Hispanic	3	0	2	1
Unknown	6	0	0	0/

23% of pornography/obscene material incidents were classified as computer crime.

## **Prostitution Offense**

#### Definition

- To unlawfully engage in or promote sexual activities for profit -

#### **Prostitution Offenses**

Offenses Reported	34
Change from 2014	13.3%
Rate per 100,000*	2.0
Total Arrests	19
1	

These offenses are categorized under two types of criminal activity: 1) Prostitution, which is to unlawfully engage in sexual relations for profit. 2) Assisting/promoting prostitution, which is defined as to solicit customers or transport persons for prostitution purposes; to own, manage, or operate a dwelling or other establishment for the purpose of providing a place where prostitution is performed; or to otherwise assist or promote prostitution.

Prostitution Offenses by Category

<u>Classification</u>	Reported
Prostitution	30
Assisting/Promote	4

#### Arrestee Information

				,
	Adult		Juvenile	
Race	Male	Female	Male	Female
White	4	9	0	0
Black	0	3	0	0
Indian	0	1	0	0
Asian	1	0	0	0
Unknown	0	1	0	0
Ethnicity				
Non Hispanic	5	13	0	0
Hispanic	0	1	0	0
Unknown	0	0	0	0/
`				

<sup>\*</sup> Adjusted population base: 1,713,542.

## 2015 Idaho Crimes Against Society

## Weapon Law Violations

#### Definition

- The violation of laws or ordinances prohibiting the manufacturing, sale, purchase, transportation, possession, concealment, or use of firearms, cutting instruments, explosives, incendiary devices, or other deadly weapons -

#### **Weapon Law Violations**

Offenses Reported 1020 Change from 2014 21.6% Rate per 100,000\* 59.5 Total Arrests 361

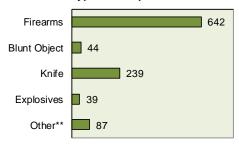
27.4% of weapon law violation arrestees were juveniles.

# Weapon Law Arrests by Age in 2015



62.9% of the weapons identified in weapon law violations were firearms, of which 12.0% were classified as automatic.

#### Weapons Law Violations by Type of Weapon in 2015



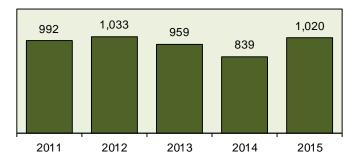
#### Type of Criminal Activity

	1
<u>Activity</u>	<u>Distribution</u>
Possessing/Concealing	80.8
Using/Consuming	18.2
Operating/Promoting	3.7
Transporting/Importing	1.4
Distributing/Selling	0.7
Cultivating/Manufacturing	0.3
Buying/Receiving	0.3
Exploiting Children	0.0

## Arrestee Information

	ale
Race Male Female Male Female White 213 23 77	7
Black 7 1 1	1
Indian 1 0 4	0
Asian 0 0 0	0
Unknown 14 2 7	2
Ethnicity	
Non Hispanic 180 20 67	4
Hispanic 32 3 12	4
Unknown 23 10	2/

# Weapon Law Violations 5 Year Trend



\* Adjusted population base: 1,713,542. \*\* Other excludes personal (hand, fist, feet, etc.) weapon.