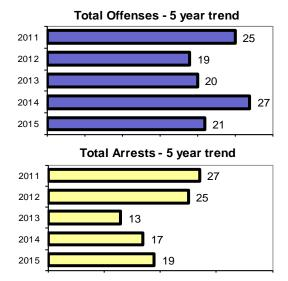
Agency 2015 Crime Report

Challis Police Department

Population: 1,045 County: Custer

| | | | Offenses | | Arrests | |
|--|--------|-------------------------|------------|-----------|---------|----------|
| | | Group "A" Offenses | # Reported | # Cleared | Adult | Juvenile |
| | | Murder | 0 | 0 | 0 | 0 |
| Offense Overview | | Negligent Manslaughter | 0 | 0 | 0 | 0 |
| Offense total | 21 | Rape | 0 | 0 | 0 | 0 |
| % change from 2014 | -22.2 | Robbery | 0 | 0 | 0 | 0 |
| # of cleared offenses | 7 | Aggravated Assault | 2 | 2 | 2 | 0 |
| Percent cleared | 33.3 | Burglary | 2 | 1 | 1 | 0 |
| | | Larceny | 3 | 0 | 0 | 0 |
| Group "A" Crime Rate | | Motor Vehicle Theft | 1 | 0 | 0 | 0 |
| per 100,000 population | 2009.6 | Arson | 0 | 0 | 0 | 0 |
| | | Simple Assault | 7 | 3 | 1 | 0 |
| Summary based reportir | ng | Intimidation | 0 | 0 | 0 | 0 |
| crime rate per 100,000 | | Bribery | 0 | 0 | 0 | 0 |
| population is calculated | | Counterfeiting/Forgery | 0 | 0 | 0 | 0 |
| for other state crime | | Vandalism | 5 | 1 | 1 | 0 |
| comparisons only. | 765.6 | Drug/Narcotics | 1 | 0 | 0 | 0 |
| | | Drug Equipment | 0 | 0 | 0 | 0 |
| | | Embezzlement | 0 | 0 | 0 | 0 |
| | | Extortion/Blackmail | 0 | 0 | 0 | 0 |
| Arrest Overview | | Fraud | 0 | 0 | 0 | 0 |
| Arrest total | 19 | Gambling | 0 | 0 | 0 | 0 |
| % change from 2014 | 11.8 | Kidnapping | 0 | 0 | 0 | 0 |
| Adult arrest total | 19 | Pornography | 0 | 0 | 0 | 0 |
| Juvenile arrest total | 0 | Prostitution | 0 | 0 | 0 | 0 |
| | | Sodomy | 0 | 0 | 0 | 0 |
| Arrest Rate per | | Sexual Assault w/Object | 0 | 0 | 0 | 0 |
| 100,000 population | 1818.2 | Fondling | 0 | 0 | 0 | 0 |
| | | Incest | 0 | 0 | 0 | 0 |
| | | Statutory Rape | 0 | 0 | 0 | 0 |
| | | Stolen Property | 0 | 0 | 0 | 0 |
| | | Weapon Law Violation | 0 | 0 | 0 | 0 |
| | | Total Group "A" | 21 | 7 | 5 | 0 |



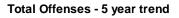
| | Arrests | | |
|---------------------------|---------|----------|--|
| Group "B" Arrests | Adult | Juvenile | |
| Bad Checks | 0 | 0 | |
| Curfew/Vagrancy | 0 | 0 | |
| Disorderly Conduct | 0 | 0 | |
| DUI | 5 | 0 | |
| Drunkenness | 0 | 0 | |
| Family Offense-nonviolent | 0 | 0 | |
| Liquor Law Violation | 0 | 0 | |
| Peeping Tom | 0 | 0 | |
| Runaways | 0 | 0 | |
| Trespass | 3 | 0 | |
| All Other Offenses | 6 | 0 | |
| Total Group "B" | 14 | 0 | |

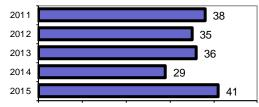
Agency/County Information

Agency 2015 Crime Report

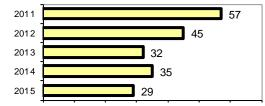
Custer County Sheriff

| | | | Offenses | | Arrests | |
|---|--------|-------------------------|------------|-----------|---------|----------|
| | | Group "A" Offenses | # Reported | # Cleared | Adult | Juvenile |
| | | Murder | 0 | 0 | 0 | 0 |
| Offense Overview | | Negligent Manslaughter | 1 | 1 | 1 | 0 |
| Offense total | 41 | Rape | 0 | 0 | 0 | 0 |
| % change from 2014 | 41.4 | Robbery | 0 | 0 | 0 | 0 |
| # of cleared offenses | 13 | Aggravated Assault | 2 | 2 | 2 | 0 |
| Percent cleared | 31.7 | Burglary | 4 | 1 | 1 | 0 |
| | | Larceny | 19 | 1 | 0 | 0 |
| Group "A" Crime Rate | | Motor Vehicle Theft | 1 | 0 | 0 | 0 |
| per 100,000 population | 1343.8 | Arson | 0 | 0 | 0 | 0 |
| | | Simple Assault | 9 | 5 | 3 | 0 |
| Summary based reporting | g | Intimidation | 0 | 0 | 0 | 0 |
| crime rate per 100,000 | | Bribery | 0 | 0 | 0 | 0 |
| population is calculated | | Counterfeiting/Forgery | 0 | 0 | 0 | 0 |
| for other state crime | | Vandalism | 1 | 0 | 0 | 0 |
| comparisons only. | 852.2 | Drug/Narcotics | 3 | 3 | 3 | 1 |
| | | Drug Equipment | 0 | 0 | 0 | 0 |
| | | Embezzlement | 0 | 0 | 0 | 0 |
| | | Extortion/Blackmail | 0 | 0 | 0 | 0 |
| Arrest Overview | | Fraud | 0 | 0 | 0 | 0 |
| Arrest total | 29 | Gambling | 0 | 0 | 0 | 0 |
| % change from 2014 | -17.1 | Kidnapping | 0 | 0 | 0 | 0 |
| Adult arrest total | 26 | Pornography | 0 | 0 | 0 | 0 |
| Juvenile arrest total | 3 | Prostitution | 0 | 0 | 0 | 0 |
| | | Sodomy | 0 | 0 | 0 | 0 |
| Arrest Rate per | | Sexual Assault w/Object | 0 | 0 | 0 | 0 |
| 100,000 population | 950.5 | Fondling | 1 | 0 | 0 | 0 |
| | | Incest | 0 | 0 | 0 | 0 |
| | | Statutory Rape | 0 | 0 | 0 | 0 |
| | | Stolen Property | 0 | 0 | 0 | 0 |
| | | Weapon Law Violation | 0 | 0 | 0 | 0 |
| | | Total Group "A" | 41 | 13 | 10 | 1 |





Total Arrests - 5 year trend



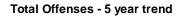
Agency/County Information

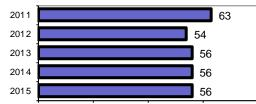
| | Arrests | | |
|---------------------------|---------|----------|--|
| Group "B" Arrests | Adult | Juvenile | |
| Bad Checks | 0 | 0 | |
| Curfew/Vagrancy | 0 | 0 | |
| Disorderly Conduct | 3 | 1 | |
| DUI | 6 | 0 | |
| Drunkenness | 1 | 0 | |
| Family Offense-nonviolent | 0 | 0 | |
| Liquor Law Violation | 0 | 0 | |
| Peeping Tom | 0 | 0 | |
| Runaways | 0 | 0 | |
| Trespass | 2 | 1 | |
| All Other Offenses | 4 | 0 | |
| Total Group "B" | 16 | 2 | |

Agency 2015 Crime Report

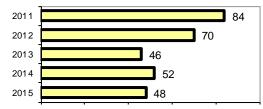
Custer County Total

| 5 | | | 0#0 | Offenses Arrests | | |
|---|-----------|-------------------------|----------------------|------------------|-------|---------------|
| | | Group "A" Offenses | # Reported # Cleared | | Adult | Juvenile |
| | | Murder | # Reported | # Cleared | Auun | Juvernie 0 |
| Offense Overview | | Negligent Manslaughter | 1 | 1 | 1 | 0 |
| Offense total | 62 | 00 | 0 | | | - |
| | 02 0.0 | Rape | 0 | 0 | 0 | 0 |
| % change from 2014 | | Robbery | • | 0 | - | 0 |
| # of cleared offenses | 20 | Aggravated Assault | 4 | 4 | 4 | 0 |
| Percent cleared | 32.3 | Burglary | 6 | 2 | 2 | 0 |
| | | Larceny | 22 | 1 | 0 | 0 |
| Group "A" Crime Rate | | Motor Vehicle Theft | 2 | 0 | 0 | 0 |
| per 100,000 population | 1513.7 | Arson | 0 | 0 | 0 | 0 |
| | | Simple Assault | 16 | 8 | 4 | 0 |
| Summary based reporting | g | Intimidation | 0 | 0 | 0 | 0 |
| crime rate per 100,000 | | Bribery | 0 | 0 | 0 | 0 |
| population is calculated | | Counterfeiting/Forgery | 0 | 0 | 0 | 0 |
| for other state crime | | Vandalism | 6 | 1 | 1 | 0 |
| comparisons only. | 854.5 | Drug/Narcotics | 4 | 3 | 3 | 1 |
| | | Drug Equipment | 0 | 0 | 0 | 0 |
| | | Embezzlement | 0 | 0 | 0 | 0 |
| | | Extortion/Blackmail | 0 | 0 | 0 | 0 |
| Arrest Overview | | Fraud | 0 | 0 | 0 | 0 |
| Arrest total | 48 | Gambling | 0 | 0 | 0 | 0 |
| % change from 2014 | -7.7 | Kidnapping | 0 | 0 | 0 | 0 |
| Adult arrest total | 45 | Pornography | 0 | 0 | 0 | 0 |
| Juvenile arrest total | 3 | Prostitution | 0 | 0 | 0 | 0 |
| | | Sodomy | 0 | 0 | 0 | 0 |
| Arrest Rate per | | Sexual Assault w/Object | 0 | 0 | 0 | 0 |
| 100,000 population | 1171.9 | Fondling | 1 | 0 | 0 | 0 |
| | | Incest | 0 | 0 | 0 | 0 |
| | | Statutory Rape | 0 | 0 | 0 | 0 |
| | | Stolen Property | 0 | 0 | 0 | 0 |
| | | Weapon Law Violation | 0 | 0 | 0 | 0 |
| | | Total Group "A" | 62 | 20 | 15 | 1 |





Total Arrests - 5 year trend



Agency/County Information

| | Arrests | | |
|---------------------------|---------|----------|--|
| Group "B" Arrests | Adult | Juvenile | |
| Bad Checks | 0 | 0 | |
| Curfew/Vagrancy | 0 | 0 | |
| Disorderly Conduct | 3 | 1 | |
| DUI | 11 | 0 | |
| Drunkenness | 1 | 0 | |
| Family Offense-nonviolent | 0 | 0 | |
| Liquor Law Violation | 0 | 0 | |
| Peeping Tom | 0 | 0 | |
| Runaways | 0 | 0 | |
| Trespass | 5 | 1 | |
| All Other Offenses | 10 | 0 | |
| Total Group "B" | 30 | 2 | |