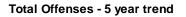
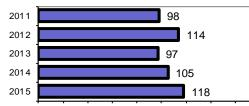
# Agency 2015 Crime Report

### St. Anthony Police Department

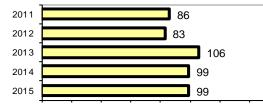
Population: 3,433 County: Fremont

			Offenses		Arrests	
		Group "A" Offenses	# Reported # Cleared		Adult	Juvenile
		Murder	0	0	0	0
Offense Overview		Negligent Manslaughter	0	0	0	0
<ul> <li>Offense total</li> </ul>	118	Rape	0	0	0	0
<ul> <li>% change from 2014</li> </ul>	12.4	Robbery	0	0	0	0
<ul> <li># of cleared offenses</li> </ul>	69	Aggravated Assault	7	5	4	0
<ul> <li>Percent cleared</li> </ul>	58.5	Burglary	12	7	5	0
		Larceny	28	5	0	3
<ul> <li>Group "A" Crime Rate</li> </ul>		Motor Vehicle Theft	2	2	2	0
per 100,000 population	3437.2	Arson	0	0	0	0
		Simple Assault	21	20	7	0
<ul> <li>Summary based reportir</li> </ul>	ng	Intimidation	0	0	0	0
crime rate per 100,000		Bribery	0	0	0	0
population is calculated		Counterfeiting/Forgery	0	0	0	0
for other state crime		Vandalism	17	5	0	5
comparisons only.	1427.3	Drug/Narcotics	15	12	8	0
		Drug Equipment	12	10	4	0
		Embezzlement	0	0	0	0
		Extortion/Blackmail	0	0	0	0
Arrest Overview		Fraud	1	0	0	0
<ul> <li>Arrest total</li> </ul>	99	Gambling	0	0	0	0
<ul> <li>% change from 2014</li> </ul>	0.0	Kidnapping	0	0	0	0
<ul> <li>Adult arrest total</li> </ul>	86	Pornography	0	0	0	0
<ul> <li>Juvenile arrest total</li> </ul>	13	Prostitution	0	0	0	0
		Sodomy	0	0	0	0
<ul> <li>Arrest Rate per</li> </ul>		Sexual Assault w/Object	0	0	0	0
100,000 population	2883.8	Fondling	1	1	1	0
		Incest	0	0	0	0
		Statutory Rape	0	0	0	0
		Stolen Property	0	0	0	0
		Weapon Law Violation	2	2	2	0
		Total Group "A"	118	69	33	8





Total Arrests - 5 year trend



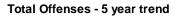
Agency/County Information

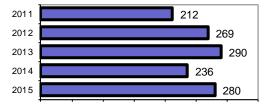
	Arrests		
Group "B" Arrests	Adult	Juvenile	
Bad Checks	0	0	
Curfew/Vagrancy	0	0	
Disorderly Conduct	1	0	
DUI	10	0	
Drunkenness	2	0	
Family Offense-nonviolent	1	0	
Liquor Law Violation	4	0	
Peeping Tom	0	0	
Runaways	0	0	
Trespass	0	0	
All Other Offenses	35	5	
Total Group "B"	53	5	

#### Agency 2015 Crime Report

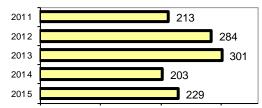
## Fremont County Sheriff

			Offenses		Arrests	
		Group "A" Offenses	# Reported	# Cleared	Adult	Juvenile
		Murder	0	0	0	0
Offense Overview		Negligent Manslaughter	0	0	0	0
<ul> <li>Offense total</li> </ul>	280	Rape	0	0	0	0
<ul> <li>% change from 2014</li> </ul>	18.6	Robbery	0	0	0	0
<ul> <li># of cleared offenses</li> </ul>	183	Aggravated Assault	10	10	5	1
<ul> <li>Percent cleared</li> </ul>	65.4	Burglary	19	10	5	1
		Larceny	60	15	4	5
<ul> <li>Group "A" Crime Rate</li> </ul>		Motor Vehicle Theft	9	3	1	0
per 100,000 population	2987.6	Arson	0	0	0	0
		Simple Assault	44	42	17	5
<ul> <li>Summary based reportir</li> </ul>	ng	Intimidation	0	0	0	0
crime rate per 100,000		Bribery	0	0	0	0
population is calculated		Counterfeiting/Forgery	1	1	1	0
for other state crime		Vandalism	24	7	1	3
comparisons only.	1045.7	Drug/Narcotics	48	44	39	3
		Drug Equipment	43	40	10	3
		Embezzlement	0	0	0	0
		Extortion/Blackmail	0	0	0	0
Arrest Overview		Fraud	12	1	1	0
<ul> <li>Arrest total</li> </ul>	229	Gambling	0	0	0	0
<ul> <li>% change from 2014</li> </ul>	12.8	Kidnapping	0	0	0	0
<ul> <li>Adult arrest total</li> </ul>	175	Pornography	0	0	0	0
<ul> <li>Juvenile arrest total</li> </ul>	54	Prostitution	0	0	0	0
		Sodomy	0	0	0	0
<ul> <li>Arrest Rate per</li> </ul>		Sexual Assault w/Object	0	0	0	0
100,000 population	2443.4	Fondling	5	5	2	2
		Incest	0	0	0	0
		Statutory Rape	0	0	0	0
		Stolen Property	1	1	0	0
		Weapon Law Violation	4	4	0	0
		Total Group "A"	280	183	86	23





Total Arrests - 5 year trend



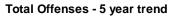
Agency/County Information

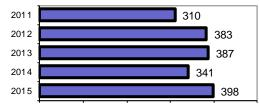
	Arrests		
Group "B" Arrests	Adult	Juvenile	
Bad Checks	0	0	
Curfew/Vagrancy	0	0	
Disorderly Conduct	0	0	
DUI	35	0	
Drunkenness	0	0	
Family Offense-nonviolent	0	0	
Liquor Law Violation	8	8	
Peeping Tom	0	0	
Runaways	0	5	
Trespass	3	0	
All Other Offenses	43	18	
Total Group "B"	89	31	

#### Agency 2015 Crime Report

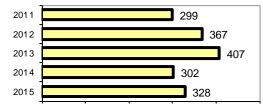
## Fremont County Total

			Offenses		Arrests	
		Group "A" Offenses	# Reported	# Cleared	Adult	Juvenile
		Murder	0	0	0	0
Offense Overview		Negligent Manslaughter	0	0	0	0
<ul> <li>Offense total</li> </ul>	398	Rape	0	0	0	0
<ul> <li>% change from 2014</li> </ul>	16.7	Robbery	0	0	0	0
<ul> <li># of cleared offenses</li> </ul>	252	Aggravated Assault	17	15	9	1
<ul> <li>Percent cleared</li> </ul>	63.3	Burglary	31	17	10	1
		Larceny	88	20	4	8
<ul> <li>Group "A" Crime Rate</li> </ul>		Motor Vehicle Theft	11	5	3	0
per 100,000 population	3108.2	Arson	0	0	0	0
		Simple Assault	65	62	24	5
<ul> <li>Summary based reportir</li> </ul>	ng	Intimidation	0	0	0	0
crime rate per 100,000		Bribery	0	0	0	0
population is calculated		Counterfeiting/Forgery	1	1	1	0
for other state crime		Vandalism	41	12	1	8
comparisons only.	1148.0	Drug/Narcotics	63	56	47	3
		Drug Equipment	55	50	14	3
		Embezzlement	0	0	0	0
		Extortion/Blackmail	0	0	0	0
Arrest Overview		Fraud	13	1	1	0
<ul> <li>Arrest total</li> </ul>	328	Gambling	0	0	0	0
<ul> <li>% change from 2014</li> </ul>	8.6	Kidnapping	0	0	0	0
<ul> <li>Adult arrest total</li> </ul>	261	Pornography	0	0	0	0
<ul> <li>Juvenile arrest total</li> </ul>	67	Prostitution	0	0	0	0
		Sodomy	0	0	0	0
<ul> <li>Arrest Rate per</li> </ul>		Sexual Assault w/Object	0	0	0	0
100,000 population	2561.5	Fondling	6	6	3	2
		Incest	0	0	0	0
		Statutory Rape	0	0	0	0
		Stolen Property	1	1	0	0
		Weapon Law Violation	6	6	2	0
		Total Group "A"	398	252	119	31





Total Arrests - 5 year trend



Agency/County Information

	Arrests		
Group "B" Arrests	Adult	Juvenile	
Bad Checks	0	0	
Curfew/Vagrancy	0	0	
Disorderly Conduct	1	0	
DUI	45	0	
Drunkenness	2	0	
Family Offense-nonviolent	1	0	
Liquor Law Violation	12	8	
Peeping Tom	0	0	
Runaways	0	5	
Trespass	3	0	
All Other Offenses	78	23	
Total Group "B"	142	36	