# Agency 2015 Crime Report

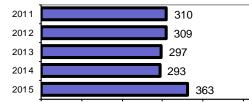
## **Emmett Police Department**

Population: County: 6,613

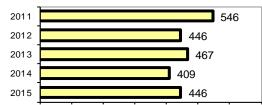
Gem

			Offenses		Arrests	
		Group "A" Offenses	# Reported	# Cleared	Adult	Juvenile
		Murder	0	0	0	0
Offense Overview		Negligent Manslaughter	0	0	0	0
<ul> <li>Offense total</li> </ul>	363	Rape	3	3	0	0
<ul> <li>% change from 2014</li> </ul>	23.9	Robbery	0	0	0	0
<ul> <li># of cleared offenses</li> </ul>	261	Aggravated Assault	4	4	1	0
<ul> <li>Percent cleared</li> </ul>	71.9	Burglary	24	10	3	0
		Larceny	81	35	7	2
<ul> <li>Group "A" Crime Rate</li> </ul>		Motor Vehicle Theft	3	0	0	0
per 100,000 population	5489.2	Arson	1	1	0	0
		Simple Assault	57	57	14	2
<ul> <li>Summary based reporting</li> </ul>	g	Intimidation	4	4	0	0
crime rate per 100,000		Bribery	0	0	0	0
population is calculated		Counterfeiting/Forgery	6	5	0	0
for other state crime		Vandalism	39	14	1	1
comparisons only.	1754.1	Drug/Narcotics	52	49	24	0
		Drug Equipment	62	58	7	1
		Embezzlement	0	0	0	0
		Extortion/Blackmail	1	1	0	0
Arrest Overview		Fraud	0	0	0	0
<ul> <li>Arrest total</li> </ul>	446	Gambling	0	0	0	0
<ul> <li>% change from 2014</li> </ul>	9.0	Kidnapping	2	2	0	0
<ul> <li>Adult arrest total</li> </ul>	378	Pornography	2	0	0	0
<ul> <li>Juvenile arrest total</li> </ul>	68	Prostitution	0	0	0	0
		Sodomy	0	0	0	0
<ul> <li>Arrest Rate per</li> </ul>		Sexual Assault w/Object	0	0	0	0
100,000 population	6744.3	Fondling	18	14	0	0
		Incest	0	0	0	0
		Statutory Rape	1	1	0	0
		Stolen Property	2	2	0	0
		Weapon Law Violation	1	1	0	0
		Total Group "A"	363	261	57	6

#### Total Offenses - 5 year trend



Total Arrests - 5 year trend



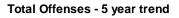
Agency/County Information

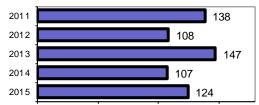
	Arrests		
Group "B" Arrests	Adult	Juvenile	
Bad Checks	1	0	
Curfew/Vagrancy	0	0	
Disorderly Conduct	5	0	
DUI	24	0	
Drunkenness	3	0	
Family Offense-nonviolent	5	0	
Liquor Law Violation	13	3	
Peeping Tom	0	0	
Runaways	0	1	
Trespass	3	0	
All Other Offenses	267	58	
Total Group "B"	321	62	

### Agency 2015 Crime Report

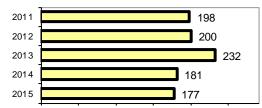
# Gem County Sheriff

			Offe	nses	Arre	ests
		Group "A" Offenses	# Reported	# Cleared	Adult	Juvenile
		Murder	0	0	0	0
Offense Overview		Negligent Manslaughter	0	0	0	0
<ul> <li>Offense total</li> </ul>	124	Rape	1	1	1	0
<ul> <li>% change from 2014</li> </ul>	15.9	Robbery	0	0	0	0
<ul> <li># of cleared offenses</li> </ul>	96	Aggravated Assault	3	2	2	0
<ul> <li>Percent cleared</li> </ul>	77.4	Burglary	13	8	7	0
		Larceny	9	0	0	0
<ul> <li>Group "A" Crime Rate</li> </ul>		Motor Vehicle Theft	1	1	2	0
per 100,000 population	1199.5	Arson	0	0	0	0
		Simple Assault	16	15	15	0
<ul> <li>Summary based reportir</li> </ul>	g	Intimidation	1	0	0	0
crime rate per 100,000		Bribery	0	0	0	0
population is calculated		Counterfeiting/Forgery	2	1	1	0
for other state crime		Vandalism	5	2	1	0
comparisons only.	261.2	Drug/Narcotics	32	30	28	2
		Drug Equipment	31	29	14	1
		Embezzlement	1	1	1	0
		Extortion/Blackmail	0	0	0	0
Arrest Overview		Fraud	2	0	0	0
<ul> <li>Arrest total</li> </ul>	177	Gambling	0	0	0	0
<ul> <li>% change from 2014</li> </ul>	-2.2	Kidnapping	0	0	0	0
<ul> <li>Adult arrest total</li> </ul>	174	Pornography	0	0	0	0
<ul> <li>Juvenile arrest total</li> </ul>	3	Prostitution	0	0	0	0
		Sodomy	0	0	0	0
<ul> <li>Arrest Rate per</li> </ul>		Sexual Assault w/Object	0	0	0	0
100,000 population	1712.1	Fondling	1	1	1	0
		Incest	0	0	0	0
		Statutory Rape	0	0	0	0
		Stolen Property	0	0	0	0
		Weapon Law Violation	6	5	4	0
		Total Group "A"	124	96	77	3





Total Arrests - 5 year trend



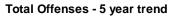
Agency/County Information

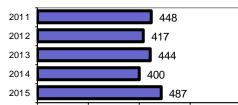
	Arrests		
Group "B" Arrests	Adult	Juvenile	
Bad Checks	0	0	
Curfew/Vagrancy	0	0	
Disorderly Conduct	1	0	
DUI	16	0	
Drunkenness	0	0	
Family Offense-nonviolent	0	0	
Liquor Law Violation	4	0	
Peeping Tom	0	0	
Runaways	0	0	
Trespass	2	0	
All Other Offenses	74	0	
Total Group "B"	97	0	

#### Agency 2015 Crime Report

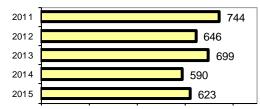
## Gem County Total

3			0#*		٨	a ta
		Group "A" Offenses	Offenses # Reported # Cleared		Arrests Adult Juvenile	
		Murder	# Reported	# Clealed	Adult	0
Offense Overview			-	0	-	-
Offense total	407	Negligent Manslaughter	0	0	0	0
	487	Rape	4	4	1	0
<ul> <li>% change from 2014</li> </ul>	21.8	Robbery	0	0	0	0
# of cleared offenses	357	Aggravated Assault	•	6	3	0
<ul> <li>Percent cleared</li> </ul>	73.3	Burglary	37	18	10	0
		Larceny	90	35	7	2
Group "A" Crime Rate		Motor Vehicle Theft	4	1	2	0
per 100,000 population	2873.0	Arson	1	1	0	0
		Simple Assault	73	72	29	2
<ul> <li>Summary based reportin</li> </ul>	g	Intimidation	5	4	0	0
crime rate per 100,000		Bribery	0	0	0	0
population is calculated		Counterfeiting/Forgery	8	6	1	0
for other state crime		Vandalism	44	16	2	1
comparisons only.	843.6	Drug/Narcotics	84	79	52	2
		Drug Equipment	93	87	21	2
		Embezzlement	1	1	1	0
		Extortion/Blackmail	1	1	0	0
Arrest Overview		Fraud	2	0	0	0
<ul> <li>Arrest total</li> </ul>	623	Gambling	0	0	0	0
<ul> <li>% change from 2014</li> </ul>	5.6	Kidnapping	2	2	0	0
<ul> <li>Adult arrest total</li> </ul>	552	Pornography	2	0	0	0
<ul> <li>Juvenile arrest total</li> </ul>	71	Prostitution	0	0	0	0
		Sodomy	0	0	0	0
<ul> <li>Arrest Rate per</li> </ul>		Sexual Assault w/Object	0	0	0	0
100,000 population	3675.3	Fondling	19	15	1	0
		Incest	0	0	0	0
		Statutory Rape	1	1	0	0
		Stolen Property	2	2	0	0
		Weapon Law Violation	7	6	4	0
		Total Group "A"	487	357	134	9





Total Arrests - 5 year trend



Agency/County Information

	Arrests		
Group "B" Arrests	Adult	Juvenile	
Bad Checks	1	0	
Curfew/Vagrancy	0	0	
Disorderly Conduct	6	0	
DUI	40	0	
Drunkenness	3	0	
Family Offense-nonviolent	5	0	
Liquor Law Violation	17	3	
Peeping Tom	0	0	
Runaways	0	1	
Trespass	5	0	
All Other Offenses	341	58	
Total Group "B"	418	62	