Hate Crime In Idaho



Hate Crime in Idaho for 2015

- A criminal offense committed against a person or property which is motivated in whole or in part, by the offender's bias against a race/national origin, religion, sexual-orientation, mental/physical disability or ethnicity -

Hate Crime

Reported Incidents	22
Change from 2014	-15.4%
Rate per 100,000*	1.3
Incidents Cleared	54.5%

Idaho was one of the first twelve states to pass legislation regarding malicious harassment. Idaho Code 18-7902 and 67-2915 depict policy on hate crime, its collection and reporting. Idaho gathers hate crime information as an additional element and/or characteristic of the offenses reported by law enforcement.

Hate crime incidents are identified on the subjective motivation of the offender(s). Law enforcement investigations solely determine the sufficient objective facts to lead to a reasonable and prudent conclusion that the offender's actions were motivated by bias against a racial, religious, ethnic/national origin, mental/physical disability, or sexual-orientation group.

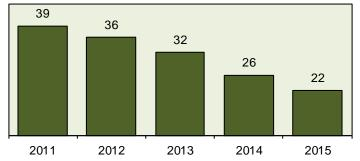
Accurate data collection for hate crime depends heavily on proper training of law enforcement to recognize such incidents and the cooperation and desire of law enforcement communities to report these offenses without the influence of special interest groups, media, and politics.

Training material for recognizing and reporting hate crime has been distributed to all law enforcement departments.

Information derived from the following indicators can establish supportive facts to correctly identify hate bias motivation.

- ♦ Bias-related drawings, markings, symbols, or graffiti were left at the crime scene.
- ♦Bias-related oral comments, written statements, or gestures made by the offender which indicate his/her bias.
- ◆The incident coincided with a holiday relating to, or a date of particular significance to, a race, religion, disability, ethnicity, or sexual-orientation.
- ♦ The offender and the victim were of different race, religion, ethnicity, or sexual-orientation.
- ♦ Certain objects, items, or things which indicate bias were used in the commission of the crime.
- ◆The victim is a member and/or engaged in activities promoting a racial, religious, disability, ethnic, or sexual-orientation group.
- ♦ Several incidents occurred in the same locality, at or about the same time, and the victims were all of the same race, religion, disability, ethnicity, or sexual-orientation.

Hate Crime Incidents 5 Year Trend



22.7% of hate crime incidents were committed by multiple offenders.

Hate Crime in Idaho for 2015

2015 Hate Crime Victims by Age

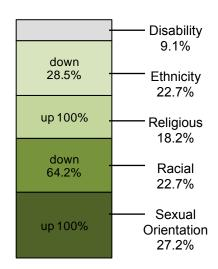


2015 Hate Crime Victims by Age	Reported Offens of Hate Crime Incid	
4.5 4 3.5 3 2.5 2 1.5	Offense Simple Assault Destruction of Property Aggravated Assault Intimidation Larceny	Reported 8 6 4 3 1

Idaho Hate Crime by Motivation in 2015

Nature	Type Motivation	Reported
Racial	Anti Black	4
	Anti American Indian/Alaskan	1
	Anti Multi Racial	0
	Anti White	0
	Anti Asian/Pacific Islander	0
Ethnicity	Anti Hispanic or Lation	1
	Anti Other Ethnicity	4
Sexual Orientation	Anti Gay	1
	Anti LGBT- Mixed Group	5
	Anti Lesbian	0
	Anti Heterosexual	0
	Anti Bisexual	0
Religion	Anti Other Religion	1
	Anti Islamic	2
	Anti Jewish	1
	Anti Protestant	0
	Anti Catholic	0
	Anti Multi Religion	0
	Anti Atheist/Agnostic	0
Disability	Anti Physically Disabled	0
	Anti Mentally Disabled	2
Total		22

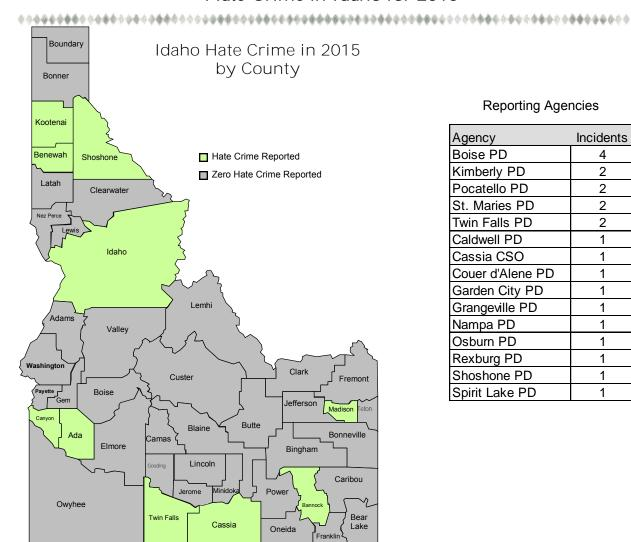
Distribution of Hate Crime for 2015



42.4% of victims of hate crimes against persons were female.

A property loss of \$1,352 resulted from hate crime vandalism incidents.

Hate Crime in Idaho for 2015



Reporting Agencies

Agency	Incidents
Boise PD	4
Kimberly PD	2
Pocatello PD	2
St. Maries PD	2
Twin Falls PD	2
Caldwell PD	1
Cassia CSO	1
Couer d'Alene PD	1
Garden City PD	1
Grangeville PD	1
Nampa PD	1
Osburn PD	1
Rexburg PD	1
Shoshone PD	1
Spirit Lake PD	1

Location Reported Residence 8 Bar/Night Club 4 Highway/Street 2 Parking Lot/Garage 2 School/College 2 Church 1 Field/Woods

1

1

1

Hate Crime by Location

Government/Public Bldg

Other/Unknown

Hate Crime by Month in 2015

