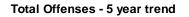

#### Agency 2015 Crime Report

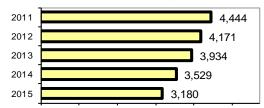
# Idaho State Police Total

			Offenses		Arrests	
		Group "A" Offenses	# Reported	# Cleared	Adult	Juvenile
Offense Overview		Murder	2	1	1	0
<ul> <li>Offense total</li> </ul>	2,550	Negligent Manslaughter	0	0	0	0
<ul> <li>% change from 2014</li> </ul>	-7.8	Rape	1	1	0	0
<ul> <li># of cleared offenses</li> </ul>	2,314	Robbery	0	0	0	0
<ul> <li>Percent cleared</li> </ul>	90.7	Aggravated Assault	5	5	4	0
		Burglary	1	1	1	0
		Larceny	8	5	4	0
Arrest Overview		Motor Vehicle Theft	3	3	3	0
<ul> <li>Arrest total</li> </ul>	3,180	Arson	0	0	0	0
<ul> <li>% change from 2014</li> </ul>	-9.9	Simple Assault	11	5	5	0
<ul> <li>Adult arrest total</li> </ul>	3,100	Intimidation	2	0	1	0
<ul> <li>Juvenile arrest total</li> </ul>	80	Bribery	0	0	0	0
		Counterfeiting/Forgery	0	0	1	0
		Vandalism	1	1	1	0
		Drug/Narcotics	1,249	1,106	1,143	19
		Drug Equipment	1,218	1,150	209	18
Patrol, Investigations, and	Alcohol	Embezzlement	1	0	0	0
Beverage Control units of t		Extortion/Blackmail	0	0	0	0
State Police only report those		Fraud	0	0	1	0
where they are designated primary investigating agency.	as the	Gambling	0	0	0	0
printery investigating agency.		Kidnapping	0	0	0	0
A major volume of reportable incidents involving the Idaho State Police is		Pornography	5	1	1	0
		Prostitution	0	0	0	0
generated by assisting o enforcement agencies. When a		Sodomy	0	0	0	0
assists another agency, those		Sexual Assault w/Object	0	0	0	0
are reported by the originatin		Fondling	8	2	0	0
tion where the crime occurre	ed, unless	Incest	0	0	0	0
the entire case is referred.		Statutory Rape	0	0	0	0
		Stolen Property	16	16	15	2
		Weapon Law Violation	19	17	11	0
		Total Group "A"	2,550	2,314	1,401	39





Total Arrests - 5 year trend



Agency/County Info	ormation
--------------------	----------

	Arrests	
Group "B" Arrests	Adult	Juvenile
Bad Checks	0	0
Curfew/Vagrancy	0	0
Disorderly Conduct	4	0
DUI	1,080	9
Drunkenness	1	0
Family Offense-nonviolent	0	0
Liquor Law Violation	149	11
Peeping Tom	0	0
Runaways	0	2
Trespass	1	0
All Other Offenses	464	19
Total Group "B"	1,699	41

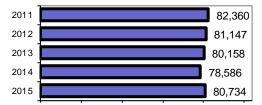
### Agency 2015 Crime Report

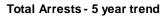
## Statewide Total

Population: 1,713,542

			Offenses		Arrests	
		Group "A" Offenses	# Reported	# Cleared	Adult	Juvenile
		Murder	30	25	19	0
Offense Overview		Negligent Manslaughter	6	5	5	1
<ul> <li>Offense total</li> </ul>	80,734	Rape	537	231	86	14
<ul> <li>% change from 2014</li> </ul>	2.7	Robbery	192	153	106	8
<ul> <li># of cleared offenses</li> </ul>	40,726	Aggravated Assault	2,620	2,102	1,202	132
<ul> <li>Percent cleared</li> </ul>	50.4	Burglary	5,804	1,026	760	261
		Larceny	21,407	5,572	4,125	1,301
<ul> <li>Group "A" Crime Rate</li> </ul>		Motor Vehicle Theft	1,888	515	146	75
per 100,000 population	4711.5	Arson	239	103	23	41
		Simple Assault	11,335	8,879	4,067	780
<ul> <li>Summary based reportin</li> </ul>	g	Intimidation	1,408	708	283	28
crime rate per 100,000		Bribery	3	3	1	0
population is calculated		Counterfeiting/Forgery	677	236	114	1
for other state crime		Vandalism	8,582	1,728	622	388
comparisons only.	1909.3	Drug/Narcotics	9,829	8,629	7,439	886
		Drug Equipment	8,793	8,048	2,423	357
		Embezzlement	135	59	45	3
		Extortion/Blackmail	17	4	4	1
Arrest Overview		Fraud	4,172	633	271	31
<ul> <li>Arrest total</li> </ul>	60,953	Gambling	0	0	0	0
<ul> <li>% change from 2014</li> </ul>	1.3	Kidnapping	140	107	58	4
<ul> <li>Adult arrest total</li> </ul>	51,689	Pornography	204	82	36	29
<ul> <li>Juvenile arrest total</li> </ul>	9,264	Prostitution	34	28	19	0
		Sodomy	88	50	19	8
<ul> <li>Arrest Rate per</li> </ul>		Sexual Assault w/Object	83	36	13	5
100,000 population	3557.1	Fondling	864	407	127	50
		Incest	14	4	3	1
		Statutory Rape	114	62	33	4
		Stolen Property	499	383	245	57
		Weapon Law Violation	1,020	908	262	99
		Total Group "A"	80,734	40,726	22,556	4,565

#### Total Offenses - 5 year trend







Agency/County Information

	Ar	rests
Group "B" Arrests	Adult	Juvenile
Bad Checks	63	2
Curfew/Vagrancy	14	203
Disorderly Conduct	1,363	353
DUI	7,318	69
Drunkenness	245	52
Family Offense-nonviolent	909	58
Liquor Law Violation	1,606	610
Peeping Tom	3	0
Runaways	0	1,254
Trespass	678	87
All Other Offenses	16,934	2,011
Total Group "B"	29,133	4,699