## Agency 2015 Crime Report

# Jerome Police Department

Population: County: 11,254 Jerome

_	ce _			<b>^</b> -		<b>:</b>		
U	пе	ns	е·	U١	æ	ΓVI	ev	v

<ul> <li>Offense total</li> </ul>	655
<ul><li>% change from 2014</li></ul>	0.0
<ul><li># of cleared offenses</li></ul>	280
<ul> <li>Percent cleared</li> </ul>	42.7

- Group "A" Crime Rate per 100,000 population 5820.2
- Summary based reporting crime rate per 100,000 population is calculated for other state crime comparisons only. 2950.1

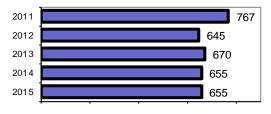
#### **Arrest Overview**

<ul> <li>Arrest total</li> </ul>	343
<ul><li>% change from 2014</li></ul>	-27.9
<ul> <li>Adult arrest total</li> </ul>	266
<ul> <li>Juvenile arrest total</li> </ul>	77

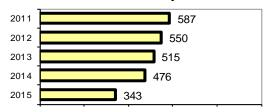
• Arrest Rate per 100,000 population 3047.8

	Offenses		Arre	ests
Group "A" Offenses	# Reported	# Cleared	Adult	Juvenile
Murder	0	0	0	0
Negligent Manslaughter	0	0	0	0
Rape	3	1	0	0
Robbery	4	1	1	0
Aggravated Assault	21	16	9	3
Burglary	72	14	13	4
Larceny	207	51	36	7
Motor Vehicle Theft	25	8	1	0
Arson	0	0	0	0
Simple Assault	65	55	17	7
Intimidation	3	3	6	0
Bribery	0	0	0	0
Counterfeiting/Forgery	7	1	5	0
Vandalism	82	12	3	4
Drug/Narcotics	53	48	31	11
Drug Equipment	51	46	20	4
Embezzlement	1	0	0	0
Extortion/Blackmail	1	0	0	0
Fraud	28	5	3	0
Gambling	0	0	0	0
Kidnapping	2	1	0	0
Pornography	1	0	0	0
Prostitution	0	0	0	0
Sodomy	2	1	0	0
Sexual Assault w/Object	0	0	0	0
Fondling	7	2	1	1
Incest	0	0	0	0
Statutory Rape	4	1	0	0
Stolen Property	8	6	8	0
Weapon Law Violation	8	8	4	2
Total Group "A"	655	280	158	43

### Total Offenses - 5 year trend



#### Total Arrests - 5 year trend



	Arrests		
Group "B" Arrests	Adult	Juvenile	
Bad Checks	0	0	
Curfew/Vagrancy	0	0	
Disorderly Conduct	17	4	
DUI	50	0	
Drunkenness	6	0	
Family Offense-nonviolent	14	3 2	
Liquor Law Violation	8	2	
Peeping Tom	0	0	
Runaways	0	22	
Trespass	2	3	
All Other Offenses	11	0	
Total Group "B"	108	34	

page 169

## Agency 2015 Crime Report

# Jerome County Sheriff

Population: 11,709 County: Jerome

Arrests

Offenses

0

7

350

		Group "A" Offenses	# Reported	# Cleared	Adult	Juvenile
		Murder	0	0	0	0
Offense Overview		Negligent Manslaughter	0	0	0	0
<ul> <li>Offense total</li> </ul>	350	Rape	2	1	1	0
<ul><li>% change from 2014</li></ul>	-6.2	Robbery	0	0	0	0
<ul><li># of cleared offenses</li></ul>	150	Aggravated Assault	19	13	11	0
<ul> <li>Percent cleared</li> </ul>	42.9	Burglary	49	1	2	0
		Larceny	47	4	3	0
<ul> <li>Group "A" Crime Rate</li> </ul>		Motor Vehicle Theft	18	1	0	0
per 100,000 population	2989.2	Arson	0	0	0	0
		Simple Assault	60	37	18	3
<ul> <li>Summary based reporting</li> </ul>	ıg	Intimidation	3	2	1	0
crime rate per 100,000		Bribery	0	0	0	0
population is calculated		Counterfeiting/Forgery	2	0	0	0
for other state crime		Vandalism	30	4	5	0
comparisons only.	1153.0	Drug/Narcotics	46	39	31	5
		Drug Equipment	42	39	8	0
		Embezzlement	0	0	0	0
		Extortion/Blackmail	0	0	0	0
Arrest Overview		Fraud	11	0	0	0
<ul> <li>Arrest total</li> </ul>	465	Gambling	0	0	0	0
<ul><li>% change from 2014</li></ul>	-7.6	Kidnapping	0	0	0	0
<ul> <li>Adult arrest total</li> </ul>	431	Pornography	1	0	0	0
<ul> <li>Juvenile arrest total</li> </ul>	34	Prostitution	0	0	0	0
		Sodomy	0	0	0	0
<ul> <li>Arrest Rate per</li> </ul>		Sexual Assault w/Object	0	0	0	0
100,000 population	3971.3	Fondling	9	5	3	1
		Incest	0	0	0	0


Statutory Rape

Stolen Property

Total Group "A"

Weapon Law Violation

### Total Offenses - 5 year trend



Total Arrests - 5 year trend				
2011	546			
2012	514			
2013	509			
2014	503			
2015	465			

	Arrests		
Group "B" Arrests	Adult	Juvenile	
Bad Checks	0	0	
Curfew/Vagrancy	0	0	
Disorderly Conduct	6	0	
DUI	62	1	
Drunkenness	1	0	
Family Offense-nonviolent	0	0	
Liquor Law Violation	13	7	
Peeping Tom	0	0	
Runaways	0	0	
Trespass	2	0	
All Other Offenses	263	17	
Total Group "B"	347	25	

0

0

4

150

0

0

0

0

0

Agency/County Information

page 170

## Agency 2015 Crime Report

## Jerome County Total

Population: 22,963 County: Jerome

Offense	OVA	rview
Onchise	010	1 410 11

<ul> <li>Offense total</li> </ul>	1,005
<ul><li>% change from 2014</li></ul>	-2.2
<ul><li># of cleared offenses</li></ul>	430
<ul> <li>Percent cleared</li> </ul>	42.8

- Group "A" Crime Rate per 100,000 population 4376.6
- Summary based reporting crime rate per 100,000 population is calculated for other state crime comparisons only. 2033.7

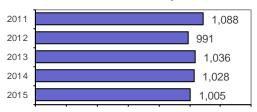
#### **Arrest Overview**

<ul> <li>Arrest total</li> </ul>	808
<ul><li>% change from 2014</li></ul>	-17.5
<ul> <li>Adult arrest total</li> </ul>	697
<ul> <li>Juvenile arrest total</li> </ul>	111

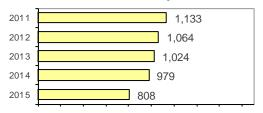
Arrest Rate per 100,000 population 3518.7

	Offenses		Arre	ests
Group "A" Offenses	# Reported	# Cleared	Adult	Juvenile
Murder	0	0	0	0
Negligent Manslaughter	0	0	0	0
Rape	5	2	1	0
Robbery	4	1	1	0
Aggravated Assault	40	29	20	3
Burglary	121	15	15	4
Larceny	254	55	39	7
Motor Vehicle Theft	43	9	1	0
Arson	0	0	0	0
Simple Assault	125	92	35	10
Intimidation	6	5	7	0
Bribery	0	0	0	0
Counterfeiting/Forgery	9	1	5	0
Vandalism	112	16	8	4
Drug/Narcotics	99	87	62	16
Drug Equipment	93	85	28	4
Embezzlement	1	0	0	0
Extortion/Blackmail	1	0	0	0
Fraud	39	5	3	0
Gambling	0	0	0	0
Kidnapping	2	1	0	0
Pornography	2	0	0	0
Prostitution	0	0	0	0
Sodomy	2	1	0	0
Sexual Assault w/Object	0	0	0	0
Fondling	16	7	4	2
Incest	0	0	0	0
Statutory Rape	4	1	0	0
Stolen Property	15	6	8	0
Weapon Law Violation	12	12	5	2
Total Group "A"	1,005	430	242	52

#### Total Offenses - 5 year trend



#### Total Arrests - 5 year trend



	Arrests	
Group "B" Arrests	Adult	Juvenile
Bad Checks	0	0
Curfew/Vagrancy	0	0
Disorderly Conduct	23	4
DUI	112	1
Drunkenness	7	0
Family Offense-nonviolent	14	3
Liquor Law Violation	21	9
Peeping Tom	0	0
Runaways	0	22
Trespass	4	3
All Other Offenses	274	17
Total Group "B"	455	59

Agency/County Information

page 171

2015 Crime In Idaho