Coeur d'Alene Police Department

Population: 48,871 County: Kootenai

Offense Overview	
 Offense total 	3,

,586 • % change from 2014 -16.4 • # of cleared offenses 1,934 Percent cleared 53.9

• Group "A" Crime Rate per 100,000 population 7337.7

• Summary based reporting crime rate per 100,000 population is calculated for other state crime comparisons only. 3216.6

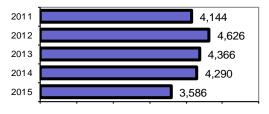
Arrest Overview


 Arrest total 	2,569
% change from 2014	-11.3
 Adult arrest total 	2,209
 Juvenile arrest total 	360

· Arrest Rate per 100,000 population 5256.7

	Offe	enses	Arre	ests
Group "A" Offenses	# Reported	# Cleared	Adult	Juvenile
Murder	1	0	0	0
Negligent Manslaughter	0	0	0	0
Rape	31	18	4	1
Robbery	21	9	7	0
Aggravated Assault	136	107	60	1
Burglary	218	45	34	8
Larceny	1,046	252	181	53
Motor Vehicle Theft	87	12	5	0
Arson	32	11	2	4
Simple Assault	617	517	213	44
Intimidation	69	47	24	1
Bribery	1	1	0	0
Counterfeiting/Forgery	32	8	4	0
Vandalism	255	53	28	4
Drug/Narcotics	421	402	386	36
Drug Equipment	362	350	103	12
Embezzlement	11	6	4	0
Extortion/Blackmail	0	0	0	0
Fraud	134	27	11	2
Gambling	0	0	0	0
Kidnapping	7	6	6	0
Pornography	9	2	2	0
Prostitution	3	1	0	0
Sodomy	6	3	0	1
Sexual Assault w/Object	3	2	1	1
Fondling	29	15	8	3
Incest	2	0	0	0
Statutory Rape	8	4	2	0
Stolen Property	13	12	12	3
Weapon Law Violation	32	24	8	2
Total Group "A"	3,586	1,934	1,105	176

Total Offenses - 5 year trend





	Arrests		
Group "B" Arrests	Adult	Juvenile	
Bad Checks	3	0	
Curfew/Vagrancy	4	14	
Disorderly Conduct	81	9	
DUI	269	2	
Drunkenness	0	0	
Family Offense-nonviolent	63	0	
Liquor Law Violation	106	12	
Peeping Tom	0	0	
Runaways	0	60	
Trespass	27	0	
All Other Offenses	551	87	
Total Group "B"	1,104	184	

page 172

Post Falls Police Department

Population: 30,461 County: Kootenai

Offense	Overview
•	•

 Offense total 	1,707
% change from 2014	-7.4
# of cleared offenses	970
 Percent cleared 	56.8

- Group "A" Crime Rate per 100,000 population 5603.9
- Summary based reporting crime rate per 100,000 population is calculated for other state crime comparisons only. 2609.9

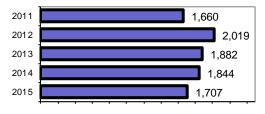
Arrest Overview

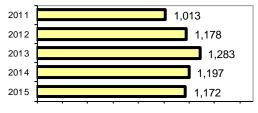
 Arrest total 	1,172
% change from 2014	-2.1
 Adult arrest total 	983
 Juvenile arrest total 	189

Arrest Rate per 100,000 population 3847.5

	Offenses				
Group "A" Offenses	# Reported	# Cleared	Adult	Juvenile	
Murder	0	0	0	0	
Negligent Manslaughter	0	0	0	0	
Rape	7	6	6	0	
Robbery	6	4	4	0	
Aggravated Assault	36	33	24	1	
Burglary	107	17	15	0	
Larceny	608	254	239	36	
Motor Vehicle Theft	26	11	4	1	
Arson	5	0	0	0	
Simple Assault	220	205	147	16	
Intimidation	20	18	14	1	
Bribery	0	0	0	0	
Counterfeiting/Forgery	13	3	2	0	
Vandalism	222	55	22	12	
Drug/Narcotics	145	142	117	20	
Drug Equipment	144	141	36	7	
Embezzlement	0	0	0	0	
Extortion/Blackmail	0	0	0	0	
Fraud	54	20	14	1	
Gambling	0	0	0	0	
Kidnapping	3	3	3	0	
Pornography	2	1	0	0	
Prostitution	0	0	0	0	
Sodomy	0	0	0	0	
Sexual Assault w/Object	0	0	0	0	
Fondling	15	14	7	6	
Incest	0	0	0	0	
Statutory Rape	1	1	0	0	
Stolen Property	30	22	22	1	
Weapon Law Violation	43	20	5	2	
Total Group "A"	1,707	970	681	104	

Total Offenses - 5 year trend





	Arrests		
Group "B" Arrests	Adult	Juvenile	
Bad Checks	3	0	
Curfew/Vagrancy	0	9	
Disorderly Conduct	9	0	
DUI	103	0	
Drunkenness	0	2	
Family Offense-nonviolent	11	0	
Liquor Law Violation	15	9	
Peeping Tom	1	0	
Runaways	0	14	
Trespass	6	4	
All Other Offenses	154	47	
Total Group "B"	302	85	

Agency/County Information

page 173

2015 Crime In Idaho

Rathdrum Police Department

Population: County:

7,392 Kootenai

Offense Overview

 Offense total 	301
% change from 2014	5.6
# of cleared offenses	133
 Percent cleared 	44 2

- Group "A" Crime Rate per 100,000 population 4072.0
- Summary based reporting crime rate per 100,000 population is calculated for other state crime comparisons only. 2083.3

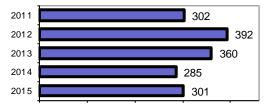
Arrest Overview

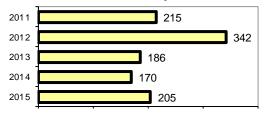
 Arrest total 	205
% change from 2014	20.6
 Adult arrest total 	179
 Juvenile arrest total 	26

• Arrest Rate per 100,000 population 2773.3

	Offe	nses	Arre	ests
Group "A" Offenses	# Reported	# Cleared	Adult	Juvenile
Murder	0	0	0	0
Negligent Manslaughter	0	0	0	0
Rape	9	7	5	1
Robbery	0	0	0	0
Aggravated Assault	13	12	8	0
Burglary	56	6	5	0
Larceny	70	21	18	5
Motor Vehicle Theft	5	1	0	0
Arson	1	1	0	1
Simple Assault	51	38	28	4
Intimidation	3	3	0	1
Bribery	0	0	0	0
Counterfeiting/Forgery	1	1	2	0
Vandalism	33	5	1	2
Drug/Narcotics	22	16	16	3
Drug Equipment	20	14	4	0
Embezzlement	0	0	0	0
Extortion/Blackmail	0	0	0	0
Fraud	3	1	0	0
Gambling	0	0	0	0
Kidnapping	0	0	0	0
Pornography	0	0	0	0
Prostitution	0	0	0	0
Sodomy	0	0	0	0
Sexual Assault w/Object	0	0	0	0
Fondling	4	1	1	0
Incest	0	0	0	0
Statutory Rape	0	0	0	0
Stolen Property	2	1	1	0
Weapon Law Violation	8	5	3	0
Total Group "A"	301	133	92	17

Total Offenses - 5 year trend





	Arrests		
Group "B" Arrests	Adult	Juvenile	
Bad Checks	0	0	
Curfew/Vagrancy	0	0	
Disorderly Conduct	6	0	
DUI	33	0	
Drunkenness	0	0	
Family Offense-nonviolent	2	0	
Liquor Law Violation	3	0	
Peeping Tom	0	0	
Runaways	0	4	
Trespass	1	0	
All Other Offenses	42	5	
Total Group "B"	87	9	

Agency/County Information

page 174

2015 Crime In Idaho

Spirit Lake Police Department

Population: 2,067 County: Kootenai

Offense Overview

- Offense total
 % change from 2014
 # of cleared offenses
 Percent cleared
 24.7
- Group "A" Crime Rate per 100,000 population 4499.3
- Summary based reporting crime rate per 100,000 population is calculated for other state crime comparisons only.

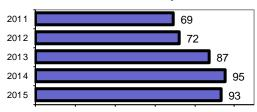
Arrest Overview

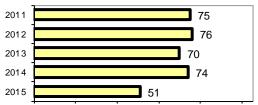
51
-31.1
45
6

Arrest Rate per 100,000 population 2467.3

	Offenses		Arrests	
Group "A" Offenses	# Reported	# Cleared	Adult	Juvenile
Murder	0	0	0	0
Negligent Manslaughter	0	0	0	0
Rape	0	0	0	0
Robbery	0	0	0	0
Aggravated Assault	2	1	1	0
Burglary	2	0	0	0
Larceny	15	0	0	0
Motor Vehicle Theft	1	0	0	0
Arson	1	1	0	0
Simple Assault	20	10	4	0
Intimidation	2	1	0	0
Bribery	0	0	0	0
Counterfeiting/Forgery	0	0	0	0
Vandalism	11	0	0	0
Drug/Narcotics	17	4	1	1
Drug Equipment	19	5	1	0
Embezzlement	0	0	0	0
Extortion/Blackmail	0	0	0	0
Fraud	0	0	0	0
Gambling	0	0	0	0
Kidnapping	0	0	0	0
Pornography	0	0	0	0
Prostitution	0	0	0	0
Sodomy	1	1	0	0
Sexual Assault w/Object	0	0	0	0
Fondling	1	0	0	0
Incest	0	0	0	0
Statutory Rape	0	0	0	0
Stolen Property	0	0	0	0
Weapon Law Violation	1	0	0	0
Total Group "A"	93	23	7	1

Total Offenses - 5 year trend





	Arrests		
Group "B" Arrests	Adult	Juvenile	
Bad Checks	0	0	
Curfew/Vagrancy	0	0	
Disorderly Conduct	2	0	
DUI	4	0	
Drunkenness	0	0	
Family Offense-nonviolent	0	0	
Liquor Law Violation	3	0	
Peeping Tom	0	0	
Runaways	0	1	
Trespass	0	1	
All Other Offenses	29	3	
Total Group "B"	38	5	

Agency/County Information

page 175

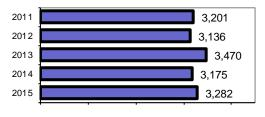
2015 Crime In Idaho

Kootenai County Sheriff

Population: 61,316 County: Kootenai

			Offe	nses	Arre	ests
		Group "A" Offenses	# Reported	# Cleared	Adult	Juvenile
		Murder	1	0	0	0
Offense Overview		Negligent Manslaughter	0	0	0	0
 Offense total 	3,282	Rape	16	8	4	0
% change from 2014	3.4	Robbery	6	3	2	0
# of cleared offenses	1,891	Aggravated Assault	98	83	40	6
 Percent cleared 	57.6	Burglary	277	60	35	6
		Larceny	733	230	161	39
 Group "A" Crime Rate 		Motor Vehicle Theft	60	15	2	0
per 100,000 population	5352.6	Arson	22	1	0	0
		Simple Assault	540	455	180	21
 Summary based reportir 	ng	Intimidation	40	22	9	0
crime rate per 100,000		Bribery	0	0	0	0
population is calculated		Counterfeiting/Forgery	15	6	4	0
for other state crime		Vandalism	358	87	10	11
comparisons only.	1978.3	Drug/Narcotics	452	406	322	36
		Drug Equipment	511	455	71	8
		Embezzlement	0	0	0	0
		Extortion/Blackmail	1	0	0	0
Arrest Overview		Fraud	63	13	0	0
 Arrest total 	3,355	Gambling	0	0	0	0
% change from 2014	8.8	Kidnapping	8	7	7	0
 Adult arrest total 	3,061	Pornography	6	0	0	0
 Juvenile arrest total 	294	Prostitution	6	5	6	0
		Sodomy	0	0	0	0
 Arrest Rate per 		Sexual Assault w/Object	1	0	0	0
100,000 population	5471.7	Fondling	23	5	5	0
		Incest	0	0	0	0
		Statutory Rape	1	0	0	0
		Stolen Property	17	13	9	2
		Weapon Law Violation	27	17	6	0
		Total Group "A"	3,282	1,891	873	129

Total Offenses - 5 year trend



Total Arrests - 5 year trend

2011	2,767
2012	2,561
2013	2,820
2014	3,083
2015	3,355
-	, , , , , , , , , , , , , , , , , , , ,

	Arrests		
Group "B" Arrests	Adult	Juvenile	
Bad Checks	1	0	
Curfew/Vagrancy	0	2	
Disorderly Conduct	27	6	
DUI	321	3	
Drunkenness	0	1	
Family Offense-nonviolent	40	0	
Liquor Law Violation	23	10	
Peeping Tom	0	0	
Runaways	0	38	
Trespass	16	0	
All Other Offenses	1,760	105	
Total Group "B"	2,188	165	

Agency/County Information

page 176

Kootenai County Total

55.2

Population: 150,107 County: Kootenai

 Offense total 	8,969
% change from 2014	-7.4
 # of cleared offenses 	4 951

Offense Overview

Percent cleared

- Group "A" Crime Rate per 100,000 population 5975.1
- Summary based reporting crime rate per 100,000 population is calculated for other state crime comparisons only. 2501.5

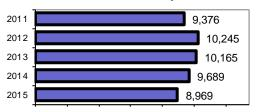
Arrest Overview

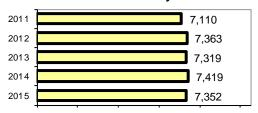
 Arrest total 	7,352
% change from 2014	-0.9
 Adult arrest total 	6,477
 Juvenile arrest total 	875

Arrest Rate per 100,000 population 4897.8

	Offenses		Arrests	
Group "A" Offenses	# Reported	# Cleared	Adult	Juvenile
Murder	2	0	0	0
Negligent Manslaughter	0	0	0	0
Rape	63	39	19	2
Robbery	33	16	13	0
Aggravated Assault	285	236	133	8
Burglary	660	128	89	14
Larceny	2,472	757	599	133
Motor Vehicle Theft	179	39	11	1
Arson	61	14	2	5
Simple Assault	1,448	1,225	572	85
Intimidation	134	91	47	3
Bribery	1	1	0	0
Counterfeiting/Forgery	61	18	12	0
Vandalism	879	200	61	29
Drug/Narcotics	1,057	970	842	96
Drug Equipment	1,056	965	215	27
Embezzlement	11	6	4	0
Extortion/Blackmail	1	0	0	0
Fraud	254	61	25	3
Gambling	0	0	0	0
Kidnapping	18	16	16	0
Pornography	17	3	2	0
Prostitution	9	6	6	0
Sodomy	7	4	0	1
Sexual Assault w/Object	4	2	1	1
Fondling	72	35	21	9
Incest	2	0	0	0
Statutory Rape	10	5	2	0
Stolen Property	62	48	44	6
Weapon Law Violation	111	66	22	4
Total Group "A"	8,969	4,951	2,758	427

Total Offenses - 5 year trend





	Arrests		
Group "B" Arrests	Adult	Juvenile	
Bad Checks	7	0	
Curfew/Vagrancy	4	25	
Disorderly Conduct	125	15	
DUI	730	5	
Drunkenness	0	3	
Family Offense-nonviolent	116	0	
Liquor Law Violation	150	31	
Peeping Tom	1	0	
Runaways	0	117	
Trespass	50	5	
All Other Offenses	2,536	247	
Total Group "B"	3,719	448	

Agency/County Information

page 177