Agency 2015 Crime Report

Salmon Police Department

Population: 3,013 County: Lemhi

| Offense Overview | |
|---|-------|
| Offense total | 71 |
| % change from 2014 | -32.4 |
| # of cleared offenses | 34 |
| Percent cleared | 47.9 |
| | |

- Group "A" Crime Rate per 100,000 population 2356.5
- Summary based reporting crime rate per 100,000 population is calculated for other state crime comparisons only.

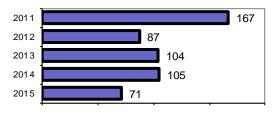
Arrest Overview

| Arrest total | 47 |
|---|-------|
| % change from 2014 | -38.2 |
| Adult arrest total | 39 |
| Juvenile arrest total | 8 |

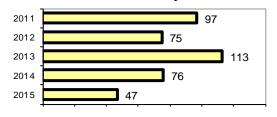
Arrest Rate per 100,000 population 1559.9

| | Offe | nses | Arre | ests |
|-------------------------|------------|-----------|-------|----------|
| Group "A" Offenses | # Reported | # Cleared | Adult | Juvenile |
| Murder | 0 | 0 | 0 | 0 |
| Negligent Manslaughter | 0 | 0 | 0 | 0 |
| Rape | 0 | 0 | 0 | 0 |
| Robbery | 0 | 0 | 0 | 0 |
| Aggravated Assault | 3 | 1 | 1 | 0 |
| Burglary | 11 | 6 | 2 | 4 |
| Larceny | 13 | 2 | 2 | 0 |
| Motor Vehicle Theft | 0 | 0 | 0 | 0 |
| Arson | 0 | 0 | 0 | 0 |
| Simple Assault | 8 | 5 | 4 | 0 |
| Intimidation | 12 | 9 | 9 | 0 |
| Bribery | 0 | 0 | 0 | 0 |
| Counterfeiting/Forgery | 0 | 0 | 0 | 0 |
| Vandalism | 9 | 1 | 0 | 0 |
| Drug/Narcotics | 6 | 4 | 4 | 0 |
| Drug Equipment | 8 | 5 | 2 | 0 |
| Embezzlement | 0 | 0 | 0 | 0 |
| Extortion/Blackmail | 0 | 0 | 0 | 0 |
| Fraud | 0 | 0 | 0 | 0 |
| Gambling | 0 | 0 | 0 | 0 |
| Kidnapping | 0 | 0 | 0 | 0 |
| Pornography | 0 | 0 | 0 | 0 |
| Prostitution | 0 | 0 | 0 | 0 |
| Sodomy | 0 | 0 | 0 | 0 |
| Sexual Assault w/Object | 0 | 0 | 0 | 0 |
| Fondling | 0 | 0 | 0 | 0 |
| Incest | 0 | 0 | 0 | 0 |
| Statutory Rape | 0 | 0 | 0 | 0 |
| Stolen Property | 0 | 0 | 0 | 0 |
| Weapon Law Violation | 1 | 1 | 0 | 0 |
| Total Group "A" | 71 | 34 | 24 | 4 |

Total Offenses - 5 year trend



Total Arrests - 5 year trend



| | Arrests | |
|---------------------------|---------|----------|
| Group "B" Arrests | Adult | Juvenile |
| Bad Checks | 0 | 0 |
| Curfew/Vagrancy | 0 | 3 |
| Disorderly Conduct | 2 | 0 |
| DUI | 11 | 0 |
| Drunkenness | 0 | 0 |
| Family Offense-nonviolent | 0 | 0 |
| Liquor Law Violation | 0 | 0 |
| Peeping Tom | 0 | 0 |
| Runaways | 0 | 0 |
| Trespass | 1 | 0 |
| All Other Offenses | 1 | 1 |
| Total Group "B" | 15 | 4 |

Agency/County Information

page 181

2015 Crime In Idaho

Agency 2015 Crime Report

Lemhi County Sheriff

Population: 4,677 County: Lemhi

| | Offe | nses | Arre | ests |
|-------------------------|------------|-----------|-------|----------|
| Group "A" Offenses | # Reported | # Cleared | Adult | Juvenile |
| Murder | 0 | 0 | 0 | 0 |
| Negligent Manslaughter | 0 | 0 | 0 | 0 |
| Rape | 0 | 0 | 0 | 0 |
| Robbery | 0 | 0 | 0 | 0 |
| Aggravated Assault | 5 | 4 | 4 | 0 |
| Burglary | 1 | 1 | 1 | 0 |
| Larceny | 8 | 1 | 2 | 0 |
| Motor Vehicle Theft | 1 | 1 | 1 | 0 |
| Arson | 0 | 0 | 0 | 0 |
| Simple Assault | 3 | 1 | 1 | 0 |
| Intimidation | 0 | 0 | 0 | 0 |
| Bribery | 0 | 0 | 0 | 0 |
| Counterfeiting/Forgery | 0 | 0 | 0 | 0 |
| Vandalism | 4 | 1 | 1 | 0 |
| Drug/Narcotics | 21 | 21 | 27 | 0 |
| Drug Equipment | 19 | 19 | 1 | 0 |
| Embezzlement | 0 | 0 | 0 | 0 |
| Extortion/Blackmail | 0 | 0 | 0 | 0 |
| Fraud | 2 | 0 | 0 | 0 |
| Gambling | 0 | 0 | 0 | 0 |
| Kidnapping | 0 | 0 | 0 | 0 |
| Pornography | 0 | 0 | 0 | 0 |
| Prostitution | 0 | 0 | 0 | 0 |
| Sodomy | 0 | 0 | 0 | 0 |
| Sexual Assault w/Object | 0 | 0 | 0 | 0 |
| Fondling | 0 | 0 | 0 | 0 |
| Incest | 0 | 0 | 0 | 0 |
| Statutory Rape | 0 | 0 | 0 | 0 |
| Stolen Property | 0 | 0 | 0 | 0 |
| Weapon Law Violation | 0 | 0 | 0 | 0 |
| Total Group "A" | 64 | 49 | 38 | 0 |

Offense Overview

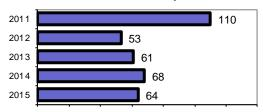
- Offense total 64
 % change from 2014 -5.9
 # of cleared offenses 49
 Percent cleared 76.6
- Group "A" Crime Rate per 100,000 population 1368.4
- Summary based reporting crime rate per 100,000 population is calculated for other state crime comparisons only.
 320.7

Arrest Overview

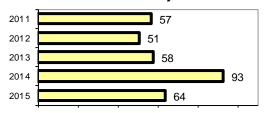
| Arrest total | 64 |
|---|-------|
| % change from 2014 | -31.2 |
| Adult arrest total | 63 |
| Juvenile arrest total | 1 |

Arrest Rate per 100,000 population 1368.4

Total Offenses - 5 year trend



Total Arrests - 5 year trend



| | Arrests | | |
|---------------------------|---------|----------|--|
| Group "B" Arrests | Adult | Juvenile | |
| Bad Checks | 0 | 0 | |
| Curfew/Vagrancy | 0 | 0 | |
| Disorderly Conduct | 1 | 0 | |
| DUI | 18 | 0 | |
| Drunkenness | 0 | 0 | |
| Family Offense-nonviolent | 1 | 0 | |
| Liquor Law Violation | 0 | 0 | |
| Peeping Tom | 0 | 0 | |
| Runaways | 0 | 1 | |
| Trespass | 0 | 0 | |
| All Other Offenses | 5 | 0 | |
| Total Group "B" | 25 | 1 | |

Agency/County Information

page 182

2015 Crime In Idaho

Agency 2015 Crime Report

Lemhi County Total

Population: 7,690 County: Lemhi

| Offense Overview | |
|--|--------|
| Offense total | 135 |
| % change from 2014 | -22.0 |
| # of cleared offenses | 83 |
| Percent cleared | 61.5 |
| | |
| Group "A" Crime Rate | |
| per 100,000 population | 1755.5 |

 Summary based reporting crime rate per 100,000 population is calculated for other state crime comparisons only.

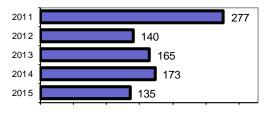
Arrest Overview

| Arrest total | 111 |
|---|-------|
| % change from 2014 | -34.3 |
| Adult arrest total | 102 |
| Juvenile arrest total | 9 |

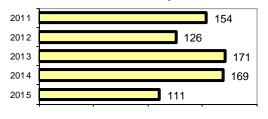
• Arrest Rate per 100,000 population 1443.4

| | Offe | nses | Arre | ests |
|-------------------------|------------|-----------|-------|----------|
| Group "A" Offenses | # Reported | # Cleared | Adult | Juvenile |
| Murder | 0 | 0 | 0 | 0 |
| Negligent Manslaughter | 0 | 0 | 0 | 0 |
| Rape | 0 | 0 | 0 | 0 |
| Robbery | 0 | 0 | 0 | 0 |
| Aggravated Assault | 8 | 5 | 5 | 0 |
| Burglary | 12 | 7 | 3 | 4 |
| Larceny | 21 | 3 | 4 | 0 |
| Motor Vehicle Theft | 1 | 1 | 1 | 0 |
| Arson | 0 | 0 | 0 | 0 |
| Simple Assault | 11 | 6 | 5 | 0 |
| Intimidation | 12 | 9 | 9 | 0 |
| Bribery | 0 | 0 | 0 | 0 |
| Counterfeiting/Forgery | 0 | 0 | 0 | 0 |
| Vandalism | 13 | 2 | 1 | 0 |
| Drug/Narcotics | 27 | 25 | 31 | 0 |
| Drug Equipment | 27 | 24 | 3 | 0 |
| Embezzlement | 0 | 0 | 0 | 0 |
| Extortion/Blackmail | 0 | 0 | 0 | 0 |
| Fraud | 2 | 0 | 0 | 0 |
| Gambling | 0 | 0 | 0 | 0 |
| Kidnapping | 0 | 0 | 0 | 0 |
| Pornography | 0 | 0 | 0 | 0 |
| Prostitution | 0 | 0 | 0 | 0 |
| Sodomy | 0 | 0 | 0 | 0 |
| Sexual Assault w/Object | 0 | 0 | 0 | 0 |
| Fondling | 0 | 0 | 0 | 0 |
| Incest | 0 | 0 | 0 | 0 |
| Statutory Rape | 0 | 0 | 0 | 0 |
| Stolen Property | 0 | 0 | 0 | 0 |
| Weapon Law Violation | 1 | 1 | 0 | 0 |
| Total Group "A" | 135 | 83 | 62 | 4 |

Total Offenses -5 year trend



Total Arrests - 5 year trend



| | Arrests | | |
|---------------------------|---------|----------|--|
| Group "B" Arrests | Adult | Juvenile | |
| Bad Checks | 0 | 0 | |
| Curfew/Vagrancy | 0 | 3 | |
| Disorderly Conduct | 3 | 0 | |
| DUI | 29 | 0 | |
| Drunkenness | 0 | 0 | |
| Family Offense-nonviolent | 1 | 0 | |
| Liquor Law Violation | 0 | 0 | |
| Peeping Tom | 0 | 0 | |
| Runaways | 0 | 1 | |
| Trespass | 1 | 0 | |
| All Other Offenses | 6 | 1 | |
| Total Group "B" | 40 | 5 | |

Agency/County Information

page 183