# Agency 2015 Crime Report

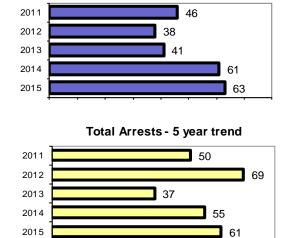
## Kamiah Marshal

Population: 1,298 County: Lewis

			Offe	nses	Arre	ests
		Group "A" Offenses	# Reported	# Cleared	Adult	Juvenile
		Murder	0	0	0	0
Offense Overview		Negligent Manslaughter	0	0	0	0
<ul> <li>Offense total</li> </ul>	63	Rape	1	0	0	0
<ul><li>% change from 2014</li></ul>	3.3	Robbery	0	0	0	0
<ul><li># of cleared offenses</li></ul>	48	Aggravated Assault	6	6	5	0
<ul> <li>Percent cleared</li> </ul>	76.2	Burglary	5	3	2	0
		Larceny	6	3	1	0
<ul> <li>Group "A" Crime Rate</li> </ul>		Motor Vehicle Theft	9	5	1	0
per 100,000 population	4853.6	Arson	0	0	0	0
		Simple Assault	13	11	7	0
<ul> <li>Summary based reporting</li> </ul>	ng	Intimidation	4	3	2	0
crime rate per 100,000		Bribery	0	0	0	0
population is calculated		Counterfeiting/Forgery	3	2	2	0
for other state crime		Vandalism	4	4	1	1
comparisons only.	2080.1	Drug/Narcotics	3	3	2	0
		Drug Equipment	4	4	4	0
		Embezzlement	0	0	0	0
		Extortion/Blackmail	0	0	0	0
Arrest Overview		Fraud	1	1	1	0
<ul> <li>Arrest total</li> </ul>	61	Gambling	0	0	0	0
<ul><li>% change from 2014</li></ul>	10.9	Kidnapping	0	0	0	0
<ul> <li>Adult arrest total</li> </ul>	58	Pornography	0	0	0	0
<ul> <li>Juvenile arrest total</li> </ul>	3	Prostitution	0	0	0	0
		Sodomy	0	0	0	0
<ul> <li>Arrest Rate per</li> </ul>		Sexual Assault w/Object	1	1	0	0
100,000 population	4699.5	Fondling	1	0	0	0
		Incest	0	0	0	0
		Statutory Rape	0	0	0	0
		Stolen Property	1	1	1	0
		Weapon Law Violation	1	1	0	0

Total Group "A"

### Total Offenses - 5 year trend



	Arrests		
Group "B" Arrests	Adult	Juvenile	
Bad Checks	0	0	
Curfew/Vagrancy	0	0	
Disorderly Conduct	4	0	
DUI	8	0	
Drunkenness	0	0	
Family Offense-nonviolent	0	0	
Liquor Law Violation	2	0	
Peeping Tom	0	0	
Runaways	0	0	
Trespass	4	0	
All Other Offenses	11	2	
Total Group "B"	29	2	

63

page 184

29

# Agency 2015 Crime Report

# Lewis County Sheriff

Population: County: 2,558 Lewis

### Offense Overview

<ul> <li>Offense total</li> </ul>	93
<ul><li>% change from 2014</li></ul>	5.7
<ul><li># of cleared offenses</li></ul>	40
<ul> <li>Percent cleared</li> </ul>	43.0

- Group "A" Crime Rate per 100,000 population 3635.7
- Summary based reporting crime rate per 100,000 population is calculated for other state crime comparisons only.

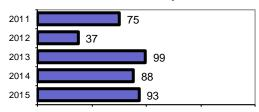
### **Arrest Overview**

39
-2.5
37
2

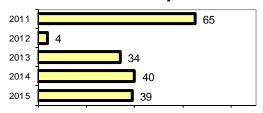
Arrest Rate per 100,000 population 1524.6

	Offenses		Arre	Arrests	
Group "A" Offenses	# Reported	# Cleared	Adult	Juvenile	
Murder	0	0	0	0	
Negligent Manslaughter	0	0	0	0	
Rape	0	0	0	0	
Robbery	0	0	0	0	
Aggravated Assault	2	2	2	0	
Burglary	18	0	0	0	
Larceny	7	0	0	0	
Motor Vehicle Theft	4	3	0	0	
Arson	0	0	0	0	
Simple Assault	21	11	10	0	
Intimidation	3	0	0	0	
Bribery	0	0	0	0	
Counterfeiting/Forgery	1	0	0	0	
Vandalism	5	1	0	0	
Drug/Narcotics	10	10	9	1	
Drug Equipment	12	12	9	0	
Embezzlement	0	0	0	0	
Extortion/Blackmail	0	0	0	0	
Fraud	6	0	0	0	
Gambling	0	0	0	0	
Kidnapping	0	0	0	0	
Pornography	0	0	0	0	
Prostitution	0	0	0	0	
Sodomy	0	0	0	0	
Sexual Assault w/Object	0	0	0	0	
Fondling	0	0	0	0	
Incest	0	0	0	0	
Statutory Rape	0	0	0	0	
Stolen Property	1	0	0	0	
Weapon Law Violation	3	1	0	0	
Total Group "A"	93	40	30	1	

### Total Offenses - 5 year trend



### Total Arrests - 5 year trend



	Arrests		
Group "B" Arrests	Adult	Juvenile	
Bad Checks	0	0	
Curfew/Vagrancy	0	0	
Disorderly Conduct	0	0	
DUI	5	0	
Drunkenness	0	0	
Family Offense-nonviolent	0	0	
Liquor Law Violation	0	1	
Peeping Tom	0	0	
Runaways	0	0	
Trespass	0	0	
All Other Offenses	2	0	
Total Group "B"	7	1	

Agency/County Information

page 185

2015 Crime In Idaho

# Agency 2015 Crime Report

# Lewis County Total

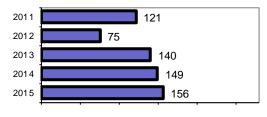
Population: 3,856 County: Lewis

			Offe	nses	Arre	ests
		Group "A" Offenses	# Reported	# Cleared	Adult	Juvenile
		Murder	0	0	0	0
Offense Overview		Negligent Manslaughter	0	0	0	0
<ul> <li>Offense total</li> </ul>	156	Rape	1	0	0	0
<ul><li>% change from 2014</li></ul>	4.7	Robbery	0	0	0	0
<ul><li># of cleared offenses</li></ul>	88	Aggravated Assault	8	8	7	0
<ul> <li>Percent cleared</li> </ul>	56.4	Burglary	23	3	2	0
		Larceny	13	3	1	0
<ul> <li>Group "A" Crime Rate</li> </ul>		Motor Vehicle Theft	13	8	1	0
per 100,000 population	4045.6	Arson	0	0	0	0
		Simple Assault	34	22	17	0
<ul> <li>Summary based reportir</li> </ul>	ng	Intimidation	7	3	2	0
crime rate per 100,000		Bribery	0	0	0	0
population is calculated		Counterfeiting/Forgery	4	2	2	0
for other state crime		Vandalism	9	5	1	1
comparisons only.	1504.1	Drug/Narcotics	13	13	11	1
		Drug Equipment	16	16	13	0
		Embezzlement	0	0	0	0
		Extortion/Blackmail	0	0	0	0
Arrest Overview		Fraud	7	1	1	0
<ul> <li>Arrest total</li> </ul>	100	Gambling	0	0	0	0
<ul><li>% change from 2014</li></ul>	5.3	Kidnapping	0	0	0	0
<ul> <li>Adult arrest total</li> </ul>	95	Pornography	0	0	0	0
<ul> <li>Juvenile arrest total</li> </ul>	5	Prostitution	0	0	0	0
		Sodomy	0	0	0	0
<ul> <li>Arrest Rate per</li> </ul>		Sexual Assault w/Object	1	1	0	0
100,000 population	2593.4	Fondling	1	0	0	0
		Incest	0	0	0	0
		Statutory Rape	0	0	0	0
		Stolen Property	2	1	1	0
		1		_ 1	_	_

Weapon Law Violation

Total Group "A"

### Total Offenses - 5 year trend



# Total Arrests - 5 year trend 2011 2012 73 2013 71 2014 95 100

	Arrests		
Group "B" Arrests	Adult	Juvenile	
Bad Checks	0	0	
Curfew/Vagrancy	0	0	
Disorderly Conduct	4	0	
DUI	13	0	
Drunkenness	0	0	
Family Offense-nonviolent	0	0	
Liquor Law Violation	2	1	
Peeping Tom	0	0	
Runaways	0	0	
Trespass	4	0	
All Other Offenses	13	2	
Total Group "B"	36	3	

156

Agency/County Information

page 186

0