Agency 2015 Crime Report

Shoshone Police Department

Population: 1,500 County: Lincoln

| Offense Overview | |
|---|------|
| Offense total | 90 |
| % change from 2014 | 91.5 |
| # of cleared offenses | 59 |
| Percent cleared | 65.6 |

- Group "A" Crime Rate per 100,000 population 6000.0
- Summary based reporting crime rate per 100,000 population is calculated for other state crime comparisons only.

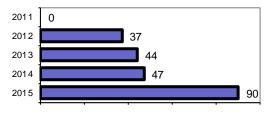
Arrest Overview

| 70 |
|------|
| 25.0 |
| 60 |
| 10 |
| |

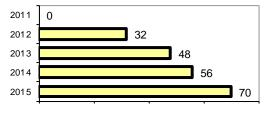
Arrest Rate per 100,000 population 4666.7

| | Offenses | | Arrests | |
|-------------------------|------------|-----------|---------|----------|
| Group "A" Offenses | # Reported | # Cleared | Adult | Juvenile |
| Murder | 0 | 0 | 0 | 0 |
| Negligent Manslaughter | 0 | 0 | 0 | 0 |
| Rape | 1 | 1 | 1 | 0 |
| Robbery | 0 | 0 | 0 | 0 |
| Aggravated Assault | 3 | 3 | 3 | 0 |
| Burglary | 3 | 1 | 0 | 1 |
| Larceny | 11 | 2 | 2 | 2 |
| Motor Vehicle Theft | 1 | 0 | 0 | 0 |
| Arson | 0 | 0 | 0 | 0 |
| Simple Assault | 22 | 18 | 13 | 0 |
| Intimidation | 7 | 6 | 2 | 2 |
| Bribery | 0 | 0 | 0 | 0 |
| Counterfeiting/Forgery | 0 | 0 | 0 | 0 |
| Vandalism | 7 | 1 | 1 | 0 |
| Drug/Narcotics | 14 | 12 | 11 | 2 |
| Drug Equipment | 13 | 12 | 0 | 0 |
| Embezzlement | 1 | 1 | 1 | 0 |
| Extortion/Blackmail | 0 | 0 | 0 | 0 |
| Fraud | 5 | 0 | 0 | 0 |
| Gambling | 0 | 0 | 0 | 0 |
| Kidnapping | 0 | 0 | 0 | 0 |
| Pornography | 0 | 0 | 0 | 0 |
| Prostitution | 0 | 0 | 0 | 0 |
| Sodomy | 0 | 0 | 0 | 0 |
| Sexual Assault w/Object | 0 | 0 | 0 | 0 |
| Fondling | 0 | 0 | 0 | 0 |
| Incest | 0 | 0 | 0 | 0 |
| Statutory Rape | 0 | 0 | 0 | 0 |
| Stolen Property | 0 | 0 | 0 | 0 |
| Weapon Law Violation | 2 | 2 | 1 | 0 |
| Total Group "A" | 90 | 59 | 35 | 7 |

Total Offenses - 5 year trend



Total Arrests - 5 year trend



| | Arrests | | |
|---------------------------|----------------|---|--|
| Group "B" Arrests | Adult Juvenile | | |
| Bad Checks | 0 | 0 | |
| Curfew/Vagrancy | 0 | 0 | |
| Disorderly Conduct | 3 | 0 | |
| DUI | 6 | 1 | |
| Drunkenness | 0 | 0 | |
| Family Offense-nonviolent | 1 | 0 | |
| Liquor Law Violation | 1 | 1 | |
| Peeping Tom | 0 | 0 | |
| Runaways | 0 | 0 | |
| Trespass | 0 | 0 | |
| All Other Offenses | 14 | 1 | |
| Total Group "B" | 25 | 3 | |

Agency/County Information

page 187

2015 Crime In Idaho

Agency 2015 Crime Report

Lincoln County Sheriff

Population: 3
County: Lir

3,855 Lincoln

Offense Overview

| Offense total | 86 |
|---|------|
| % change from 2014 | 95.5 |
| # of cleared offenses | 81 |
| Percent cleared | 94.2 |

- Group "A" Crime Rate per 100,000 population 2230.9
- Summary based reporting crime rate per 100,000 population is calculated for other state crime comparisons only. 233.5

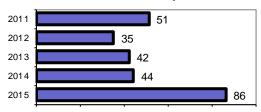
Arrest Overview

| Arrest total | 74 |
|---|------|
| % change from 2014 | 54.2 |
| Adult arrest total | 66 |
| Juvenile arrest total | 8 |

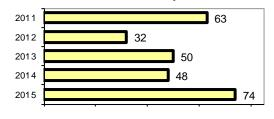
Arrest Rate per 100,000 population 1919.6

| | Offe | nses | Arre | ests |
|-------------------------|------------|-----------|-------|----------|
| Group "A" Offenses | # Reported | # Cleared | Adult | Juvenile |
| Murder | 0 | 0 | 0 | 0 |
| Negligent Manslaughter | 0 | 0 | 0 | 0 |
| Rape | 4 | 4 | 2 | 0 |
| Robbery | 0 | 0 | 0 | 0 |
| Aggravated Assault | 5 | 4 | 2 | 1 |
| Burglary | 0 | 0 | 0 | 0 |
| Larceny | 0 | 0 | 0 | 0 |
| Motor Vehicle Theft | 0 | 0 | 0 | 0 |
| Arson | 0 | 0 | 0 | 0 |
| Simple Assault | 23 | 21 | 11 | 0 |
| Intimidation | 3 | 2 | 0 | 2 |
| Bribery | 0 | 0 | 0 | 0 |
| Counterfeiting/Forgery | 1 | 1 | 2 | 0 |
| Vandalism | 6 | 5 | 1 | 0 |
| Drug/Narcotics | 17 | 17 | 17 | 3 |
| Drug Equipment | 18 | 18 | 2 | 0 |
| Embezzlement | 0 | 0 | 0 | 0 |
| Extortion/Blackmail | 0 | 0 | 0 | 0 |
| Fraud | 0 | 0 | 0 | 0 |
| Gambling | 0 | 0 | 0 | 0 |
| Kidnapping | 0 | 0 | 0 | 0 |
| Pornography | 1 | 1 | 0 | 0 |
| Prostitution | 0 | 0 | 0 | 0 |
| Sodomy | 4 | 4 | 0 | 1 |
| Sexual Assault w/Object | 3 | 3 | 0 | 0 |
| Fondling | 1 | 1 | 1 | 0 |
| Incest | 0 | 0 | 0 | 0 |
| Statutory Rape | 0 | 0 | 0 | 0 |
| Stolen Property | 0 | 0 | 0 | 0 |
| Weapon Law Violation | 0 | 0 | 0 | 0 |
| Total Group "A" | 86 | 81 | 38 | 7 |

Total Offenses - 5 year trend



Total Arrests - 5 year trend



| | Arrests | | |
|---------------------------|----------------|---|--|
| Group "B" Arrests | Adult Juvenile | | |
| Bad Checks | 0 | 0 | |
| Curfew/Vagrancy | 0 | 0 | |
| Disorderly Conduct | 0 | 0 | |
| DUI | 20 | 0 | |
| Drunkenness | 0 | 0 | |
| Family Offense-nonviolent | 0 | 0 | |
| Liquor Law Violation | 6 | 1 | |
| Peeping Tom | 0 | 0 | |
| Runaways | 0 | 0 | |
| Trespass | 0 | 0 | |
| All Other Offenses | 2 | 0 | |
| Total Group "B" | 28 | 1 | |

Agency/County Information

page 188

2015 Crime In Idaho

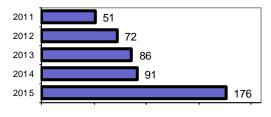
Agency 2015 Crime Report

Lincoln County Total

Population: 5,355 County: Lincoln

| | | | Offe | nses | Arre | ests |
|--|--------|-------------------------|------------|-----------|-------|----------|
| | | Group "A" Offenses | # Reported | # Cleared | Adult | Juvenile |
| | | Murder | 0 | 0 | 0 | 0 |
| Offense Overview | | Negligent Manslaughter | 0 | 0 | 0 | 0 |
| Offense total | 176 | Rape | 5 | 5 | 3 | 0 |
| % change from 2014 | 93.4 | Robbery | 0 | 0 | 0 | 0 |
| # of cleared offenses | 140 | Aggravated Assault | 8 | 7 | 5 | 1 |
| Percent cleared | 79.5 | Burglary | 3 | 1 | 0 | 1 |
| | | Larceny | 11 | 2 | 2 | 2 |
| Group "A" Crime Rate | | Motor Vehicle Theft | 1 | 0 | 0 | 0 |
| per 100,000 population | 3286.6 | Arson | 0 | 0 | 0 | 0 |
| | | Simple Assault | 45 | 39 | 24 | 0 |
| Summary based reportir | ng | Intimidation | 10 | 8 | 2 | 4 |
| crime rate per 100,000 | | Bribery | 0 | 0 | 0 | 0 |
| population is calculated | | Counterfeiting/Forgery | 1 | 1 | 2 | 0 |
| for other state crime | | Vandalism | 13 | 6 | 2 | 0 |
| comparisons only. | 522.9 | Drug/Narcotics | 31 | 29 | 28 | 5 |
| | | Drug Equipment | 31 | 30 | 2 | 0 |
| | | Embezzlement | 1 | 1 | 1 | 0 |
| | | Extortion/Blackmail | 0 | 0 | 0 | 0 |
| Arrest Overview | | Fraud | 5 | 0 | 0 | 0 |
| Arrest total | 144 | Gambling | 0 | 0 | 0 | 0 |
| % change from 2014 | 38.5 | Kidnapping | 0 | 0 | 0 | 0 |
| Adult arrest total | 126 | Pornography | 1 | 1 | 0 | 0 |
| Juvenile arrest total | 18 | Prostitution | 0 | 0 | 0 | 0 |
| | | Sodomy | 4 | 4 | 0 | 1 |
| Arrest Rate per | | Sexual Assault w/Object | 3 | 3 | 0 | 0 |
| 100,000 population | 2689.1 | Fondling | 1 | 1 | 1 | 0 |
| | | Incest | 0 | 0 | 0 | 0 |
| | | Statutory Rape | 0 | 0 | 0 | 0 |
| | | Stolen Property | 0 | 0 | 0 | 0 |
| | | Weapon Law Violation | 2 | 2 | 1 | 0 |
| | | Total Group "A" | 176 | 140 | 73 | 14 |

Total Offenses - 5 year trend



Total Arrests - 5 year trend 2011 63 2012 64 2013 98 2014 2015 144

| | Arrests | | |
|---------------------------|---------|----------|--|
| Group "B" Arrests | Adult | Juvenile | |
| Bad Checks | 0 | 0 | |
| Curfew/Vagrancy | 0 | 0 | |
| Disorderly Conduct | 3 | 0 | |
| DUI | 26 | 1 | |
| Drunkenness | 0 | 0 | |
| Family Offense-nonviolent | 1 | 0 | |
| Liquor Law Violation | 7 | 2 | |
| Peeping Tom | 0 | 0 | |
| Runaways | 0 | 0 | |
| Trespass | 0 | 0 | |
| All Other Offenses | 16 | 1 | |
| Total Group "B" | 53 | 4 | |

Agency/County Information

page 189