Agency 2015 Crime Report

Lewiston Police Department

Population:
County: No

32,621 Nez Perce

 Offense total 	2,080
% change from 2014	-15.1
# of cleared offenses	874
 Percent cleared 	42.0

- Group "A" Crime Rate per 100,000 population 6376.3
- Summary based reporting crime rate per 100,000 population is calculated for other state crime comparisons only. 3093.1

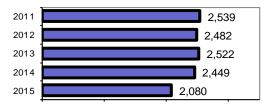
Arrest Overview

 Arrest total 	1,029
% change from 2014	-41.8
 Adult arrest total 	883
 Juvenile arrest total 	146

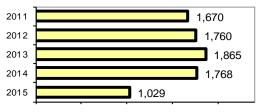
Arrest Rate per 100,000 population 3154.4

	Offe	nses	Arre	ests
Group "A" Offenses	# Reported	# Cleared	Adult	Juvenile
Murder	2	1	1	0
Negligent Manslaughter	0	0	0	0
Rape	22	5	2	0
Robbery	8	5	4	0
Aggravated Assault	41	29	24	3
Burglary	152	31	25	0
Larceny	691	144	135	16
Motor Vehicle Theft	90	8	4	0
Arson	3	1	1	0
Simple Assault	239	192	122	42
Intimidation	3	2	2	0
Bribery	0	0	0	0
Counterfeiting/Forgery	30	3	0	0
Vandalism	263	56	24	15
Drug/Narcotics	188	180	152	24
Drug Equipment	189	185	95	9
Embezzlement	4	0	0	0
Extortion/Blackmail	0	0	0	0
Fraud	86	8	5	0
Gambling	0	0	0	0
Kidnapping	0	0	0	0
Pornography	2	0	0	0
Prostitution	0	0	0	0
Sodomy	1	0	0	0
Sexual Assault w/Object	1	0	0	0
Fondling	17	2	4	1
Incest	2	1	0	0
Statutory Rape	0	0	0	0
Stolen Property	18	3	1	0
Weapon Law Violation	28	18	4	1
Total Group "A"	2,080	874	605	111

Total Offenses - 5 year trend



Total Arrests - 5 year trend



	Arrests	
Group "B" Arrests	Adult	Juvenile
Bad Checks	1	0
Curfew/Vagrancy	4	1
Disorderly Conduct	31	3
DUI	89	2
Drunkenness	0	0
Family Offense-nonviolent	13	0
Liquor Law Violation	56	26
Peeping Tom	0	0
Runaways	0	0
Trespass	12	0
All Other Offenses	72	3
Total Group "B"	278	35

page 197

Agency 2015 Crime Report

Nez Perce County Sheriff

Population: 8,803 County: Nez Perce

Offense Overview

Offense total	320
% change from 2014	-0.6
# of cleared offenses	219
 Percent cleared 	68 4

- Group "A" Crime Rate per 100,000 population 3635.1
- Summary based reporting crime rate per 100,000 population is calculated for other state crime comparisons only.


Arrest Overview

 Arrest total 	891
% change from 2014	4.6
 Adult arrest total 	874
 Juvenile arrest total 	17

Arrest Rate per 100,000 population 10121.5

	Offe	nses	Arre	ests
Group "A" Offenses	# Reported	# Cleared	Adult	Juvenile
Murder	0	0	0	0
Negligent Manslaughter	0	0	0	0
Rape	0	0	1	0
Robbery	0	0	0	0
Aggravated Assault	7	7	3	1
Burglary	27	6	7	2
Larceny	53	11	10	0
Motor Vehicle Theft	7	0	1	0
Arson	0	0	0	0
Simple Assault	51	46	40	1
Intimidation	2	2	0	0
Bribery	0	0	0	0
Counterfeiting/Forgery	0	0	0	0
Vandalism	24	4	2	0
Drug/Narcotics	70	68	65	3
Drug Equipment	67	65	23	0
Embezzlement	0	0	0	0
Extortion/Blackmail	0	0	0	0
Fraud	0	0	1	0
Gambling	0	0	0	0
Kidnapping	0	0	0	0
Pornography	0	0	0	0
Prostitution	0	0	0	0
Sodomy	0	0	0	0
Sexual Assault w/Object	0	0	0	0
Forcible	1	0	0	0
Incest	0	0	0	0
Statutory Rape	1	1	0	0
Stolen Property	1	1	2	0
Weapon Law Violation	9	8	3	0
Total Group "A"	320	219	158	7

Total Offenses - 5 year trend



Total Arrests - 5 year trend



	Arrests	
Group "B" Arrests	Adult	Juvenile
Bad Checks	0	0
Curfew/Vagrancy	0	0
Disorderly Conduct	16	1
DUI	51	0
Drunkenness	0	0
Family Offense-nonviolent	7	0
Liquor Law Violation	18	6
Peeping Tom	0	0
Runaways	0	0
Trespass	13	0
All Other Offenses	611	3
Total Group "B"	716	10

Agency/County Information

page 198

2015 Crime In Idaho

Agency 2015 Crime Report

Nez Perce County Total

Population: 41,424 County: Nez Perce

()ttanca i	ſΝωr	\/I \\
Offense (OVEI	AICM

 Offense total 	2,400
% change from 2014	-13.4
# of cleared offenses	1,093
 Percent cleared 	45.5

- Group "A" Crime Rate per 100,000 population 5793.7
- Summary based reporting crime rate per 100,000 population is calculated for other state crime comparisons only. 2662.7

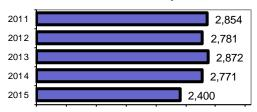
Arrest Overview

 Arrest total 	1,920
% change from 2014	-26.7
 Adult arrest total 	1,757
 Juvenile arrest total 	163

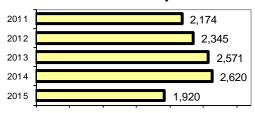
Arrest Rate per 100,000 population 4635.0

	Offenses		Arrests	
Group "A" Offenses	# Reported	# Cleared	Adult	Juvenile
Murder	2	1	1	0
Negligent Manslaughter	0	0	0	0
Rape	22	5	3	0
Robbery	8	5	4	0
Aggravated Assault	48	36	27	4
Burglary	179	37	32	2
Larceny	744	155	145	16
Motor Vehicle Theft	97	8	5	0
Arson	3	1	1	0
Simple Assault	290	238	162	43
Intimidation	5	4	2	0
Bribery	0	0	0	0
Counterfeiting/Forgery	30	3	0	0
Vandalism	287	60	26	15
Drug/Narcotics	258	248	217	27
Drug Equipment	256	250	118	9
Embezzlement	4	0	0	0
Extortion/Blackmail	0	0	0	0
Fraud	86	8	6	0
Gambling	0	0	0	0
Kidnapping	0	0	0	0
Pornography	2	0	0	0
Prostitution	0	0	0	0
Sodomy	1	0	0	0
Sexual Assault w/Object	1	0	0	0
Fondling	18	2	4	1
Incest	2	1	0	0
Statutory Rape	1	1	0	0
Stolen Property	19	4	3	0
Weapon Law Violation	37	26	7	1
Total Group "A"	2,400	1,093	763	118

Total Offenses - 5 year trend



Total Arrests - 5 year trend



Arrests	
Adult	Juvenile
1	0
4	1
47	4
140	2
0	0
20	0
74	32
0	0
0	0
25	0
683	6
994	45
	Adult 1 4 47 140 0 20 74 0 25 683

Agency/County Information

page 199

2015 Crime In Idaho