Fruitland Police Department

Population: County:

Offenses

5

243

5,015 Payette

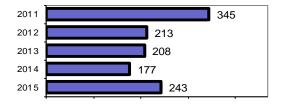
Arrests

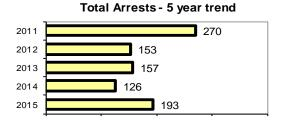
			5	11000	7410	2010
		Group "A" Offenses	# Reported	# Cleared	Adult	Juvenile
		Murder	0	0	0	0
Offense Overview		Negligent Manslaughter	0	0	0	0
 Offense total 	243	Rape	1	0	0	0
% change from 2014	37.3	Robbery	3	0	0	0
# of cleared offenses	117	Aggravated Assault	3	1	0	0
 Percent cleared 	48.1	Burglary	21	3	0	0
		Larceny	52	6	3	1
 Group "A" Crime Rate 		Motor Vehicle Theft	1	1	0	0
per 100,000 population	4845.5	Arson	0	0	0	0
		Simple Assault	2	0	1	0
 Summary based reportir 	ng	Intimidation	0	0	0	0
crime rate per 100,000		Bribery	0	0	0	0
population is calculated		Counterfeiting/Forgery	2	2	3	0
for other state crime		Vandalism	22	2	0	0
comparisons only.	1615.2	Drug/Narcotics	58	51	22	2
		Drug Equipment	46	43	7	1
		Embezzlement	0	0	0	0
		Extortion/Blackmail	1	0	0	0
Arrest Overview		Fraud	19	2	1	0
 Arrest total 	193	Gambling	0	0	0	0
% change from 2014	53.2	Kidnapping	0	0	0	0
 Adult arrest total 	180	Pornography	1	1	0	0
 Juvenile arrest total 	13	Prostitution	0	0	0	0
		Sodomy	0	0	1	0
 Arrest Rate per 		Sexual Assault w/Object	0	0	0	0
100,000 population	3848.5	Fondling	1	0	0	0
		Incest	0	0	0	0
		Statutory Rape	2	1	0	0
		Stolen Property	3	0	1	0
						_

Stolen Property Weapon Law Violation

Total Group "A"

Total Offenses - 5 year trend





	Ar	rests
Group "B" Arrests	Adult	Juvenile
Bad Checks	0	0
Curfew/Vagrancy	0	0
Disorderly Conduct	1	0
DUI	28	1
Drunkenness	3	0
Family Offense-nonviolent	97	6
Liquor Law Violation	10	2
Peeping Tom	0	0
Runaways	0	0
Trespass	1	0
All Other Offenses	0	0
Total Group "B"	140	9

Payette Police Department

Population: 7,408 County: Payette

Offense Overviev	
	AI
	w

 Offense total 	461
% change from 2014	-6.5
# of cleared offenses	283
Percent cleared	61 /

- Group "A" Crime Rate per 100,000 population 6223.0
- Summary based reporting crime rate per 100,000 population is calculated for other state crime comparisons only. 2429.8

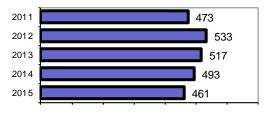
Arrest Overview

 Arrest total 	269
% change from 2014	-44.4
 Adult arrest total 	225
 Juvenile arrest total 	44

Arrest Rate per 100,000 population 3631.2

	Offe	nses	Arre	ests
Group "A" Offenses	# Reported	# Cleared	Adult	Juvenile
Murder	0	0	0	0
Negligent Manslaughter	0	0	0	0
Rape	5	3	0	0
Robbery	1	0	0	0
Aggravated Assault	16	14	17	3
Burglary	35	15	14	10
Larceny	111	35	19	11
Motor Vehicle Theft	11	3	1	0
Arson	1	1	0	0
Simple Assault	67	56	29	5
Intimidation	4	2	0	0
Bribery	0	0	0	0
Counterfeiting/Forgery	0	0	0	0
Vandalism	51	18	5	9
Drug/Narcotics	54	53	57	0
Drug Equipment	72	71	30	3
Embezzlement	0	0	0	0
Extortion/Blackmail	0	0	0	0
Fraud	17	2	1	0
Gambling	0	0	0	0
Kidnapping	2	1	1	0
Pornography	2	1	0	0
Prostitution	0	0	0	0
Sodomy	2	0	0	0
Sexual Assault w/Object	0	0	0	0
Fondling	5	4	0	0
Incest	0	0	0	0
Statutory Rape	1	1	1	0
Stolen Property	2	1	0	0
Weapon Law Violation	2	2	1	0
Total Group "A"	461	283	176	41

Total Offenses - 5 year trend



Total Arrests - 5 year trend



	Arrests	
Group "B" Arrests	Adult	Juvenile
Bad Checks	0	0
Curfew/Vagrancy	0	0
Disorderly Conduct	1	0
DUI	5	0
Drunkenness	0	0
Family Offense-nonviolent	2	0
Liquor Law Violation	1	0
Peeping Tom	0	0
Runaways	0	0
Trespass	0	0
All Other Offenses	40	3
Total Group "B"	49	3

Agency/County Information

page 205

Payette County Sheriff

Population: County: 12,018 Payette

Offense Overview

 Offense total 	285
% change from 2014	12.2
# of cleared offenses	165
 Percent cleared 	57.9

- Group "A" Crime Rate per 100,000 population 2371.4
- Summary based reporting crime rate per 100,000 population is calculated for other state crime comparisons only.

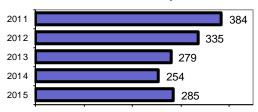
Arrest Overview

 Arrest total 	531
% change from 2014	17.7
 Adult arrest total 	515
 Juvenile arrest total 	16

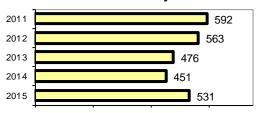
Arrest Rate per 100,000 population 4418.4

	Offe	nses	Arre	ests
Group "A" Offenses	# Reported	# Cleared	Adult	Juvenile
Murder	0	0	0	0
Negligent Manslaughter	0	0	0	0
Forcible Rape	2	1	0	0
Robbery	1	1	1	0
Aggravated Assault	15	13	9	0
Burglary	40	4	4	2
Larceny	57	10	5	2
Motor Vehicle Theft	6	3	0	0
Arson	0	0	0	0
Simple Assault	47	43	27	3
Intimidation	0	0	0	0
Bribery	0	0	0	0
Counterfeiting/Forgery	3	2	2	0
Vandalism	10	4	0	0
Drug/Narcotics	39	38	42	1
Drug Equipment	35	35	6	2
Embezzlement	0	0	0	0
Extortion/Blackmail	0	0	0	0
Fraud	18	0	0	0
Gambling	0	0	0	0
Kidnapping	1	1	2	0
Pornography	0	0	0	0
Prostitution	0	0	0	0
Forcible Sodomy	0	0	1	0
Sexual Assault w/Object	0	0	0	0
Forcible Fondling	3	3	0	1
Incest	0	0	0	0
Statutory Rape	1	1	0	0
Stolen Property	2	1	0	0
Weapon Law Violation	5	5	1	0
Total Group "A"	285	165	100	11

Total Offenses - 5 year trend



Total Arrests - 5 year trend



	Ar	rests
Group "B" Arrests	Adult	Juvenile
Bad Checks	0	0
Curfew/Vagrancy	0	0
Disorderly Conduct	2	0
DUI	19	0
Drunkenness	0	0
Family Offense-nonviolent	0	0
Liquor Law Violation	4	3
Peeping Tom	0	0
Runaways	0	0
Trespass	0	0
All Other Offenses	390	2
Total Group "B"	415	5

Agency/County Information

page 206

2015 Crime In Idaho

Payette County Total

Population: 24,441 County: Payette

	Offenses		Arrests	
Group "A" Offenses	# Reported	# Cleared	Adult	Juvenile
Murder	0	0	0	0
Negligent Manslaughter	0	0	0	0
Rape	8	4	0	0
Robbery	5	1	1	0
Aggravated Assault	34	28	26	3
Burglary	96	22	18	12
Larceny	220	51	27	14
Motor Vehicle Theft	18	7	1	0
Arson	1	1	0	0
Simple Assault	116	99	57	8
Intimidation	4	2	0	0
Bribery	0	0	0	0
Counterfeiting/Forgery	5	4	5	0
Vandalism	83	24	5	9
Drug/Narcotics	151	142	121	3
Drug Equipment	153	149	43	6
Embezzlement	0	0	0	0
Extortion/Blackmail	1	0	0	0
Fraud	54	4	2	0
Gambling	0	0	0	0
Kidnapping	3	2	3	0
Pornography	3	2	0	0
Prostitution	0	0	0	0
Sodomy	2	0	2	0
Sexual Assault w/Object	0	0	0	0
Fondling	9	7	0	1
Incest	0	0	0	0
Statutory Rape	4	3	1	0
Stolen Property	7	2	1	0
Weapon Law Violation	12	11	3	0

989

Offense Overview

 Offense total 	989
% change from 2014	7.0
# of cleared offenses	565
Percent cleared	57 1

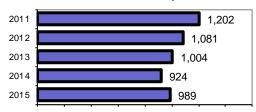
- Group "A" Crime Rate per 100,000 population 4046.5
- Summary based reporting crime rate per 100,000 population is calculated for other state crime comparisons only.

Arrest Overview


 Arrest total 	993
% change from 2014	-6.4
 Adult arrest total 	920
 Juvenile arrest total 	73

• Arrest Rate per 100,000 population 4062.8

Total Offenses - 5 year trend



Total Arrests - 5 year trend



	Arrests		
Group "B" Arrests	Adult	Juvenile	
Bad Checks	0	0	
Curfew/Vagrancy	0	0	
Disorderly Conduct	4	0	
DUI	52	1	
Drunkenness	3	0	
Family Offense-nonviolent	99	6	
Liquor Law Violation	15	5	
Peeping Tom	0	0	
Runaways	0	0	
Trespass	1	0	
All Other Offenses	430	5	
Total Group "B"	604	17	

565

316

56

Agency/County Information

page 207

Total Group "A"