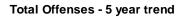
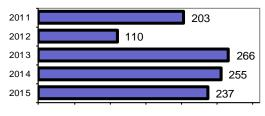
Kellogg Police Department

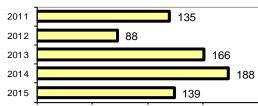
Population: 2,051 County: Shoshone

			enses	Arre	
	Group "A" Offenses	# Reported	# Cleared	Adult	Juvenile
	Murder	0	0	0	0
Offense Overview	Negligent Manslaughter	1	0	0	0
Offense total 23		1	0	0	0
• % change from 2014 -7	1 Robbery	1	0	0	0
• # of cleared offenses 9	3 Aggravated Assault	8	6	3	0
 Percent cleared 39 	2 Burglary	33	4	4	0
	Larceny	38	7	7	0
 Group "A" Crime Rate 	Motor Vehicle Theft	4	0	0	0
per 100,000 population 11555	3 Arson	2	0	0	0
	Simple Assault	44	27	22	0
 Summary based reporting 	Intimidation	4	1	1	0
crime rate per 100,000	Bribery	0	0	0	0
population is calculated	Counterfeiting/Forgery	2	1	1	0
for other state crime	Vandalism	37	5	2	0
comparisons only. 4241	8 Drug/Narcotics	24	20	16	1
	Drug Equipment	19	16	4	0
	Embezzlement	0	0	0	0
	Extortion/Blackmail	0	0	0	0
Arrest Overview	Fraud	4	1	0	0
Arrest total 13	9 Gambling	0	0	0	0
• % change from 2014 -26	1 Kidnapping	0	0	0	0
Adult arrest total 13	3 Pornography	0	0	0	0
 Juvenile arrest total 	6 Prostitution	0	0	0	0
	Sodomy	0	0	0	0
 Arrest Rate per 	Sexual Assault w/Object	0	0	0	0
100,000 population 6777	2 Fondling	8	2	2	0
	Incest	0	0	0	0
	Statutory Rape	0	0	0	0
	Stolen Property	4	2	2	0
	Weapon Law Violation	3	1	1	0
	Total Group "A"	237	93	65	1





Total Arrests - 5 year trend



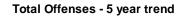
Agency/County Information

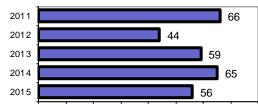
	Arrests		
Group "B" Arrests	Adult	Juvenile	
Bad Checks	0	0	
Curfew/Vagrancy	0	0	
Disorderly Conduct	11	0	
DUI	18	0	
Drunkenness	0	0	
Family Offense-nonviolent	0	0	
Liquor Law Violation	2	0	
Peeping Tom	0	0	
Runaways	0	0	
Trespass	1	0	
All Other Offenses	36	5	
Total Group "B"	68	5	

Osburn Police Department

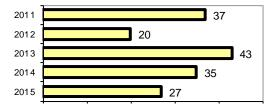
Population: 1,493 County: Shoshone

			Offe	nses	Arre	ests
		Group "A" Offenses	# Reported	# Cleared	Adult	Juvenile
		Murder	0	0	0	0
Offense Overview		Negligent Manslaughter	0	0	0	0
 Offense total 	56	Rape	0	0	0	0
 % change from 2014 	-13.8	Robbery	0	0	0	0
 # of cleared offenses 	24	Aggravated Assault	1	0	0	0
 Percent cleared 	42.9	Burglary	4	0	0	0
		Larceny	9	3	2	0
 Group "A" Crime Rate 		Motor Vehicle Theft	0	0	0	0
per 100,000 population	3750.8	Arson	0	0	0	0
		Simple Assault	14	8	3	0
 Summary based reportin 	g	Intimidation	8	0	0	0
crime rate per 100,000		Bribery	0	0	0	0
population is calculated		Counterfeiting/Forgery	1	0	0	0
for other state crime		Vandalism	5	1	0	0
comparisons only.	937.7	Drug/Narcotics	4	4	7	0
		Drug Equipment	6	6	0	0
		Embezzlement	0	0	0	0
		Extortion/Blackmail	0	0	0	0
Arrest Overview		Fraud	1	0	0	0
 Arrest total 	27	Gambling	0	0	0	0
 % change from 2014 	-22.9	Kidnapping	0	0	0	0
 Adult arrest total 	26	Pornography	0	0	0	0
 Juvenile arrest total 	1	Prostitution	0	0	0	0
		Sodomy	0	0	0	0
 Arrest Rate per 		Sexual Assault w/Object	1	0	0	0
100,000 population	1808.4	Fondling	1	1	1	0
		Incest	0	0	0	0
		Statutory Rape	0	0	0	0
		Stolen Property	1	1	1	0
		Weapon Law Violation	0	0	0	0
		Total Group "A"	56	24	14	0





Total Arrests - 5 year trend



Agency/County Information

	Arrests			
Group "B" Arrests	Adult	Juvenile		
Bad Checks	0	0		
Curfew/Vagrancy	0	0		
Disorderly Conduct	0	0		
DUI	3	0		
Drunkenness	1	1		
Family Offense-nonviolent	0	0		
Liquor Law Violation	0	0		
Peeping Tom	0	0		
Runaways	0	0		
Trespass	0	0		
All Other Offenses	8	0		
Total Group "B"	12	1		

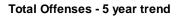
page 212

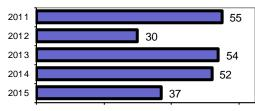
2015 Crime In Idaho

Pinehurst Police Department

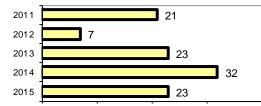
Population: 1,565 County: Shoshone

			Offenses		Arrests	
		Group "A" Offenses	# Reported	# Cleared	Adult	Juvenile
		Murder	0	0	0	0
Offense Overview		Negligent Manslaughter	0	0	0	0
 Offense total 	37	Rape	0	0	0	0
 % change from 2014 	-28.8	Robbery	0	0	0	0
 # of cleared offenses 	9	Aggravated Assault	0	0	0	0
 Percent cleared 	24.3	Burglary	7	1	1	0
		Larceny	10	0	0	0
 Group "A" Crime Rate 		Motor Vehicle Theft	2	0	0	0
per 100,000 population	2364.2	Arson	0	0	0	0
		Simple Assault	3	2	2	0
 Summary based reportin 	g	Intimidation	1	0	0	0
crime rate per 100,000		Bribery	0	0	0	0
population is calculated		Counterfeiting/Forgery	0	0	0	0
for other state crime		Vandalism	2	0	0	0
comparisons only.	1214.1	Drug/Narcotics	3	3	3	0
		Drug Equipment	3	3	0	0
		Embezzlement	0	0	0	0
		Extortion/Blackmail	0	0	0	0
Arrest Overview		Fraud	4	0	0	0
 Arrest total 	23	Gambling	0	0	0	0
 % change from 2014 	-28.1	Kidnapping	0	0	0	0
 Adult arrest total 	23	Pornography	0	0	0	0
 Juvenile arrest total 	0	Prostitution	0	0	0	0
		Sodomy	0	0	0	0
 Arrest Rate per 		Sexual Assault w/Object	0	0	0	0
100,000 population	1469.6	Fondling	1	0	0	0
		Incest	1	0	0	0
		Statutory Rape	0	0	0	0
		Stolen Property	0	0	0	0
		Weapon Law Violation	0	0	0	0
		Total Group "A"	37	9	6	0





Total Arrests - 5 year trend



Agency/County Information

	Arrests		
Group "B" Arrests	Adult	Juvenile	
Bad Checks	0	0	
Curfew/Vagrancy	0	0	
Disorderly Conduct	1	0	
DUI	1	0	
Drunkenness	3	0	
Family Offense-nonviolent	0	0	
Liquor Law Violation	0	0	
Peeping Tom	0	0	
Runaways	0	0	
Trespass	1	0	
All Other Offenses	11	0	
Total Group "B"	17	0	

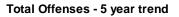
page 213

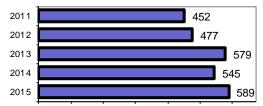
2015 Crime In Idaho

Shoshone County Sheriff

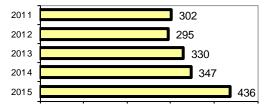
Population: 8,582 County: Shoshone

	•		Offenses		Arre	ests
		Group "A" Offenses	# Reported # Cleared		Adult	Juvenile
		Murder	0	0	0	0
Offense Overview		Negligent Manslaughter	0	0	0	0
 Offense total 	589	Rape	7	3	2	0
 % change from 2014 	8.1	Robbery	2	2	1	0
 # of cleared offenses 	270	Aggravated Assault	36	26	15	1
 Percent cleared 	45.8	Burglary	63	4	7	0
		Larceny	115	28	21	0
 Group "A" Crime Rate 		Motor Vehicle Theft	22	2	2	1
per 100,000 population	6863.2	Arson	6	3	3	0
		Simple Assault	72	48	36	1
 Summary based reportir 	ng	Intimidation	15	7	3	0
crime rate per 100,000		Bribery	0	0	0	0
population is calculated		Counterfeiting/Forgery	5	2	1	0
for other state crime		Vandalism	62	10	5	0
comparisons only.	2924.7	Drug/Narcotics	73	63	40	1
		Drug Equipment	64	56	9	0
		Embezzlement	0	0	0	0
		Extortion/Blackmail	0	0	0	0
Arrest Overview		Fraud	17	2	1	0
 Arrest total 	436	Gambling	0	0	0	0
 % change from 2014 	25.6	Kidnapping	2	2	1	0
 Adult arrest total 	416	Pornography	1	0	0	0
 Juvenile arrest total 	20	Prostitution	0	0	0	0
		Sodomy	1	0	0	0
 Arrest Rate per 		Sexual Assault w/Object	0	0	0	0
100,000 population	5080.4	Fondling	9	2	1	0
		Incest	0	0	0	0
		Statutory Rape	0	0	0	0
		Stolen Property	11	5	3	0
		Weapon Law Violation	6	5	0	0
		Total Group "A"	589	270	151	4





Total Arrests - 5 year trend



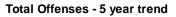
Agency/County Information

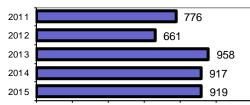
	Arrests		
Group "B" Arrests	Adult	Juvenile	
Bad Checks	1	0	
Curfew/Vagrancy	0	0	
Disorderly Conduct	16	0	
DUI	70	2	
Drunkenness	2	0	
Family Offense-nonviolent	1	1	
Liquor Law Violation	10	6	
Peeping Tom	0	0	
Runaways	0	1	
Trespass	8	0	
All Other Offenses	157	6	
Total Group "B"	265	16	

Shoshone County Total

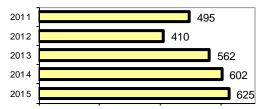
Population: 13,691 Shoshone County:

			Offenses		Arre	ests
		Group "A" Offenses	# Reported	# Cleared	Adult	Juvenile
		Murder	0	0	0	0
Offense Overview		Negligent Manslaughter	1	0	0	0
 Offense total 	919	Rape	8	3	2	0
 % change from 2014 	0.2	Robbery	3	2	1	0
 # of cleared offenses 	396	Aggravated Assault	45	32	18	1
 Percent cleared 	43.1	Burglary	107	9	12	0
		Larceny	172	38	30	0
 Group "A" Crime Rate 		Motor Vehicle Theft	28	2	2	1
per 100,000 population	6712.4	Arson	8	3	3	0
		Simple Assault	133	85	63	1
 Summary based reportir 	g	Intimidation	28	8	4	0
crime rate per 100,000		Bribery	0	0	0	0
population is calculated		Counterfeiting/Forgery	8	3	2	0
for other state crime		Vandalism	106	16	7	0
comparisons only.	2709.8	Drug/Narcotics	104	90	66	2
		Drug Equipment	92	81	13	0
		Embezzlement	0	0	0	0
		Extortion/Blackmail	0	0	0	0
Arrest Overview		Fraud	26	3	1	0
 Arrest total 	625	Gambling	0	0	0	0
 % change from 2014 	3.8	Kidnapping	2	2	1	0
 Adult arrest total 	598	Pornography	1	0	0	0
 Juvenile arrest total 	27	Prostitution	0	0	0	0
		Sodomy	1	0	0	0
 Arrest Rate per 		Sexual Assault w/Object	1	0	0	0
100,000 population	4565.0	Fondling	19	5	4	0
		Incest	1	0	0	0
		Statutory Rape	0	0	0	0
		Stolen Property	16	8	6	0
		Weapon Law Violation	9	6	1	0
		Total Group "A"	919	396	236	5





Total Arrests - 5 year trend



Agency/County Information

	Arrests		
Group "B" Arrests	Adult	Juvenile	
Bad Checks	1	0	
Curfew/Vagrancy	0	0	
Disorderly Conduct	28	0	
DUI	92	2	
Drunkenness	6	1	
Family Offense-nonviolent	1	1	
Liquor Law Violation	12	6	
Peeping Tom	0	0	
Runaways	0	1	
Trespass	10	0	
All Other Offenses	212	11	
Total Group "B"	362	22	