Buhl Police Department

Population: County:

4,257 Twin Falls

Offense Overview
 Offense total

 Offense total 	186
% change from 2014	-17.3
# of cleared offenses	82
 Percent cleared 	44.1

- Group "A" Crime Rate per 100,000 population 4369.3
- Summary based reporting crime rate per 100,000 population is calculated for other state crime comparisons only.

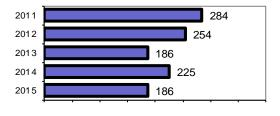
Arrest Overview

158
-33.1
108
50

Arrest Rate per 100,000 population 3711.5

	Offe	nses	Arre	ests
Group "A" Offenses	# Reported	# Cleared	Adult	Juvenile
Murder	0	0	0	0
Negligent Manslaughter	0	0	0	0
Rape	3	2	1	0
Robbery	0	0	0	0
Aggravated Assault	6	4	1	0
Burglary	17	4	0	5
Larceny	51	15	10	5
Motor Vehicle Theft	5	2	0	0
Arson	2	1	0	0
Simple Assault	26	15	10	2
Intimidation	0	0	0	0
Bribery	0	0	0	0
Counterfeiting/Forgery	5	1	1	0
Vandalism	22	7	3	1
Drug/Narcotics	16	15	14	1
Drug Equipment	13	12	1	0
Embezzlement	0	0	0	0
Extortion/Blackmail	0	0	0	0
Fraud	13	1	0	0
Gambling	0	0	0	0
Kidnapping	0	0	0	0
Pornography	2	1	0	0
Prostitution	0	0	0	0
Sodomy	0	0	0	0
Sexual Assault w/Object	0	0	0	0
Fondling	0	0	0	0
Incest	0	0	0	0
Statutory Rape	2	1	0	0
Stolen Property	0	0	1	1
Weapon Law Violation	3	1	0	0
Total Group "A"	186	82	42	15

Total Offenses - 5 year trend





	Arrests		
Group "B" Arrests	Adult	Juvenile	
Bad Checks	0	0	
Curfew/Vagrancy	0	0	
Disorderly Conduct	0	0	
DUI	8	0	
Drunkenness	0	0	
Family Offense-nonviolent	56	24	
Liquor Law Violation	2	3	
Peeping Tom	0	0	
Runaways	0	6	
Trespass	0	0	
All Other Offenses	0	2	
Total Group "B"	66	35	

page 217

Filer Police Department

Population: 2,686 County: Twin Falls

Offense Overview

Offense total	42
% change from 2014	-2.3
# of cleared offenses	31
 Percent cleared 	73.8

- Group "A" Crime Rate per 100,000 population 1563.7
- Summary based reporting crime rate per 100,000 population is calculated for other state crime comparisons only.

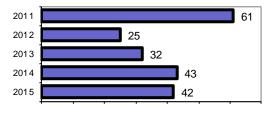
Arrest Overview

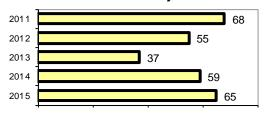
 Arrest total 	65
% change from 2014	10.2
 Adult arrest total 	40
 Juvenile arrest total 	25

• Arrest Rate per 100,000 population 2420.0

	Offe	nses	Arre	ests
Group "A" Offenses	# Reported	# Cleared	Adult	Juvenile
Murder	0	0	0	0
Negligent Manslaughter	0	0	0	0
Rape	0	0	0	0
Robbery	0	0	0	0
Aggravated Assault	0	0	0	0
Burglary	8	2	1	3
Larceny	7	5	3	2
Motor Vehicle Theft	0	0	0	0
Arson	0	0	0	0
Simple Assault	13	13	8	5
Intimidation	5	5	3	0
Bribery	0	0	0	0
Counterfeiting/Forgery	0	0	0	0
Vandalism	6	4	1	3
Drug/Narcotics	1	1	2	0
Drug Equipment	1	1	0	0
Embezzlement	0	0	0	0
Extortion/Blackmail	0	0	0	0
Fraud	1	0	0	0
Gambling	0	0	0	0
Kidnapping	0	0	0	0
Pornography	0	0	0	0
Prostitution	0	0	0	0
Sodomy	0	0	0	0
Sexual Assault w/Object	0	0	0	0
Fondling	0	0	0	0
Incest	0	0	0	0
Statutory Rape	0	0	0	0
Stolen Property	0	0	0	0
Weapon Law Violation	0	0	0	0
Total Group "A"	42	31	18	13

Total Offenses - 5 year trend





	Arrests		
Group "B" Arrests	Adult	Juvenile	
Bad Checks	0	0	
Curfew/Vagrancy	0	0	
Disorderly Conduct	1	0	
DUI	5	1	
Drunkenness	0	0	
Family Offense-nonviolent	4	0	
Liquor Law Violation	1	6	
Peeping Tom	0	0	
Runaways	0	2	
Trespass	9	1	
All Other Offenses	2	2	
Total Group "B"	22	12	

Agency/County Information

page 218

2015 Crime In Idaho

Kimberly-Hansen Police Department

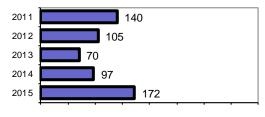
Population: County: T

4,796 Twin Falls

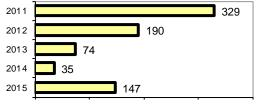
			Offe	nses	Arre	ests
		Group "A" Offenses	# Reported	# Cleared	Adult	Juvenile
		Murder	0	0	0	0
Offense Overview		Negligent Manslaughter	0	0	0	0
 Offense total 	172	Rape	1	1	0	0
% change from 2014	77.3	Robbery	2	1	0	0
# of cleared offenses	109	Aggravated Assault	7	5	1	1
 Percent cleared 	63.4	Burglary	29	7	4	2
		Larceny	24	7	2	3
 Group "A" Crime Rate 		Motor Vehicle Theft	0	0	0	0
per 100,000 population	3586.3	Arson	0	0	0	0
		Simple Assault	21	18	11	3
 Summary based reportir 	ng	Intimidation	0	0	2	0
crime rate per 100,000		Bribery	0	0	0	0
population is calculated		Counterfeiting/Forgery	0	0	0	0
for other state crime		Vandalism	6	1	0	0
comparisons only.	1313.6	Drug/Narcotics	38	36	28	4
		Drug Equipment	32	31	14	0
		Embezzlement	0	0	0	0
		Extortion/Blackmail	0	0	0	0
Arrest Overview		Fraud	6	1	0	0
 Arrest total 	147	Gambling	0	0	0	0
% change from 2014	320.0	Kidnapping	0	0	0	0
 Adult arrest total 	116	Pornography	1	0	0	0
 Juvenile arrest total 	31	Prostitution	0	0	0	0
		Sodomy	0	0	0	0
 Arrest Rate per 		Sexual Assault w/Object	0	0	0	0
100,000 population	3065.1	Fondling	1	0	0	0
		Incest	0	0	0	0
		Statutory Rape	2	1	0	0
		Stolen Property	0	0	0	0
		Weapon Law Violation	2	0	0	0

Total Group "A"

Total Offenses - 5 year trend



Total Arrests - 5 year trend



	Arrests		
Group "B" Arrests	Adult	Juvenile	
Bad Checks	1	0	
Curfew/Vagrancy	0	0	
Disorderly Conduct	0	0	
DUI	27	0	
Drunkenness	0	0	
Family Offense-nonviolent	23	12	
Liquor Law Violation	3	6	
Peeping Tom	0	0	
Runaways	0	0	
Trespass	0	0	
All Other Offenses	0	0	
Total Group "B"	54	18	

109

172

Agency/County Information

page 219

13

Twin Falls Police Department

Population:
County: Twi

47,048 Twin Falls

Off	fense	e Ove	rview
•	•		

Offense total	3,696
% change from 2014	4.6
# of cleared offenses	1,640
 Percent cleared 	44.4

- Group "A" Crime Rate per 100,000 population 7855.8
- Summary based reporting crime rate per 100,000 population is calculated for other state crime comparisons only.
 3343.4

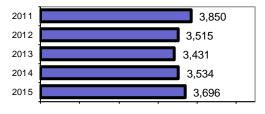
Arrest Overview

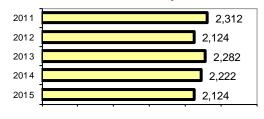
 Arrest total 	2,124
% change from 2014	-4.4
 Adult arrest total 	1,741
 Juvenile arrest total 	383

Arrest Rate per 100,000 population 4514.5

	Offenses		Arrests	
Group "A" Offenses	# Reported	# Cleared	Adult	Juvenile
Murder	2	2	2	0
Negligent Manslaughter	0	0	0	0
Rape	31	15	4	0
Robbery	9	5	5	0
Aggravated Assault	103	66	35	2
Burglary	258	33	22	3
Larceny	1,100	303	199	81
Motor Vehicle Theft	59	7	3	2
Arson	11	6	0	5
Simple Assault	565	426	101	22
Intimidation	71	31	8	1
Bribery	1	1	0	0
Counterfeiting/Forgery	24	5	3	0
Vandalism	439	53	24	10
Drug/Narcotics	458	365	350	54
Drug Equipment	233	189	49	14
Embezzlement	1	0	1	0
Extortion/Blackmail	0	0	0	0
Fraud	148	32	18	0
Gambling	0	0	0	0
Kidnapping	12	9	2	0
Pornography	15	4	1	1
Prostitution	12	11	8	0
Sodomy	0	0	0	0
Sexual Assault w/Object	3	2	0	0
Fondling	57	25	5	0
Incest	0	0	0	0
Statutory Rape	5	2	1	0
Stolen Property	28	15	5	6
Weapon Law Violation	51	33	10	10
Total Group "A"	3,696	1,640	856	211

Total Offenses - 5 year trend





	Arrests	
Group "B" Arrests	Adult	Juvenile
Bad Checks	1	0
Curfew/Vagrancy	3	9
Disorderly Conduct	29	8
DUI	196	1
Drunkenness	13	0
Family Offense-nonviolent	20	1
Liquor Law Violation	46	18
Peeping Tom	0	0
Runaways	0	59
Trespass	22	1
All Other Offenses	555	75
Total Group "B"	885	172

Agency/County Information

page 220

Twin Falls County Sheriff

Population: 24,409 County: Twin Falls

Offense Overview

 Offense total 	656
% change from 2014	-0.5
# of cleared offenses	260
 Percent cleared 	39.6

- Group "A" Crime Rate per 100,000 population 2687.5
- Summary based reporting crime rate per 100,000 population is calculated for other state crime comparisons only.

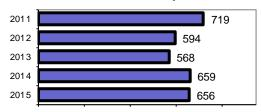
Arrest Overview

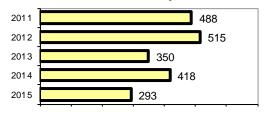
293
-29.9
281
12

Arrest Rate per 100,000 population 1200.4

	Offe	nses	Arre	ests
Group "A" Offenses	# Reported	# Cleared	Adult	Juvenile
Murder	2	2	2	0
Negligent Manslaughter	0	0	0	0
Rape	3	0	0	0
Robbery	1	0	0	0
Aggravated Assault	33	26	14	0
Burglary	116	11	6	1
Larceny	109	7	7	1
Motor Vehicle Theft	19	3	0	2
Arson	2	1	1	0
Simple Assault	61	39	23	3
Intimidation	14	9	3	0
Bribery	0	0	0	0
Counterfeiting/Forgery	6	0	0	0
Vandalism	65	2	2	0
Drug/Narcotics	85	75	77	3
Drug Equipment	83	72	8	0
Embezzlement	0	0	0	0
Extortion/Blackmail	1	0	0	0
Fraud	26	2	0	0
Gambling	0	0	0	0
Kidnapping	0	0	0	0
Pornography	3	0	0	0
Prostitution	0	0	0	0
Sodomy	0	0	0	0
Sexual Assault w/Object	1	0	0	0
Fondling	10	3	0	0
Incest	0	0	0	0
Statutory Rape	1	0	0	0
Stolen Property	3	1	3	0
Weapon Law Violation	12	7	6	0
Total Group "A"	656	260	152	10

Total Offenses - 5 year trend





	Arrests	
Group "B" Arrests	Adult	Juvenile
Bad Checks	0	0
Curfew/Vagrancy	0	0
Disorderly Conduct	0	0
DUI	74	0
Drunkenness	0	0
Family Offense-nonviolent	4	0
Liquor Law Violation	10	1
Peeping Tom	0	0
Runaways	0	0
Trespass	1	0
All Other Offenses	40	1
Total Group "B"	129	2

Agency/County Information

page 221

2015 Crime In Idaho

Group "A" Offenses

Twin Falls County Total

Population: 83,196 County: Twin Falls

Adult

Arrests

Juvenile

0

0

0

0

0

0

7

10

262

Offenses

Reported

Cleared

		Gloup A Ollerises	# Keponed	# Cleared	Adult	Juvernie
		Murder	4	4	4	0
Offense Overview		Negligent Manslaughter	0	0	0	0
 Offense total 	4,752	Rape	38	18	5	0
% change from 2014	4.3	Robbery	12	6	5	0
# of cleared offenses	2,122	Aggravated Assault	149	101	51	3
 Percent cleared 	44.7	Burglary	428	57	33	14
		Larceny	1,291	337	221	92
 Group "A" Crime Rate 		Motor Vehicle Theft	83	12	3	4
per 100,000 population	5711.8	Arson	15	8	1	5
		Simple Assault	686	511	153	35
 Summary based reporting 	ng	Intimidation	90	45	16	1
crime rate per 100,000		Bribery	1	1	0	0
population is calculated		Counterfeiting/Forgery	35	6	4	0
for other state crime		Vandalism	538	67	30	14
comparisons only.	2428.0	Drug/Narcotics	598	492	471	62
		Drug Equipment	362	305	72	14
		Embezzlement	1	0	1	0
		Extortion/Blackmail	1	0	0	0
Arrest Overview		Fraud	194	36	18	0
 Arrest total 	2,787	Gambling	0	0	0	0
% change from 2014	-6.2	Kidnapping	12	9	2	0
 Adult arrest total 	2,286	Pornography	21	5	1	1
						ı

Total Offenses - 5 year trend

501

3349.9

Prostitution

Sexual Assault w/Object

Weapon Law Violation

Sodomy

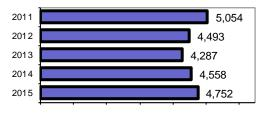
Fondling

Statutory Rape

Stolen Property

Total Group "A"

Incest



	Total Arrests - 5 year trend		
2011	3,370		
2012	3,153		
2013	2,969		
2014	2,970		
2015	2,787		

	Arrests	
Group "B" Arrests	Adult	Juvenile
Bad Checks	2	0
Curfew/Vagrancy	3	9
Disorderly Conduct	30	8
DUI	310	2
Drunkenness	13	0
Family Offense-nonviolent	107	37
Liquor Law Violation	62	34
Peeping Tom	0	0
Runaways	0	67
Trespass	32	2
All Other Offenses	597	80
Total Group "B"	1,156	239

11

0

2

28

0

4

16

41

2,122

0

0

5

0

1

9

16

1,130

12

0

4

68

10

31

68

4,752

Agency/County Information

· Juvenile arrest total

100,000 population

Arrest Rate per

page 222

2015 Crime In Idaho