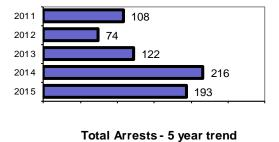
Agency 2015 Crime Report

Weiser Police Department

Population: 5,321 County: Washington

			Offe	nses	Arre	ests
		Group "A" Offenses	# Reported	# Cleared	Adult	Juvenile
		Murder	0	0	0	0
Offense Overview		Negligent Manslaughter	0	0	0	0
 Offense total 	193	Rape	1	0	0	0
% change from 2014	-10.6	Robbery	0	0	0	0
# of cleared offenses	100	Aggravated Assault	2	2	1	0
 Percent cleared 	51.8	Burglary	18	5	4	1
		Larceny	54	16	9	3
 Group "A" Crime Rate 		Motor Vehicle Theft	2	0	0	0
per 100,000 population	3627.1	Arson	2	0	0	0
		Simple Assault	18	10	5	3
 Summary based reportir 	ng	Intimidation	2	0	0	0
crime rate per 100,000		Bribery	0	0	0	0
population is calculated		Counterfeiting/Forgery	1	0	0	0
for other state crime		Vandalism	4	0	0	0
comparisons only.	1484.7	Drug/Narcotics	38	32	31	3
		Drug Equipment	36	32	10	1
		Embezzlement	2	0	0	0
		Extortion/Blackmail	1	0	0	0
Arrest Overview		Fraud	5	0	0	0
 Arrest total 	125	Gambling	0	0	0	0
% change from 2014	73.6	Kidnapping	1	0	0	0
 Adult arrest total 	107	Pornography	2	1	1	0
 Juvenile arrest total 	18	Prostitution	0	0	0	0
		Sodomy	0	0	0	0
 Arrest Rate per 		Sexual Assault w/Object	0	0	0	0
100,000 population	2349.2	Fondling	0	0	0	0
		Incest	0	0	0	0
		Statutory Rape	0	0	0	0
		Stolen Property	1	0	0	0
		Weapon Law Violation	3	2	1	0
		Total Group "A"	193	100	62	11

Total Offenses - 5 year trend



	•
2011	172
2012	150
2013	150
2014	72
2015	125
-	

	Arrests	
Group "B" Arrests	Adult	Juvenile
Bad Checks	0	0
Curfew/Vagrancy	0	0
Disorderly Conduct	0	0
DUI	21	0
Drunkenness	0	0
Family Offense-nonviolent	17	5
Liquor Law Violation	7	2
Peeping Tom	0	0
Runaways	0	0
Trespass	0	0
All Other Offenses	0	0
Total Group "B"	45	7

page 227

Agency 2015 Crime Report

Washington County Sheriff

Population: 4,681 County: Washington

	_	
Offense		rviaw
Onense	OVE	1 416 44

Offense total	91
% change from 2014	-31.1
# of cleared offenses	37
 Percent cleared 	40.7

- Group "A" Crime Rate per 100,000 population 1944.0
- Summary based reporting crime rate per 100,000 population is calculated for other state crime comparisons only.

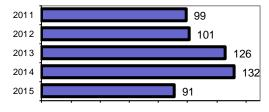
Arrest Overview

88
-6.4
81
7

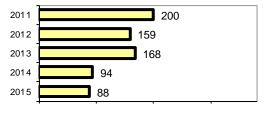
Arrest Rate per 100,000 population 1879.9

	Offenses		Arrests	
Group "A" Offenses	# Reported	# Cleared	Adult	Juvenile
Murder	0	0	0	0
Negligent Manslaughter	0	0	0	0
Rape	0	0	0	0
Robbery	0	0	0	0
Aggravated Assault	5	5	2	1
Burglary	9	1	1	2
Larceny	32	9	5	1
Motor Vehicle Theft	1	1	1	0
Arson	0	0	0	0
Simple Assault	2	0	0	0
Intimidation	0	0	0	0
Bribery	0	0	0	0
Counterfeiting/Forgery	0	0	0	0
Vandalism	4	0	0	0
Drug/Narcotics	15	13	5	0
Drug Equipment	6	6	4	0
Embezzlement	0	0	0	0
Extortion/Blackmail	0	0	0	0
Fraud	10	1	0	0
Gambling	0	0	0	0
Kidnapping	0	0	0	0
Pornography	0	0	0	0
Prostitution	0	0	0	0
Sodomy	3	0	0	0
Sexual Assault w/Object	0	0	0	0
Fondling	0	0	0	0
Incest	0	0	0	0
Statutory Rape	0	0	0	0
Stolen Property	2	1	0	0
Weapon Law Violation	2	0	0	0
Total Group "A"	91	37	18	4

Total Offenses - 5 year trend



Total Arrests - 5 year trend



	Arrests		
Group "B" Arrests	Adult	Juvenile	
Bad Checks	0	0	
Curfew/Vagrancy	0	0	
Disorderly Conduct	1	0	
DUI	5	0	
Drunkenness	0	1	
Family Offense-nonviolent	54	2	
Liquor Law Violation	1	0	
Peeping Tom	0	0	
Runaways	0	0	
Trespass	2	0	
All Other Offenses	0	0	
Total Group "B"	63	3	

Agency/County Information

page 228

2015 Crime In Idaho

Agency 2015 Crime Report

Washington County Total

Population: 10,002 County: Washington

 Offense total 	284
% change from 2014	-18.4
# of cleared offenses	137
 Percent cleared 	48.2

- Group "A" Crime Rate per 100,000 population 2839.4
- Summary based reporting crime rate per 100,000 population is calculated for other state crime comparisons only. 1259.7

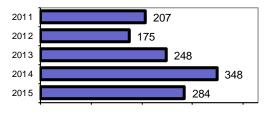
Arrest Overview

 Arrest total 	213
% change from 2014	28.3
 Adult arrest total 	188
 Juvenile arrest total 	25

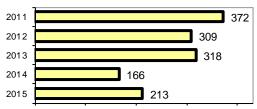
• Arrest Rate per 100,000 population 2129.6

	Offenses		Arrests	
Group "A" Offenses	# Reported	# Cleared	Adult	Juvenile
Murder	0	0	0	0
Negligent Manslaughter	0	0	0	0
Rape	1	0	0	0
Robbery	0	0	0	0
Aggravated Assault	7	7	3	1
Burglary	27	6	5	3
Larceny	86	25	14	4
Motor Vehicle Theft	3	1	1	0
Arson	2	0	0	0
Simple Assault	20	10	5	3
Intimidation	2	0	0	0
Bribery	0	0	0	0
Counterfeiting/Forgery	1	0	0	0
Vandalism	8	0	0	0
Drug/Narcotics	53	45	36	3
Drug Equipment	42	38	14	1
Embezzlement	2	0	0	0
Extortion/Blackmail	1	0	0	0
Fraud	15	1	0	0
Gambling	0	0	0	0
Kidnapping	1	0	0	0
Pornography	2	1	1	0
Prostitution	0	0	0	0
Sodomy	3	0	0	0
Sexual Assault w/Object	0	0	0	0
Fondling	0	0	0	0
Incest	0	0	0	0
Statutory Rape	0	0	0	0
Stolen Property	3	1	0	0
Weapon Law Violation	5	2	1	0
Total Group "A"	284	137	80	15

Total Offenses - 5 year trend



Total Arrests - 5 year trend



	Arrests	
Group "B" Arrests	Adult	Juvenile
Bad Checks	0	0
Curfew/Vagrancy	0	0
Disorderly Conduct	1	0
DUI	26	0
Drunkenness	0	1
Family Offense-nonviolent	71	7
Liquor Law Violation	8	2
Peeping Tom	0	0
Runaways	0	0
Trespass	2	0
All Other Offenses	0	0
Total Group "B"	108	10

Agency/County Information

page 229

2015 Crime In Idaho