# Chubbuck Police Department

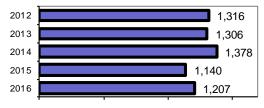
Population: 14,515 County: Bannock

			Offe	nses	Arre	ests
		Group "A" Offenses	# Reported	# Cleared	Adult	Juvenile
		Murder	0	0	0	0
Offense Overview		Negligent Manslaughter	0	0	0	0
<ul> <li>Offense total</li> </ul>	1,207	Rape	2	0	0	0
<ul><li>% change from 2015</li></ul>	5.9	Robbery	4	1	0	0
<ul> <li># of cleared offenses</li> </ul>	568	Aggravated Assault	23	18	8	1
<ul> <li>Percent cleared</li> </ul>	47.1	Burglary	38	4	5	0
		Larceny	508	225	168	47
<ul> <li>Group "A" Crime Rate</li> </ul>		Motor Vehicle Theft	12	1	0	0
per 100,000 population	8315.5	Arson	1	1	1	0
		Simple Assault	233	156	42	7
<ul> <li>Summary based reporting</li> </ul>	ng	Intimidation	22	15	7	0
crime rate per 100,000		Bribery	0	0	0	0
population is calculated		Counterfeiting/Forgery	11	2	3	0
for other state crime		Vandalism	100	17	5	5
comparisons only.	4051.0	Drug/Narcotics	45	38	35	4
		Drug Equipment	65	52	19	1
		Embezzlement	2	1	0	0
		Extortion/Blackmail	2	1	0	0
Arrest Overview		Fraud	107	24	9	2
<ul> <li>Arrest total</li> </ul>	513	Gambling	0	0	0	0
<ul><li>% change from 2015</li></ul>	21.6	Kidnapping	0	0	0	0
Adult arrest total	424	Pornography	3	3	1	0
<ul> <li>Juvenile arrest total</li> </ul>	89	Prostitution	2	2	2	0
		Sodomy	0	0	0	0
<ul> <li>Arrest Rate per</li> </ul>		Sexual Assault w/Object	0	0	0	0
100,000 population	3534.3	Fondling	7	3	0	0
• •		Incest	0	0	0	0
		Statutory Rape	1	0	0	0
		Stolen Property	0	0	1	0

Weapon Law Violation

Total Group "A"

### Total Offenses - 5 year trend



	Total Arrests - 5 year tren	d
2012		607
2013		582
2014		574
2015	422	
2016	513	3

	Arrests		
Group "B" Arrests	Adult	Juvenile	
Bad Checks	0	0	
Curfew/Vagrancy	0	0	
Disorderly Conduct	13	0	
DUI	30	0	
Drunkenness	4	0	
Family Offense-nonviolent	1	0	
Liquor Law Violation	1	0	
Peeping Tom	0	0	
Runaways	0	16	
Trespass	21	1	
All Other Offenses	44	5	
Total Group "B"	114	22	

19

Agency/County Information

page 93

2016 Crime In Idaho

# Pocatello Police Department

Population: 54,462 County: Bannock

	Offe	nses	Arre	ests
Group "A" Offenses	# Reported	# Cleared	Adult	Juvenile
Murder	2	2	3	0
Negligent Manslaughter	0	0	0	0
Rape	14	5	2	0
Robbery	14	8	8	0
Aggravated Assault	187	139	63	4
Burglary	317	58	44	3
Larceny	1,241	349	269	60
Motor Vehicle Theft	139	27	10	6
Arson	6	1	2	0
Simple Assault	738	556	269	63
Intimidation	65	48	24	7
Bribery	0	0	0	0
Counterfeiting/Forgery	72	26	24	0
Vandalism	296	75	39	17
Drug/Narcotics	473	347	250	40
Drug Equipment	366	289	49	27
Embezzlement	5	2	4	0
Extortion/Blackmail	1	0	0	0
Fraud	166	42	22	0
Gambling	0	0	0	0
Kidnapping	5	4	5	1
Pornography	4	3	0	0
Prostitution	0	0	0	0
Sodomy	4	0	0	0
Sexual Assault w/Object	0	0	0	0
Fondling	34	20	3	0
Incest	1	1	0	1
Statutory Rape	6	2	4	1
Stolen Property	12	10	18	4
Weapon Law Violation	81	48	13	14
Total Group "A"	4,249	2,062	1,125	248

### Offense Overview

<ul> <li>Offense total</li> </ul>	4,249
<ul><li>% change from 2015</li></ul>	9.3
<ul><li># of cleared offenses</li></ul>	2,062
Percent cleared	18.5

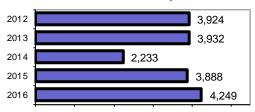
- Group "A" Crime Rate per 100,000 population 7801.8
- Summary based reporting crime rate per 100,000 population is calculated for other state crime comparisons only.

#### **Arrest Overview**

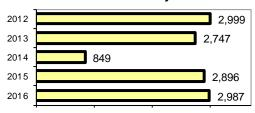
2,987
3.1
2,336
651

• Arrest Rate per 100,000 population 5484.6

#### Total Offenses - 5 year trend



#### Total Arrests - 5 year trend



	Arrests		
Group "B" Arrests	Adult	Juvenile	
Bad Checks	1	0	
Curfew/Vagrancy	0	22	
Disorderly Conduct	100	59	
DUI	238	3	
Drunkenness	2	1	
Family Offense-nonviolent	35	2	
Liquor Law Violation	44	29	
Peeping Tom	0	0	
Runaways	0	78	
Trespass	89	0	
All Other Offenses	702	209	
Total Group "B"	1,211	403	

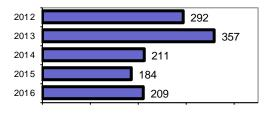
page 94

# Bannock County Sheriff

Population: 15,451 County: Bannock

			Offe	nses	Arre	ests
		Group "A" Offenses	# Reported	# Cleared	Adult	Juvenile
		Murder	1	1	2	0
Offense Overview		Negligent Manslaughter	0	0	0	0
<ul> <li>Offense total</li> </ul>	209	Rape	0	0	1	0
<ul><li>% change from 2015</li></ul>	13.6	Robbery	0	0	0	0
<ul><li># of cleared offenses</li></ul>	167	Aggravated Assault	4	4	3	1
<ul> <li>Percent cleared</li> </ul>	79.9	Burglary	7	0	0	0
		Larceny	25	7	2	3
<ul> <li>Group "A" Crime Rate</li> </ul>		Motor Vehicle Theft	4	0	0	0
per 100,000 population	1352.7	Arson	2	2	1	1
		Simple Assault	60	58	34	4
<ul> <li>Summary based reporting</li> </ul>	ıg	Intimidation	1	1	1	0
crime rate per 100,000		Bribery	0	0	0	0
population is calculated		Counterfeiting/Forgery	0	0	0	0
for other state crime		Vandalism	19	12	5	3
comparisons only.	278.3	Drug/Narcotics	43	40	25	4
		Drug Equipment	37	36	8	2
		Embezzlement	0	0	0	0
		Extortion/Blackmail	0	0	0	0
Arrest Overview		Fraud	0	0	0	0
<ul> <li>Arrest total</li> </ul>	283	Gambling	0	0	0	0
<ul><li>% change from 2015</li></ul>	2.5	Kidnapping	0	0	0	0
<ul> <li>Adult arrest total</li> </ul>	230	Pornography	1	1	0	0
<ul> <li>Juvenile arrest total</li> </ul>	53	Prostitution	0	0	0	0
		Sodomy	0	0	0	0
<ul> <li>Arrest Rate per</li> </ul>		Sexual Assault w/Object	0	0	0	0
100,000 population	1831.6	Fondling	0	0	0	0
		Incest	0	0	0	0
		Statutory Rape	1	1	1	0
		Stolen Property	1	1	2	0
		Weapon Law Violation	3	3	0	2
		Total Group "A"	209	167	85	20

#### Total Offenses - 5 year trend



2012	479	
2013		751
2014	394	
2015	276	
2016	283	
-		

Total Arrests - 5 year trend

	Arrests		
Group "B" Arrests	Adult	Juvenile	
Bad Checks	1	0	
Curfew/Vagrancy	0	0	
Disorderly Conduct	11	1	
DUI	48	0	
Drunkenness	0	0	
Family Offense-nonviolent	1	0	
Liquor Law Violation	26	15	
Peeping Tom	0	0	
Runaways	0	1	
Trespass	5	0	
All Other Offenses	53	16	
Total Group "B"	145	33	

Agency/County Information

page 95

2016 Crime In Idaho

# **Bannock County Total**

Population: 84,428 County: Bannock

Offense Overview	
<ul> <li>Offense total</li> </ul>	5,665
<ul><li>% change from 2015</li></ul>	8.7
<ul><li># of cleared offenses</li></ul>	2,797
<ul> <li>Percent cleared</li> </ul>	49.4
Group "A" Crime Rate	

- Group "A" Crime Rate per 100,000 population 6709.9
- Summary based reporting crime rate per 100,000 population is calculated for other state crime comparisons only. 3021.5

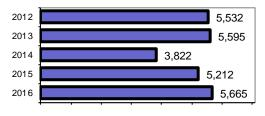
#### **Arrest Overview**

<ul> <li>Arrest total</li> </ul>	3,783
<ul><li>% change from 2015</li></ul>	5.3
<ul> <li>Adult arrest total</li> </ul>	2,990
<ul> <li>Juvenile arrest total</li> </ul>	793

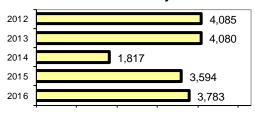
Arrest Rate per 100,000 population 4480.7

	Offenses		Arrests	
Group "A" Offenses	# Reported	# Cleared	Adult	Juvenile
Murder	3	3	5	0
Negligent Manslaughter	0	0	0	0
Rape	16	5	3	0
Robbery	18	9	8	0
Aggravated Assault	214	161	74	6
Burglary	362	62	49	3
Larceny	1,774	581	439	110
Motor Vehicle Theft	155	28	10	6
Arson	9	4	4	1
Simple Assault	1,031	770	345	74
Intimidation	88	64	32	7
Bribery	0	0	0	0
Counterfeiting/Forgery	83	28	27	0
Vandalism	415	104	49	25
Drug/Narcotics	561	425	310	48
Drug Equipment	468	377	76	30
Embezzlement	7	3	4	0
Extortion/Blackmail	3	1	0	0
Fraud	273	66	31	2
Gambling	0	0	0	0
Kidnapping	5	4	5	1
Pornography	8	7	1	0
Prostitution	2	2	2	0
Sodomy	4	0	0	0
Sexual Assault w/Object	0	0	0	0
Fondling	41	23	3	0
Incest	1	1	0	1
Statutory Rape	8	3	5	1
Stolen Property	13	11	21	4
Weapon Law Violation	103	55	17	16
Total Group "A"	5,665	2,797	1,520	335

#### Total Offenses - 5 year trend



#### Total Arrests - 5 year trend



	Arrests		
Group "B" Arrests	Adult	Juvenile	
Bad Checks	2	0	
Curfew/Vagrancy	0	22	
Disorderly Conduct	124	60	
DUI	316	3	
Drunkenness	6	1	
Family Offense-nonviolent	37	2	
Liquor Law Violation	71	44	
Peeping Tom	0	0	
Runaways	0	95	
Trespass	115	1	
All Other Offenses	799	230	
Total Group "B"	1,470	458	

Agency/County Information

page 96

2016 Crime In Idaho