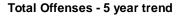
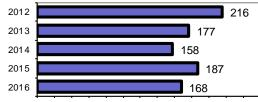
#### Agency 2016 Crime Report

# Montpelier Police Department

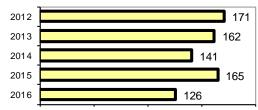
Population: 2,493 County: Bear Lake

			Offenses		Arrests	
		Group "A" Offenses	# Reported	# Cleared	Adult	Juvenile
		Murder	0	0	0	0
Offense Overview		Negligent Manslaughter	0	0	0	0
<ul> <li>Offense total</li> </ul>	168	Rape	1	0	0	0
<ul> <li>% change from 2015</li> </ul>	-10.2	Robbery	0	0	0	0
<ul> <li># of cleared offenses</li> </ul>	89	Aggravated Assault	1	1	1	0
<ul> <li>Percent cleared</li> </ul>	53.0	Burglary	3	0	0	0
		Larceny	50	14	12	5
<ul> <li>Group "A" Crime Rate</li> </ul>		Motor Vehicle Theft	2	1	1	0
per 100,000 population	6738.9	Arson	0	0	0	0
		Simple Assault	31	25	13	0
<ul> <li>Summary based reporting</li> </ul>	g	Intimidation	3	1	0	0
crime rate per 100,000		Bribery	0	0	0	0
population is calculated		Counterfeiting/Forgery	0	0	0	0
for other state crime		Vandalism	20	6	2	1
comparisons only.	2286.4	Drug/Narcotics	21	18	25	3
		Drug Equipment	21	19	1	0
		Embezzlement	0	0	0	0
		Extortion/Blackmail	0	0	0	0
Arrest Overview		Fraud	5	1	0	0
<ul> <li>Arrest total</li> </ul>	126	Gambling	0	0	0	0
<ul> <li>% change from 2015</li> </ul>	-23.6	Kidnapping	0	0	0	0
<ul> <li>Adult arrest total</li> </ul>	115	Pornography	2	0	0	0
<ul> <li>Juvenile arrest total</li> </ul>	11	Prostitution	0	0	0	0
		Sodomy	1	1	0	0
<ul> <li>Arrest Rate per</li> </ul>		Sexual Assault w/Object	0	0	0	0
100,000 population	5054.2	Fondling	4	1	1	0
		Incest	0	0	0	0
		Statutory Rape	2	0	0	0
		Stolen Property	0	0	0	0
		Weapon Law Violation	1	1	0	1
		Total Group "A"	168	89	56	10





Total Arrests - 5 year trend



Agency/County Information

	Ari	rests
Group "B" Arrests	Adult	Juvenile
Bad Checks	1	0
Curfew/Vagrancy	0	0
Disorderly Conduct	12	0
DUI	12	0
Drunkenness	0	0
Family Offense-nonviolent	0	0
Liquor Law Violation	4	0
Peeping Tom	0	0
Runaways	0	0
Trespass	1	0
All Other Offenses	29	1
Total Group "B"	59	1

page 97

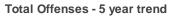
2016 Crime In Idaho

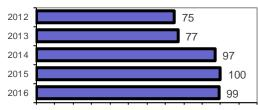
#### Agency 2016 Crime Report

# Bear Lake County Sheriff

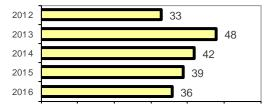
Population: 3,455 County: Bear Lake

			Offenses		Arrests	
		Group "A" Offenses	# Reported	# Cleared	Adult	Juvenile
		Murder	0	0	0	0
Offense Overview		Negligent Manslaughter	0	0	0	0
<ul> <li>Offense total</li> </ul>	99	Rape	0	0	0	0
<ul> <li>% change from 2015</li> </ul>	-1.0	Robbery	0	0	0	0
<ul> <li># of cleared offenses</li> </ul>	30	Aggravated Assault	2	2	1	0
<ul> <li>Percent cleared</li> </ul>	30.3	Burglary	10	0	0	0
		Larceny	14	1	0	1
<ul> <li>Group "A" Crime Rate</li> </ul>		Motor Vehicle Theft	0	0	0	0
per 100,000 population	2865.4	Arson	0	0	0	0
		Simple Assault	28	19	7	0
<ul> <li>Summary based reporting</li> </ul>	g	Intimidation	3	1	1	0
crime rate per 100,000		Bribery	0	0	0	0
population is calculated		Counterfeiting/Forgery	0	0	0	0
for other state crime		Vandalism	30	2	2	1
comparisons only.	752.5	Drug/Narcotics	2	2	0	0
		Drug Equipment	3	3	1	2
		Embezzlement	0	0	0	0
		Extortion/Blackmail	0	0	0	0
Arrest Overview		Fraud	3	0	0	0
<ul> <li>Arrest total</li> </ul>	36	Gambling	0	0	0	0
<ul> <li>% change from 2015</li> </ul>	-7.7	Kidnapping	0	0	0	0
<ul> <li>Adult arrest total</li> </ul>	31	Pornography	0	0	0	0
<ul> <li>Juvenile arrest total</li> </ul>	5	Prostitution	0	0	0	0
		Sodomy	0	0	0	0
<ul> <li>Arrest Rate per</li> </ul>		Sexual Assault w/Object	0	0	0	0
100,000 population	1042.0	Fondling	0	0	0	0
		Incest	0	0	0	0
		Statutory Rape	3	0	0	0
		Stolen Property	0	0	0	0
		Weapon Law Violation	1	0	0	0
		Total Group "A"	99	30	12	4





Total Arrests - 5 year trend



Agency/County Information

	Ar	rests
Group "B" Arrests	Adult	Juvenile
Bad Checks	0	0
Curfew/Vagrancy	0	0
Disorderly Conduct	1	0
DUI	13	0
Drunkenness	0	0
Family Offense-nonviolent	0	0
Liquor Law Violation	0	0
Peeping Tom	0	0
Runaways	0	0
Trespass	1	0
All Other Offenses	4	1
Total Group "B"	19	1

page 98

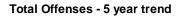
2016 Crime In Idaho

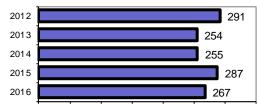
#### Agency 2016 Crime Report

# Bear Lake County Total

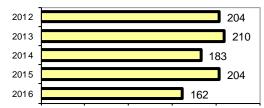
Population:	5,948		
County:	Bear Lake		

			Offe	nses	Arre	ests
		Group "A" Offenses	# Reported	# Cleared	Adult	Juvenile
		Murder	0	0	0	0
Offense Overview		Negligent Manslaughter	0	0	0	0
<ul> <li>Offense total</li> </ul>	267	Rape	1	0	0	0
<ul> <li>% change from 2015</li> </ul>	-7.0	Robbery	0	0	0	0
<ul> <li># of cleared offenses</li> </ul>	119	Aggravated Assault	3	3	2	0
<ul> <li>Percent cleared</li> </ul>	44.6	Burglary	13	0	0	0
		Larceny	64	15	12	6
<ul> <li>Group "A" Crime Rate</li> </ul>		Motor Vehicle Theft	2	1	1	0
per 100,000 population	4488.9	Arson	0	0	0	0
		Simple Assault	59	44	20	0
<ul> <li>Summary based reportir</li> </ul>	ng	Intimidation	6	2	1	0
crime rate per 100,000		Bribery	0	0	0	0
population is calculated		Counterfeiting/Forgery	0	0	0	0
for other state crime		Vandalism	50	8	4	2
comparisons only.	1395.4	Drug/Narcotics	23	20	25	3 2
		Drug Equipment	24	22	2	2
		Embezzlement	0	o	0	0
		Extortion/Blackmail	0	o	0	0
Arrest Overview		Fraud	8	1	0	0
<ul> <li>Arrest total</li> </ul>	162	Gambling	0	0	0	0
<ul> <li>% change from 2015</li> </ul>	-20.6	Kidnapping	0	0	0	0
<ul> <li>Adult arrest total</li> </ul>	146	Pornography	2	o	0	0
<ul> <li>Juvenile arrest total</li> </ul>	16	Prostitution	0	o	0	0
		Sodomy	1	1	0	0
<ul> <li>Arrest Rate per</li> </ul>		Sexual Assault w/Object	0	0	0	0
100,000 population	2723.6	Fondling	4	1	1	0
		Incest	0	o	0	0
		Statutory Rape	5	o	0	0
		Stolen Property	0	o	0	0
		Weapon Law Violation	2	1	0	1
		Total Group "A"	267	119	68	14





Total Arrests - 5 year trend



Agency/County Information

	Arrests		
Group "B" Arrests	Adult	Juvenile	
Bad Checks	1	0	
Curfew/Vagrancy	0	0	
Disorderly Conduct	13	0	
DUI	25	0	
Drunkenness	0	0	
Family Offense-nonviolent	0	0	
Liquor Law Violation	4	0	
Peeping Tom	0	0	
Runaways	0	0	
Trespass	2	0	
All Other Offenses	33	2	
Total Group "B"	78	2	

page 99