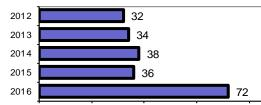
Aberdeen Police Department

Population: County: Bingham

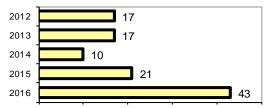
1,915

			Offe	nses	Arre	ests
		Group "A" Offenses	# Reported	# Cleared	Adult	Juvenile
		Murder	0	0	0	0
Offense Overview		Negligent Manslaughter	0	0	0	0
 Offense total 	72	Rape	0	0	0	0
 % change from 2015 	100.0	Robbery	1	0	0	0
 # of cleared offenses 	28	Aggravated Assault	0	0	0	0
 Percent cleared 	38.9	Burglary	3	0	0	0
		Larceny	16	6	5	0
 Group "A" Crime Rate 		Motor Vehicle Theft	2	2	0	0
per 100,000 population	3759.8	Arson	0	0	0	0
		Simple Assault	17	10	4	0
 Summary based reportir 	ng	Intimidation	1	1	1	0
crime rate per 100,000		Bribery	0	0	0	0
population is calculated		Counterfeiting/Forgery	2	0	0	0
for other state crime		Vandalism	14	1	0	0
comparisons only.	1148.8	Drug/Narcotics	3	3	2	0
		Drug Equipment	5	2	0	0
		Embezzlement	0	0	0	0
		Extortion/Blackmail	0	0	0	0
Arrest Overview		Fraud	5	1	0	0
 Arrest total 	43	Gambling	0	0	0	0
 % change from 2015 	104.8	Kidnapping	0	0	0	0
 Adult arrest total 	40	Pornography	0	0	0	0
 Juvenile arrest total 	3	Prostitution	0	0	0	0
		Sodomy	0	0	0	0
 Arrest Rate per 		Sexual Assault w/Object	0	0	0	0
100,000 population	2245.4	Fondling	1	1	0	0
		Incest	0	0	0	0
		Statutory Rape	1	1	1	0
		Stolen Property	1	0	0	0
		Weapon Law Violation	0	0	0	0
		Total Group "A"	72	28	13	0

Total Offenses - 5 year trend



Total Arrests - 5 year trend



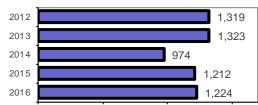
	Arrests		
Group "B" Arrests	Adult	Juvenile	
Bad Checks	0	0	
Curfew/Vagrancy	0	0	
Disorderly Conduct	3	0	
DUI	5	0	
Drunkenness	0	0	
Family Offense-nonviolent	0	0	
Liquor Law Violation	4	2	
Peeping Tom	0	0	
Runaways	0	0	
Trespass	3	0	
All Other Offenses	12	1	
Total Group "B"	27	3	

Blackfoot Police Department

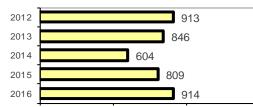
Population: 11,700

Blackfoot Poli	ce Dep	partment		Cou	inty:	Bingham
			Offe	nses	Arre	ests
		Group "A" Offenses	# Reported	# Cleared	Adult	Juvenile
		Murder	2	2	1	0
Offense Overview		Negligent Manslaughter	0	0	0	0
 Offense total 	1,224	Rape	8	8	0	1
 % change from 2015 	1.0	Robbery	0	0	0	0
 # of cleared offenses 	811	Aggravated Assault	35	34	16	2
 Percent cleared 	66.3	Burglary	84	46	32	2
		Larceny	260	91	45	18
 Group "A" Crime Rate 		Motor Vehicle Theft	24	14	6	3
per 100,000 population	10461.5	Arson	0	0	0	0
		Simple Assault	223	188	50	15
 Summary based reporting 	ng	Intimidation	22	19	4	3
crime rate per 100,000		Bribery	0	0	0	0
population is calculated		Counterfeiting/Forgery	5	4	3	0
for other state crime		Vandalism	134	36	9	11
comparisons only.	3529.9	Drug/Narcotics	186	173	152	9
		Drug Equipment	171	152	35	18
		Embezzlement	0	0	0	0
		Extortion/Blackmail	0	0	0	0
Arrest Overview		Fraud	42	24	7	2
 Arrest total 	914	Gambling	0	0	0	0
 % change from 2015 	13.0	Kidnapping	1	1	1	0
 Adult arrest total 	747	Pornography	2	2	0	0
 Juvenile arrest total 	167	Prostitution	0	0	0	0
		Sodomy	1	0	0	0
 Arrest Rate per 		Sexual Assault w/Object	0	0	0	0
100,000 population	7812.0	Fondling	8	3	1	0
		Incest	0	0	0	0
		Statutory Rape	1	1	0	0
		Stolen Property	5	5	2	0
		Weapon Law Violation	10	8	5	1





Total Arrests - 5 year trend



Agency/County Information

	Arrests		
Group "B" Arrests	Adult	Juvenile	
Bad Checks	0	0	
Curfew/Vagrancy	0	1	
Disorderly Conduct	48	15	
DUI	52	1	
Drunkenness	1	3	
Family Offense-nonviolent	3	0	
Liquor Law Violation	11	7	
Peeping Tom	0	0	
Runaways	0	8	
Trespass	6	5	
All Other Offenses	257	42	
Total Group "B"	378	82	

811

369

85

1,224

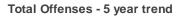
Total Group "A"

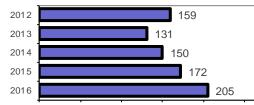
Shelley Police Department

Population: County:

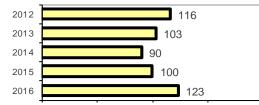
4,321 Bingham

			Offe	nses	Arre	ests
		Group "A" Offenses	# Reported	# Cleared	Adult	Juvenile
		Murder	0	0	0	0
Offense Overview		Negligent Manslaughter	0	0	0	0
 Offense total 	205	Rape	1	1	0	0
 % change from 2015 	19.2	Robbery	1	1	1	0
 # of cleared offenses 	124	Aggravated Assault	14	14	6	0
 Percent cleared 	60.5	Burglary	14	3	3	0
		Larceny	44	10	4	2
 Group "A" Crime Rate 		Motor Vehicle Theft	2	2	1	0
per 100,000 population	4744.3	Arson	0	0	0	0
		Simple Assault	35	27	8	2
 Summary based reporting 	g	Intimidation	7	6	1	0
crime rate per 100,000		Bribery	0	0	0	0
population is calculated		Counterfeiting/Forgery	0	0	0	0
for other state crime		Vandalism	18	4	0	0
comparisons only.	1758.9	Drug/Narcotics	27	25	20	4
		Drug Equipment	29	25	8	3
		Embezzlement	0	0	0	0
		Extortion/Blackmail	0	0	0	0
Arrest Overview		Fraud	6	2	0	0
 Arrest total 	123	Gambling	0	0	0	0
 % change from 2015 	23.0	Kidnapping	0	0	0	0
 Adult arrest total 	104	Pornography	0	0	0	0
 Juvenile arrest total 	19	Prostitution	0	0	0	0
		Sodomy	0	0	0	0
 Arrest Rate per 		Sexual Assault w/Object	0	0	0	0
100,000 population	2846.6	Fondling	4	1	1	0
		Incest	0	0	0	0
		Statutory Rape	0	0	0	0
		Stolen Property	2	2	1	0
		Weapon Law Violation	1	1	0	0
		Total Group "A"	205	124	54	11





Total Arrests - 5 year trend



	Arrests		
Group "B" Arrests	Adult	Juvenile	
Bad Checks	0	0	
Curfew/Vagrancy	0	0	
Disorderly Conduct	9	2	
DUI	5	0	
Drunkenness	0	0	
Family Offense-nonviolent	0	0	
Liquor Law Violation	3	1	
Peeping Tom	0	0	
Runaways	0	2	
Trespass	4	0	
All Other Offenses	29	3	
Total Group "B"	50	8	

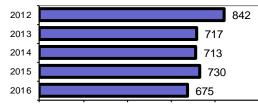
Bingham County Sheriff

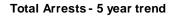
Population: County:

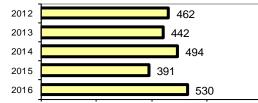
27,182 Bingham

			Offe	nses	Arre	ests
		Group "A" Offenses	# Reported	# Cleared	Adult	Juvenile
		Murder	0	0	0	0
Offense Overview		Negligent Manslaughter	0	0	0	0
 Offense total 	675	Rape	15	13	1	0
 % change from 2015 	-7.5	Robbery	0	0	0	0
 # of cleared offenses 	420	Aggravated Assault	26	24	15	1
 Percent cleared 	62.2	Burglary	52	20	15	0
		Larceny	117	38	16	2
 Group "A" Crime Rate 		Motor Vehicle Theft	32	18	12	3
per 100,000 population	2483.3	Arson	2	0	0	0
		Simple Assault	143	111	44	3
 Summary based reporting 	ig	Intimidation	9	7	5	1
crime rate per 100,000		Bribery	0	0	0	0
population is calculated		Counterfeiting/Forgery	2	2	0	0
for other state crime		Vandalism	66	18	7	2
comparisons only.	897.7	Drug/Narcotics	98	90	79	5
		Drug Equipment	59	52	7	0
		Embezzlement	1	1	0	0
		Extortion/Blackmail	0	0	0	0
Arrest Overview		Fraud	21	8	0	2
 Arrest total 	530	Gambling	0	0	0	0
 % change from 2015 	35.5	Kidnapping	1	1	1	0
 Adult arrest total 	484	Pornography	0	0	0	0
 Juvenile arrest total 	46	Prostitution	0	0	0	0
		Sodomy	1	1	0	0
 Arrest Rate per 		Sexual Assault w/Object	0	0	0	0
100,000 population	1949.8	Fondling	12	8	1	1
		Incest	1	1	0	0
		Statutory Rape	3	1	0	0
		Stolen Property	7	5	5	0
		Weapon Law Violation	7	1	1	0
		Total Group "A"	675	420	209	20









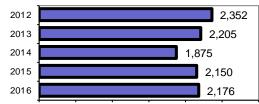
	Arrests		
Group "B" Arrests	Adult	Juvenile	
Bad Checks	0	0	
Curfew/Vagrancy	0	0	
Disorderly Conduct	19	1	
DUI	71	3	
Drunkenness	0	0	
Family Offense-nonviolent	2	0	
Liquor Law Violation	14	2	
Peeping Tom	0	0	
Runaways	0	11	
Trespass	14	2	
All Other Offenses	155	7	
Total Group "B"	275	26	

Bingham County Total

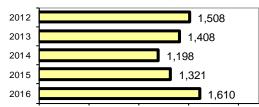
Population: 45,118 County: Bingham

Offenses Arrests # Reported # Cleared Adult Juvenile Group "A" Offenses Murder **Offense Overview** Negligent Manslaughter Offense total 2,176 Rape • % change from 2015 Robbery 1.2 • # of cleared offenses 1,383 Aggravated Assault Percent cleared 63.6 Burglary Larceny • Group "A" Crime Rate Motor Vehicle Theft per 100,000 population 4822.9 Arson Simple Assault • Summary based reporting Intimidation crime rate per 100,000 Bribery population is calculated Counterfeiting/Forgery for other state crime Vandalism 1673.4 Drug/Narcotics comparisons only. Drug Equipment Embezzlement Extortion/Blackmail Fraud **Arrest Overview** 1,610 Gambling Arrest total • % change from 2015 21.9 Kidnapping 2 • Adult arrest total 1,375 Pornography Juvenile arrest total Prostitution Sodomy Arrest Rate per Sexual Assault w/Object 100,000 population 3568.4 Fondling Incest Statutory Rape Stolen Property Weapon Law Violation Total Group "A" 2,176 1,383

Total Offenses - 5 year trend



Total Arrests - 5 year trend



	Arrests		
Group "B" Arrests	Adult	Juvenile	
Bad Checks	0	0	
Curfew/Vagrancy	0	1	
Disorderly Conduct	79	18	
DUI	133	4	
Drunkenness	1	3	
Family Offense-nonviolent	5	0	
Liquor Law Violation	32	12	
Peeping Tom	0	0	
Runaways	0	21	
Trespass	27	7	
All Other Offenses	453	53	
Total Group "B"	730	119	