Bellevue Marshal

2014

2015

2016

Agency/County Information

100,000 population

Population: 2,296 County: Blaine

Arrests

Offenses

0

0

0

0

0

56

			5	11000	/ 410	7010
		Group "A" Offenses	# Reported	# Cleared	Adult	Juvenile
		Murder	0	0	0	0
Offense Overview		Negligent Manslaughter	0	0	0	0
 Offense total 	56	Rape	2	2	2	0
% change from 2015	-11.1	Robbery	0	0	0	0
# of cleared offenses	40	Aggravated Assault	3	3	4	0
 Percent cleared 	71.4	Burglary	5	1	1	3
		Larceny	11	8	6	3
 Group "A" Crime Rate 		Motor Vehicle Theft	2	0	0	0
per 100,000 population	2439.0	Arson	0	0	0	0
		Simple Assault	6	5	4	0
 Summary based reporti 	ng	Intimidation	0	0	0	0
crime rate per 100,000		Bribery	0	0	0	0
population is calculated		Counterfeiting/Forgery	2	1	1	0
for other state crime		Vandalism	9	4	3	0
comparisons only.	1001.7	Drug/Narcotics	9	9	7	1
		Drug Equipment	7	7	2	2
		Embezzlement	0	0	0	0
		Extortion/Blackmail	0	0	0	0
Arrest Overview		Fraud	0	0	0	0
 Arrest total 	68	Gambling	0	0	0	0
% change from 2015	-13.9	Kidnapping	0	0	0	0
 Adult arrest total 	54	Pornography	0	0	0	0
 Juvenile arrest total 	14	Prostitution	0	0	0	0
		Sodomy	0	0	0	0
 Arrest Rate per 		Sexual Assault w/Object	0	0	0	0
100 000 namulation	2004 7	Fondling.	0	0	_	

Total Offenses - 5 year trend

2961.7

Fondling

Statutory Rape

Stolen Property

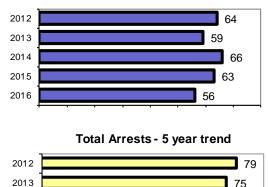
Total Group "A"

Weapon Law Violation

Incest

79

68



39

	Arrests	
Group "B" Arrests	Adult	Juvenile
Bad Checks	0	0
Curfew/Vagrancy	0	0
Disorderly Conduct	0	0
DUI	16	1
Drunkenness	0	0
Family Offense-nonviolent	0	0
Liquor Law Violation	2	0
Peeping Tom	0	0
Runaways	0	1
Trespass	0	0
All Other Offenses	6	3
Total Group "B"	24	5

0

0

0

0

0

30

0

0

0

0

40

0

0

0

0

0

Hailey Police Department

Population: 8,175 County: Blaine

Offense Overview	
 Offense total 	194
% change from 2015	2.6
# of cleared offenses	147
 Percent cleared 	75.8

- Group "A" Crime Rate per 100,000 population 2373.1
- Summary based reporting crime rate per 100,000 population is calculated for other state crime comparisons only.

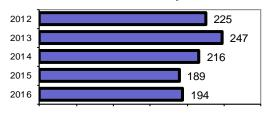
Arrest Overview

 Arrest total 	277
% change from 2015	4.5
 Adult arrest total 	184
 Juvenile arrest total 	93

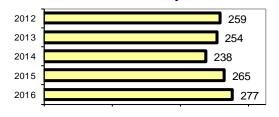
• Arrest Rate per 100,000 population 3388.4

	Offenses		Arrests	
Group "A" Offenses	# Reported	# Cleared	Adult	Juvenile
Murder	0	0	0	0
Negligent Manslaughter	0	0	0	0
Rape	1	1	1	0
Robbery	1	1	1	0
Aggravated Assault	21	20	16	3
Burglary	17	10	5	4
Larceny	19	7	0	6
Motor Vehicle Theft	5	3	2	0
Arson	0	0	0	0
Simple Assault	29	27	21	1
Intimidation	12	12	6	3
Bribery	1	1	0	0
Counterfeiting/Forgery	0	0	0	0
Vandalism	31	12	6	3
Drug/Narcotics	29	29	16	13
Drug Equipment	17	17	1	0
Embezzlement	0	0	0	0
Extortion/Blackmail	0	0	1	0
Fraud	5	2	0	0
Gambling	0	0	0	0
Kidnapping	3	2	1	0
Pornography	0	0	0	0
Prostitution	0	0	0	0
Sodomy	0	0	0	0
Sexual Assault w/Object	0	0	0	0
Fondling	0	0	0	0
Incest	0	0	0	0
Statutory Rape	0	0	0	0
Stolen Property	2	2	0	1
Weapon Law Violation	1	1	0	0
Total Group "A"	194	147	77	34

Total Offenses - 5 year trend



Total Arrests - 5 year trend



	Arrests	
Group "B" Arrests	Adult	Juvenile
Bad Checks	0	0
Curfew/Vagrancy	0	0
Disorderly Conduct	7	1
DUI	41	2
Drunkenness	0	0
Family Offense-nonviolent	1	0
Liquor Law Violation	11	24
Peeping Tom	0	0
Runaways	0	0
Trespass	3	0
All Other Offenses	44	32
Total Group "B"	107	59

page 107

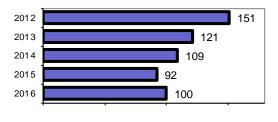
Ketchum Police Department

Population: 2,732 County: Blaine

			Offe	nses	Arre	ests
		Group "A" Offenses	# Reported	# Cleared	Adult	Juvenile
		Murder	0	0	0	0
Offense Overview		Negligent Manslaughter	0	0	0	0
 Offense total 	100	Rape	1	1	1	0
% change from 2015	8.7	Robbery	0	0	0	0
# of cleared offenses	51	Aggravated Assault	9	7	5	0
 Percent cleared 	51.0	Burglary	7	3	4	0
		Larceny	30	10	6	0
 Group "A" Crime Rate 		Motor Vehicle Theft	2	1	0	0
per 100,000 population	3660.3	Arson	0	0	0	0
		Simple Assault	10	8	4	0
 Summary based reporting 	g	Intimidation	2	0	0	0
crime rate per 100,000		Bribery	0	0	0	0
population is calculated		Counterfeiting/Forgery	3	2	1	0
for other state crime		Vandalism	13	1	0	0
comparisons only.	1793.6	Drug/Narcotics	11	11	5	0
		Drug Equipment	7	7	0	0
		Embezzlement	0	0	0	0
		Extortion/Blackmail	0	0	0	0
Arrest Overview		Fraud	2	0	0	0
 Arrest total 	66	Gambling	0	0	0	0
% change from 2015	26.9	Kidnapping	0	0	0	0
 Adult arrest total 	66	Pornography	1	0	0	0
 Juvenile arrest total 	0	Prostitution	0	0	0	0
		Sodomy	0	0	0	0
 Arrest Rate per 		Sexual Assault w/Object	0	0	0	0
100,000 population	2415.8	Fondling	0	0	0	0
		Incest	0	0	0	0
		Statutory Rape	0	0	0	0
		Stolen Property	2	0	0	0
		Weapon Law Violation	0	0	0	0

Total Group "A"

Total Offenses - 5 year trend



Total Arrests - 5 year trend				
2012	87			
2013	51			
2014	65			
2015	52			
2016	66			

	Arrests	
Group "B" Arrests	Adult	Juvenile
Bad Checks	0	0
Curfew/Vagrancy	0	0
Disorderly Conduct	0	0
DUI	30	0
Drunkenness	0	0
Family Offense-nonviolent	0	0
Liquor Law Violation	2	0
Peeping Tom	0	0
Runaways	0	0
Trespass	3	0
All Other Offenses	5	0
Total Group "B"	40	0

100

Agency/County Information

page 108

Sun Valley Police Department

Population: 1,426 County: Blaine

Offense Overview	
 Offense total 	30
% change from 2015	-21.1
# of cleared offenses	16
 Percent cleared 	53.3

- Group "A" Crime Rate per 100,000 population 2103.8
- Summary based reporting crime rate per 100,000 population is calculated for other state crime comparisons only.

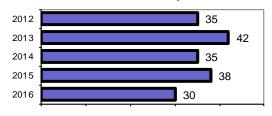
Arrest Overview

Arrest total	27
% change from 2015	-28.9
 Adult arrest total 	23
 Juvenile arrest total 	4

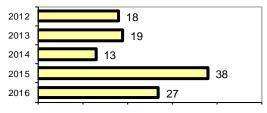
Arrest Rate per 100,000 population 1893.4

	Offenses		Arrests	
Group "A" Offenses	# Reported	# Cleared	Adult	Juvenile
Murder	0	0	0	0
Negligent Manslaughter	0	0	0	0
Rape	0	0	0	0
Robbery	0	0	0	0
Aggravated Assault	1	1	1	0
Burglary	1	0	0	0
Larceny	3	0	0	0
Motor Vehicle Theft	0	0	0	0
Arson	0	0	0	0
Simple Assault	3	1	1	0
Intimidation	2	1	1	0
Bribery	0	0	0	0
Counterfeiting/Forgery	1	0	0	0
Vandalism	6	2	0	0
Drug/Narcotics	4	4	3	0
Drug Equipment	5	5	1	1
Embezzlement	1	1	1	0
Extortion/Blackmail	0	0	0	0
Fraud	3	1	0	0
Gambling	0	0	0	0
Kidnapping	0	0	0	0
Pornography	0	0	0	0
Prostitution	0	0	0	0
Sodomy	0	0	0	0
Sexual Assault w/Object	0	0	0	0
Fondling	0	0	0	0
Incest	0	0	0	0
Statutory Rape	0	0	0	0
Stolen Property	0	0	0	0
Weapon Law Violation	0	0	0	0
Total Group "A"	30	16	8	1

Total Offenses - 5 year trend



Total Arrests - 5 year trend



	Arrests		
Group "B" Arrests	Adult	Juvenile	
Bad Checks	0	0	
Curfew/Vagrancy	0	0	
Disorderly Conduct	0	0	
DUI	7	0	
Drunkenness	0	0	
Family Offense-nonviolent	0	0	
Liquor Law Violation	2	2	
Peeping Tom	0	0	
Runaways	0	0	
Trespass	0	0	
All Other Offenses	6	1	
Total Group "B"	15	3	

Agency/County Information

page 109

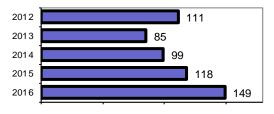
2016 Crime In Idaho

Blaine County Sheriff

Population: 7,157 County: Blaine

			Offe	nses	Arre	ests
		Group "A" Offenses	# Reported	# Cleared	Adult	Juvenile
		Murder	0	0	0	0
Offense Overview		Negligent Manslaughter	0	0	0	0
 Offense total 	149	Rape	1	0	0	0
% change from 2015	26.3	Robbery	0	0	0	0
# of cleared offenses	83	Aggravated Assault	4	3	4	0
 Percent cleared 	55.7	Burglary	14	3	0	3
		Larceny	25	2	0	0
 Group "A" Crime Rate 		Motor Vehicle Theft	4	1	0	0
per 100,000 population	2081.9	Arson	1	1	1	0
		Simple Assault	14	12	8	1
 Summary based reportir 	ng	Intimidation	1	0	0	0
crime rate per 100,000		Bribery	0	0	0	0
population is calculated		Counterfeiting/Forgery	1	0	0	0
for other state crime		Vandalism	16	7	2	0
comparisons only.	684.6	Drug/Narcotics	26	25	19	0
		Drug Equipment	21	21	5	0
		Embezzlement	2	1	0	0
		Extortion/Blackmail	0	0	0	0
Arrest Overview		Fraud	11	1	0	0
 Arrest total 	135	Gambling	0	0	0	0
% change from 2015	26.2	Kidnapping	0	0	0	0
 Adult arrest total 	120	Pornography	0	0	0	0
 Juvenile arrest total 	15	Prostitution	0	0	0	0
		Sodomy	0	0	0	0
 Arrest Rate per 		Sexual Assault w/Object	0	0	0	0
100,000 population	1886.3	Fondling	5	4	1	2
		Incest	0	0	0	0
		Statutory Rape	0	0	0	0
		Stolen Property	3	2	1	0
		Weapon Law Violation	0	0	0	0
		Total Group "A"	149	83	41	6

Total Offenses - 5 year trend



	Total Arrests - 5 year trend
2012	166
2013	118
2014	90
2015	107
2016	135

	Arrests		
Group "B" Arrests	Adult	Juvenile	
Bad Checks	0	0	
Curfew/Vagrancy	0	0	
Disorderly Conduct	0	0	
DUI	41	0	
Drunkenness	0	0	
Family Offense-nonviolent	0	0	
Liquor Law Violation	6	0	
Peeping Tom	0	0	
Runaways	0	0	
Trespass	3	0	
All Other Offenses	29	9	
Total Group "B"	79	9	

Agency/County Information

page 110

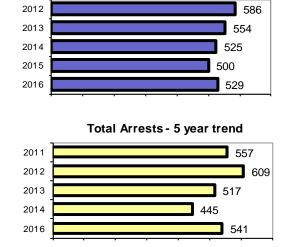
Blaine County Total

Population: 21,786 County: Blaine

			Offe	nses	Arre	ests
		Group "A" Offenses	# Reported	# Cleared	Adult	Juvenile
		Murder	0	0	0	0
Offense Overview		Negligent Manslaughter	0	0	0	0
 Offense total 	529	Rape	5	4	4	0
% change from 2015	5.8	Robbery	1	1	1	0
# of cleared offenses	337	Aggravated Assault	38	34	30	3
 Percent cleared 	63.7	Burglary	44	17	10	10
		Larceny	88	27	12	9
 Group "A" Crime Rate 		Motor Vehicle Theft	13	5	2	0
per 100,000 population	2428.2	Arson	1	1	1	0
		Simple Assault	62	53	38	2
 Summary based reportir 	ng	Intimidation	17	13	7	3
crime rate per 100,000		Bribery	1	1	0	0
population is calculated		Counterfeiting/Forgery	7	3	2	0
for other state crime		Vandalism	75	26	11	3
comparisons only.	872.1	Drug/Narcotics	79	78	50	14
		Drug Equipment	57	57	9	3
		Embezzlement	3	2	1	0
		Extortion/Blackmail	0	0	1	0
Arrest Overview		Fraud	21	4	0	0
 Arrest total 	573	Gambling	0	0	0	0
% change from 2015	21.6	Kidnapping	3	2	1	0
 Adult arrest total 	447	Pornography	1	0	0	0
 Juvenile arrest total 	126	Prostitution	0	0	0	0
		Sodomy	0	0	0	0
 Arrest Rate per 		Sexual Assault w/Object	0	0	0	0
100,000 population	2630.1	Fondling	5	4	1	2
		Incest	0	0	0	0
		Statutory Rape	0	0	0	0
		Stolen Property	7	4	1	1
		Weapon Law Violation	1	1	0	0

Total Group "A"

Total Offenses - 5 year trend



	Arrests		
Group "B" Arrests	Adult	Juvenile	
Bad Checks	0	0	
Curfew/Vagrancy	0	0	
Disorderly Conduct	7	1	
DUI	135	3	
Drunkenness	0	0	
Family Offense-nonviolent	1	0	
Liquor Law Violation	23	26	
Peeping Tom	0	0	
Runaways	0	1	
Trespass	9	0	
All Other Offenses	90	45	
Total Group "B"	265	76	

337

182

50