Agency 2016 Crime Report

Bonners Ferry Police Department

Population: County: 2,549

Boundary

Offense O	verview
-----------	---------

 Offense total 	153
% change from 2015	10.1
# of cleared offenses	126
 Percent cleared 	82.4

- Group "A" Crime Rate per 100,000 population 6002.4
- Summary based reporting crime rate per 100,000 population is calculated for other state crime comparisons only.

Arrest Overview

 Arrest total 	173
% change from 2015	19.3
 Adult arrest total 	163
 Juvenile arrest total 	10

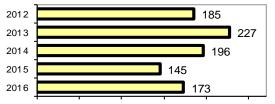
Arrest Rate per 100,000 population 6787.0

	Offenses			ests
Group "A" Offenses	# Reported	# Cleared	Adult	Juvenile
Murder	0	0	0	0
Negligent Manslaughter	0	0	0	0
Rape	1	1	1	0
Robbery	0	0	0	0
Aggravated Assault	6	6	3	0
Burglary	15	2	2	1
Larceny	27	19	17	3
Motor Vehicle Theft	1	1	1	0
Arson	0	0	0	0
Simple Assault	13	13	10	2
Intimidation	0	0	0	0
Bribery	0	0	0	0
Counterfeiting/Forgery	1	1	1	0
Vandalism	5	1	1	0
Drug/Narcotics	39	39	43	3
Drug Equipment	40	40	8	0
Embezzlement	0	0	0	0
Extortion/Blackmail	0	0	0	0
Fraud	1	0	0	0
Gambling	0	0	0	0
Kidnapping	0	0	0	0
Pornography	1	1	0	0
Prostitution	0	0	0	0
Sodomy	0	0	0	0
Sexual Assault w/Object	0	0	0	0
Fondling	3	2	1	0
Incest	0	0	0	0
Statutory Rape	0	0	0	0
Stolen Property	0	0	0	0
Weapon Law Violation	0	0	0	0
Total Group "A"	153	126	88	9

Total Offenses - 5 year trend



Total Arrests - 5 year trend



	Arrests		
Group "B" Arrests	Adult	Juvenile	
Bad Checks	0	0	
Curfew/Vagrancy	0	0	
Disorderly Conduct	0	0	
DUI	34	0	
Drunkenness	0	0	
Family Offense-nonviolent	0	0	
Liquor Law Violation	0	0	
Peeping Tom	0	0	
Runaways	0	0	
Trespass	0	0	
All Other Offenses	41	1	
Total Group "B"	75	1	

Agency 2016 Crime Report

Boundary County Sheriff

Population: 8,904 County: Boundary

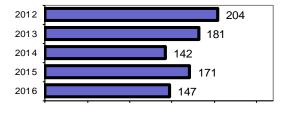
		Group "A" Offens
		Murder
Offense Overview		Negligent Mansla
 Offense total 	147	Rape
% change from 2015	-14.0	Robbery
# of cleared offenses	50	Aggravated Assa
 Percent cleared 	34.0	Burglary
		Larceny
 Group "A" Crime Rate 		Motor Vehicle The
per 100,000 population	1650.9	Arson
		Simple Assault
 Summary based reportin 	g	Intimidation
crime rate per 100,000		Bribery
population is calculated		Counterfeiting/Fo
for other state crime		Vandalism
comparisons only.	932.2	Drug/Narcotics
		Drug Equipment
		Embezzlement
		Extortion/Blackma
Arrest Overview		Fraud
 Arrest total 	48	Gambling
% change from 2015	-7.7	Kidnapping
 Adult arrest total 	46	Pornography

2

539.1

	Offenses			ests
Group "A" Offenses	# Reported	# Cleared	Adult	Juvenile
Murder	0	0	0	0
Negligent Manslaughter	0	0	0	0
Rape	2	0	0	0
Robbery	0	0	0	0
Aggravated Assault	4	4	3	0
Burglary	31	1	1	0
Larceny	39	4	4	0
Motor Vehicle Theft	6	0	0	0
Arson	1	1	1	0
Simple Assault	27	22	16	1
Intimidation	4	4	3	0
Bribery	0	0	0	0
Counterfeiting/Forgery	2	0	0	0
Vandalism	18	6	3	0
Drug/Narcotics	4	4	5	0
Drug Equipment	3	3	0	1
Embezzlement	2	0	0	0
Extortion/Blackmail	0	0	0	0
Fraud	3	0	0	0
Gambling	0	0	0	0
Kidnapping	0	0	0	0
Pornography	0	0	0	0
Prostitution	0	0	0	0
Sodomy	0	0	0	0
Sexual Assault w/Object	0	0	0	0
Fondling	0	0	0	0
Incest	0	0	0	0
Statutory Rape	1	1	1	0
Stolen Property	0	0	0	0
Weapon Law Violation	0	0	0	0
Total Group "A"	147	50	37	2

Total Offenses - 5 year trend



Total Arrests - 5 year trend
102
45
56
52
48

	Arrests		
Group "B" Arrests	Adult	Juvenile	
Bad Checks	0	0	
Curfew/Vagrancy	0	0	
Disorderly Conduct	0	0	
DUI	5	0	
Drunkenness	0	0	
Family Offense-nonviolent	0	0	
Liquor Law Violation	0	0	
Peeping Tom	0	0	
Runaways	0	0	
Trespass	1	0	
All Other Offenses	3	0	
Total Group "B"	9	0	

Agency/County Information

• Juvenile arrest total

 Arrest Rate per 100,000 population

page 124

2016 Crime In Idaho

Agency 2016 Crime Report

Boundary County Total

58.7

Population: 11,453 County: Boundary

Offense total	300
% change from 2015	-3.2
# of cleared offenses	176

- Group "A" Crime Rate per 100,000 population 2619.4
- Summary based reporting crime rate per 100,000 population is calculated for other state crime comparisons only.

Arrest Overview

Offense Overview


Percent cleared

 Arrest total 	221
% change from 2015	12.2
 Adult arrest total 	209
 Juvenile arrest total 	12

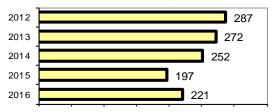
Arrest Rate per 100,000 population 1929.6

	Offenses		Arre	ests
Group "A" Offenses	# Reported	# Cleared	Adult	Juvenile
Murder	0	0	0	0
Negligent Manslaughter	0	0	0	0
Rape	3	1	1	0
Robbery	0	0	0	0
Aggravated Assault	10	10	6	0
Burglary	46	3	3	1
Larceny	66	23	21	3
Motor Vehicle Theft	7	1	1	0
Arson	1	1	1	0
Simple Assault	40	35	26	3
Intimidation	4	4	3	0
Bribery	0	0	0	0
Counterfeiting/Forgery	3	1	1	0
Vandalism	23	7	4	0
Drug/Narcotics	43	43	48	3
Drug Equipment	43	43	8	1
Embezzlement	2	0	0	0
Extortion/Blackmail	0	0	0	0
Fraud	4	0	0	0
Gambling	0	0	0	0
Kidnapping	0	0	0	0
Pornography	1	1	0	0
Prostitution	0	0	0	0
Sodomy	0	0	0	0
Sexual Assault w/Object	0	0	0	0
Fondling	3	2	1	0
Incest	0	0	0	0
Statutory Rape	1	1	1	0
Stolen Property	0	0	0	0
Weapon Law Violation	0	0	0	0
Total Group "A"	300	176	125	11

Total Offenses - 5 year trend



Total Arrests - 5 year trend



	Arrests	
Group "B" Arrests	Adult	Juvenile
Bad Checks	0	0
Curfew/Vagrancy	0	0
Disorderly Conduct	0	0
DUI	39	0
Drunkenness	0	0
Family Offense-nonviolent	0	0
Liquor Law Violation	0	0
Peeping Tom	0	0
Runaways	0	0
Trespass	1	0
All Other Offenses	44	1
Total Group "B"	84	1

Agency/County Information

page 125