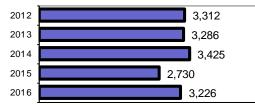
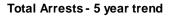
# Caldwell Police Department

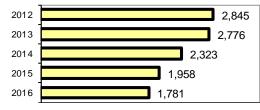
Population: 52,792 County: Canyon

|   | -      |                                | Offenses Arrests     |          |          |          |
|---|--------|--------------------------------|----------------------|----------|----------|----------|
|   |        | Group "A" Offenses             | # Reported # Cleared |          | Adult    | Juvenile |
|   |        | Murder                         | # iteponed<br>0      |          | 0        |          |
| Offense Overview                          |        | Negligent Manslaughter         | 0                    | 0        | 0        | 0        |
| Offense total                             | 3,226  | Rape                           | 0                    | 0        | 0        | 2        |
| % change from 2015                        | 18.2   | Robbery                        | 5                    | 4        | 6        | 2        |
| <ul> <li># of cleared offenses</li> </ul> | 1,726  | Aggravated Assault             | 115                  | 93       | 49       | 2        |
| <ul> <li>Percent cleared</li> </ul>       | 53.5   |                                | 175                  | 93<br>37 | 31       | 15       |
| Percent cleared                           | 53.5   | Burglary                       |                      |          |          |          |
| · Craun "A" Crime Date                    |        | Larceny<br>Motor Vehicle Theft | 742                  | 152      | 92       | 27       |
| Group "A" Crime Rate                      | 0110.0 |                                | 130                  | 26       |          | 4        |
| per 100,000 population                    | 6110.8 | Arson                          | 3                    | 2        | 0<br>192 | 0        |
|   |        | Simple Assault                 | 460                  | 417      | 192      | 41       |
| Summary based reportir                    | ng     | Intimidation                   | 15                   | 12       | 1        | 0        |
| crime rate per 100,000                    |        | Bribery                        | 0                    | 0        | 0        | 0        |
| population is calculated                  |        | Counterfeiting/Forgery         | 54                   | 11       | 0        | 0        |
| for other state crime                     | 0007.0 | Vandalism                      | 425                  | 101      | 26       | 20       |
| comparisons only.                         | 2227.6 | Drug/Narcotics                 | 382                  | 362      | 221      | 27       |
|   |        | Drug Equipment                 | 400                  | 382      | 230      | 32       |
|   |        | Embezzlement                   | 11                   | (        | 0        | 0        |
|   |        | Extortion/Blackmail            | 3                    | 1        | 0        | 0        |
| Arrest Overview                           | 4 704  | Fraud                          | 155                  | 22       | 0        | 2        |
| Arrest total                              | 1,781  | Gambling                       | 0                    | 0        | 0        | 0        |
| % change from 2015                        | -9.0   | Kidnapping                     | 5                    | 4        | 0        | 0        |
| Adult arrest total                        | 1,466  | Pornography                    | 1                    | 1        | 0        | 0        |
| <ul> <li>Juvenile arrest total</li> </ul> | 315    | Prostitution                   | 1                    | 0        | 0        | 0        |
|   |        | Sodomy                         | 1                    | 1        | 0        | 0        |
| Arrest Rate per                           |        | Sexual Assault w/Object        |                      | 1        | 0        | 0        |
| 100,000 population                        | 3373.6 | Fondling                       | 23                   | 17       | 2        | 11       |
|   |        | Incest                         | 0                    | 0        | 0        | 0        |
|   |        | Statutory Rape                 | 0                    | 0        | 0        | 0        |
|   |        | Stolen Property                | 46                   | 11       | 3        | 3        |
|   |        | Weapon Law Violation           | 65                   | 58       | 18       | 7        |
|   |        | Total Group "A"                | 3,226                | 1,726    | 872      | 200      |

#### Total Offenses - 5 year trend







Agency/County Information

|                           | Arrests |          |  |  |
|---------------------------|---------|----------|--|--|
| Group "B" Arrests         | Adult   | Juvenile |  |  |
| Bad Checks                | 2       | 0        |  |  |
| Curfew/Vagrancy           | 0       | 4        |  |  |
| Disorderly Conduct        | 169     | 15       |  |  |
| DUI                       | 134     | 0        |  |  |
| Drunkenness               | 36      | 11       |  |  |
| Family Offense-nonviolent | 83      | 1        |  |  |
| Liquor Law Violation      | 10      | 0        |  |  |
| Peeping Tom               | 0       | 0        |  |  |
| Runaways                  | 0       | 70       |  |  |
| Trespass                  | 13      | 0        |  |  |
| All Other Offenses        | 147     | 14       |  |  |
| Total Group "B"           | 594     | 115      |  |  |

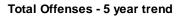
page 128

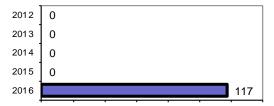
2016 Crime In Idaho

# Middleton Police Department

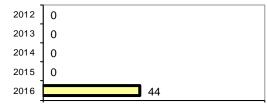
Population: 6,828 County: Canyon

|  |        |                         | Offe       | enses     | Arre  | ests     |
|--|--------|-------------------------|------------|-----------|-------|----------|
|  |        | Group "A" Offenses      | # Reported | # Cleared | Adult | Juvenile |
|  |        | Murder                  | 0          | 0         | 0     | 0        |
| Offense Overview                           |        | Negligent Manslaughter  | 0          | 0         | 0     | 0        |
| <ul> <li>Offense total</li> </ul>          | 117    | Rape                    | 1          | 0         | 0     | 0        |
| <ul> <li>% change from 2015</li> </ul>     | n/a    | Robbery                 | 0          | 0         | 0     | 0        |
| <ul> <li># of cleared offenses</li> </ul>  | 33     | Aggravated Assault      | 7          | 4         | 2     | 0        |
| <ul> <li>Percent cleared</li> </ul>        | 28.2   | Burglary                | 29         | 1         | 1     | 0        |
|  |        | Larceny                 | 18         | 4         | 2     | 0        |
| <ul> <li>Group "A" Crime Rate</li> </ul>   |        | Motor Vehicle Theft     | 4          | 0         | 0     | 0        |
| per 100,000 population                     | 1713.5 | Arson                   | 0          | 0         | 0     | 0        |
|  |        | Simple Assault          | 13         | 10        | 10    | 1        |
| <ul> <li>Summary based reportin</li> </ul> | g      | Intimidation            | 1          | 1         | 0     | 0        |
| crime rate per 100,000                     |        | Bribery                 | 0          | 0         | 0     | 0        |
| population is calculated                   |        | Counterfeiting/Forgery  | 1          | 0         | 0     | 0        |
| for other state crime                      |        | Vandalism               | 7          | 2         | 1     | 0        |
| comparisons only.                          | 864.1  | Drug/Narcotics          | 14         | 6         | 3     | 0        |
|  |        | Drug Equipment          | 12         | 4         | 5     | 0        |
|  |        | Embezzlement            | 0          | 0         | 0     | 0        |
|  |        | Extortion/Blackmail     | 0          | 0         | 0     | 0        |
| Arrest Overview                            |        | Fraud                   | 4          | 0         | 0     | 0        |
| <ul> <li>Arrest total</li> </ul>           | 44     | Gambling                | 0          | 0         | 0     | 0        |
| <ul> <li>% change from 2015</li> </ul>     | n/a    | Kidnapping              | 0          | 0         | 0     | 0        |
| <ul> <li>Adult arrest total</li> </ul>     | 43     | Pornography             | 0          | 0         | 0     | 0        |
| <ul> <li>Juvenile arrest total</li> </ul>  | 1      | Prostitution            | 0          | 0         | 0     | 0        |
|  |        | Sodomy                  | 0          | 0         | 0     | 0        |
| <ul> <li>Arrest Rate per</li> </ul>        |        | Sexual Assault w/Object | 1          | 0         | 0     | 0        |
| 100,000 population                         | 644.4  | Fondling                | 3          | 0         | 0     | 0        |
|  |        | Incest                  | 0          | 0         | 0     | 0        |
|  |        | Statutory Rape          | 0          | 0         | 0     | 0        |
|  |        | Stolen Property         | 1          | 0         | 0     | 0        |
|  |        | Weapon Law Violation    | 1          | 1         | 0     | 0        |
|  |        | Total Group "A"         | 117        | 33        | 24    | 1        |





Total Arrests - 5 year trend



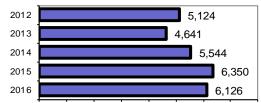
|                           | Arrests |          |  |
|---------------------------|---------|----------|--|
| Group "B" Arrests         | Adult   | Juvenile |  |
| Bad Checks                | 0       | 0        |  |
| Curfew/Vagrancy           | 0       | 0        |  |
| Disorderly Conduct        | 3       | 0        |  |
| DUI                       | 13      | 0        |  |
| Drunkenness               | 1       | 0        |  |
| Family Offense-nonviolent | 1       | 0        |  |
| Liquor Law Violation      | 0       | 0        |  |
| Peeping Tom               | 0       | 0        |  |
| Runaways                  | 0       | 0        |  |
| Trespass                  | 1       | 0        |  |
| All Other Offenses        | 0       | 0        |  |
| Total Group "B"           | 19      | 0        |  |

## Nampa Police Department


Population: 91,520 County: Canyon

|  |        |                         | Offe       | enses     | Arre  | ests     |
|--|--------|-------------------------|------------|-----------|-------|----------|
|  |        | Group "A" Offenses      | # Reported | # Cleared | Adult | Juvenile |
|  |        | Murder                  | 6          | 5         | 1     | 0        |
| Offense Overview                           |        | Negligent Manslaughter  | 0          | 0         | 0     | 0        |
| <ul> <li>Offense total</li> </ul>          | 6,126  | Rape                    | 63         | 8         | 1     | 2        |
| <ul> <li>% change from 2015</li> </ul>     | -3.5   | Robbery                 | 19         | 4         | 4     | 0        |
| <ul> <li># of cleared offenses</li> </ul>  | 2,578  | Aggravated Assault      | 218        | 159       | 89    | 5        |
| <ul> <li>Percent cleared</li> </ul>        | 42.1   | Burglary                | 542        | 92        | 87    | 15       |
|  |        | Larceny                 | 1,901      | 411       | 319   | 89       |
| <ul> <li>Group "A" Crime Rate</li> </ul>   |        | Motor Vehicle Theft     | 263        | 48        | 3     | 6        |
| per 100,000 population                     | 6693.6 | Arson                   | 15         | 2         | 2     | 0        |
|  |        | Simple Assault          | 738        | 489       | 206   | 39       |
| <ul> <li>Summary based reportir</li> </ul> | g      | Intimidation            | 70         | 25        | 7     | 3        |
| crime rate per 100,000                     |        | Bribery                 | 0          | 0         | 0     | 0        |
| population is calculated                   |        | Counterfeiting/Forgery  | 82         | 15        | 3     | 0        |
| for other state crime                      |        | Vandalism               | 273        | 35        | 18    | 8        |
| comparisons only.                          | 3307.5 | Drug/Narcotics          | 591        | 535       | 452   | 69       |
|  |        | Drug Equipment          | 633        | 582       | 217   | 25       |
|  |        | Embezzlement            | 3          | 0         | 0     | 0        |
|  |        | Extortion/Blackmail     | 0          | 0         | 0     | 0        |
| Arrest Overview                            |        | Fraud                   | 429        | 41        | 5     | 1        |
| <ul> <li>Arrest total</li> </ul>           | 3,277  | Gambling                | 0          | 0         | 0     | 0        |
| <ul> <li>% change from 2015</li> </ul>     | -14.7  | Kidnapping              | 13         | 9         | 10    | 0        |
| <ul> <li>Adult arrest total</li> </ul>     | 2,775  | Pornography             | 13         | 2         | 0     | 0        |
| <ul> <li>Juvenile arrest total</li> </ul>  | 502    | Prostitution            | 0          | 0         | 0     | 0        |
|  |        | Sodomy                  | 18         | 4         | 0     | 0        |
| <ul> <li>Arrest Rate per</li> </ul>        |        | Sexual Assault w/Object | 12         | 5         | 1     | 0        |
| 100,000 population                         | 3580.6 | Fondling                | 94         | 23        | 20    | 4        |
|  |        | Incest                  | 4          | 0         | 0     | 0        |
|  |        | Statutory Rape          | 12         | 6         | 0     | 0        |
|  |        | Stolen Property         | 37         | 21        | 19    | 4        |
|  |        | Weapon Law Violation    | 77         | 57        | 18    | 9        |
|  |        | Total Group "A"         | 6,126      | 2,578     | 1,482 | 279      |

Total Offenses - 5 year trend



Total Arrests - 5 year trend

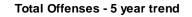


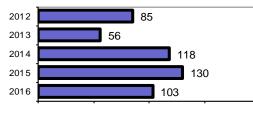
|                           | Arrests |          |  |  |
|---------------------------|---------|----------|--|--|
| Group "B" Arrests         | Adult   | Juvenile |  |  |
| Bad Checks                | 5       | 0        |  |  |
| Curfew/Vagrancy           | 0       | 19       |  |  |
| Disorderly Conduct        | 133     | 23       |  |  |
| DUI                       | 324     | 4        |  |  |
| Drunkenness               | 8       | 0        |  |  |
| Family Offense-nonviolent | 98      | 1        |  |  |
| Liquor Law Violation      | 33      | 25       |  |  |
| Peeping Tom               | 0       | 0        |  |  |
| Runaways                  | 0       | 123      |  |  |
| Trespass                  | 20      | 6        |  |  |
| All Other Offenses        | 672     | 22       |  |  |
| Total Group "B"           | 1,293   | 223      |  |  |

## Parma Police Department

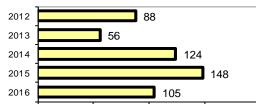
Population: 2,101 County: Canyon

|  |        |                         | Offenses   |           | Arre  | ests     |
|--|--------|-------------------------|------------|-----------|-------|----------|
|  |        | Group "A" Offenses      | # Reported | # Cleared | Adult | Juvenile |
|  |        | Murder                  | 0          | 0         | 0     | 0        |
| Offense Overview                           |        | Negligent Manslaughter  | 0          | 0         | 0     | 0        |
| <ul> <li>Offense total</li> </ul>          | 103    | Rape                    | 0          | 0         | 0     | 0        |
| <ul> <li>% change from 2015</li> </ul>     | -20.8  | Robbery                 | 1          | 1         | 1     | 0        |
| <ul> <li># of cleared offenses</li> </ul>  | 93     | Aggravated Assault      | 5          | 5         | 4     | 0        |
| <ul> <li>Percent cleared</li> </ul>        | 90.3   | Burglary                | 4          | 2         | 2     | 0        |
|  |        | Larceny                 | 6          | 4         | 5     | 2        |
| <ul> <li>Group "A" Crime Rate</li> </ul>   |        | Motor Vehicle Theft     | 4          | 2         | 4     | 0        |
| per 100,000 population                     | 4902.4 | Arson                   | 0          | 0         | 0     | 0        |
|  |        | Simple Assault          | 12         | 11        | 10    | 0        |
| <ul> <li>Summary based reportir</li> </ul> | ng     | Intimidation            | 1          | 1         | 1     | 0        |
| crime rate per 100,000                     |        | Bribery                 | 0          | 0         | 0     | 0        |
| population is calculated                   |        | Counterfeiting/Forgery  | 0          | 0         | 0     | 0        |
| for other state crime                      |        | Vandalism               | 8          | 5         | 4     | 2        |
| comparisons only.                          | 951.9  | Drug/Narcotics          | 28         | 28        | 28    | 1        |
|  |        | Drug Equipment          | 31         | 31        | 8     | 0        |
|  |        | Embezzlement            | 1          | 1         | 1     | 0        |
|  |        | Extortion/Blackmail     | 0          | 0         | 0     | 0        |
| Arrest Overview                            |        | Fraud                   | 1          | 1         | 1     | 0        |
| <ul> <li>Arrest total</li> </ul>           | 105    | Gambling                | 0          | 0         | 0     | 0        |
| <ul> <li>% change from 2015</li> </ul>     | -29.1  | Kidnapping              | 1          | 1         | 1     | 0        |
| <ul> <li>Adult arrest total</li> </ul>     | 96     | Pornography             | 0          | 0         | 0     | 0        |
| <ul> <li>Juvenile arrest total</li> </ul>  | 9      | Prostitution            | 0          | 0         | 0     | 0        |
|  |        | Sodomy                  | 0          | 0         | 0     | 0        |
| <ul> <li>Arrest Rate per</li> </ul>        |        | Sexual Assault w/Object | 0          | 0         | 0     | 0        |
| 100,000 population                         | 4997.6 | Fondling                | 0          | 0         | 0     | 0        |
|  |        | Incest                  | 0          | 0         | 0     | 0        |
|  |        | Statutory Rape          | 0          | 0         | 0     | 0        |
|  |        | Stolen Property         | 0          | 0         | 0     | 0        |
|  |        | Weapon Law Violation    | 0          | 0         | 0     | 0        |
|  |        | Total Group "A"         | 103        | 93        | 70    | 5        |





Total Arrests - 5 year trend

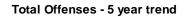


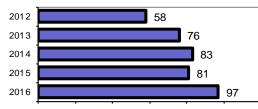
|                           | Arrests |          |  |
|---------------------------|---------|----------|--|
| Group "B" Arrests         | Adult   | Juvenile |  |
| Bad Checks                | 0       | 0        |  |
| Curfew/Vagrancy           | 0       | 0        |  |
| Disorderly Conduct        | 5       | 0        |  |
| DUI                       | 18      | 0        |  |
| Drunkenness               | 1       | 0        |  |
| Family Offense-nonviolent | 1       | 0        |  |
| Liquor Law Violation      | 1       | 3        |  |
| Peeping Tom               | 0       | 0        |  |
| Runaways                  | 0       | 1        |  |
| Trespass                  | 0       | 0        |  |
| All Other Offenses        | 0       | 0        |  |
| Total Group "B"           | 26      | 4        |  |

## Wilder Police Department

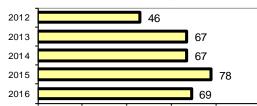
Population: 1,640 County: Canyon

|   |        |                         | Offenses   |           | Arrests |          |
|---|--------|-------------------------|------------|-----------|---------|----------|
|   |        | Group "A" Offenses      | # Reported | # Cleared | Adult   | Juvenile |
|   |        | Murder                  | 0          | 0         | 0       | 0        |
| Offense Overview                            |        | Negligent Manslaughter  | 0          | 0         | 0       | 0        |
| <ul> <li>Offense total</li> </ul>           | 97     | Rape                    | 0          | 0         | 0       | 0        |
| <ul> <li>% change from 2015</li> </ul>      | 19.8   | Robbery                 | 0          | 0         | 0       | 0        |
| <ul> <li># of cleared offenses</li> </ul>   | 51     | Aggravated Assault      | 6          | 5         | 4       | 0        |
| <ul> <li>Percent cleared</li> </ul>         | 52.6   | Burglary                | 7          | 0         | 0       | 1        |
|   |        | Larceny                 | 17         | 1         | 0       | 0        |
| <ul> <li>Group "A" Crime Rate</li> </ul>    |        | Motor Vehicle Theft     | 5          | 0         | 0       | 0        |
| per 100,000 population                      | 5914.6 | Arson                   | 1          | 1         | 0       | 0        |
|   |        | Simple Assault          | 13         | 8         | 6       | 0        |
| <ul> <li>Summary based reporting</li> </ul> | ng     | Intimidation            | 0          | 0         | 0       | 0        |
| crime rate per 100,000                      |        | Bribery                 | 0          | 0         | 0       | 0        |
| population is calculated                    |        | Counterfeiting/Forgery  | 1          | 3         | 0       | 0        |
| for other state crime                       |        | Vandalism               | 10         | 16        | 1       | 0        |
| comparisons only.                           | 2195.1 | Drug/Narcotics          | 17         | 16        | 10      | 5        |
|   |        | Drug Equipment          | 16         | 0         | 10      | 0        |
|   |        | Embezzlement            | 0          | 0         | 0       | 0        |
|   |        | Extortion/Blackmail     | 0          | 0         | 0       | 0        |
| Arrest Overview                             |        | Fraud                   | 1          | 0         | 0       | 0        |
| <ul> <li>Arrest total</li> </ul>            | 69     | Gambling                | 0          | 0         | 0       | 0        |
| <ul> <li>% change from 2015</li> </ul>      | -11.5  | Kidnapping              | 0          | 0         | 0       | 0        |
| <ul> <li>Adult arrest total</li> </ul>      | 61     | Pornography             | 2          | 1         | 0       | 0        |
| <ul> <li>Juvenile arrest total</li> </ul>   | 8      | Prostitution            | 0          | 0         | 0       | 0        |
|   |        | Sodomy                  | 0          | 0         | 0       | 0        |
| <ul> <li>Arrest Rate per</li> </ul>         |        | Sexual Assault w/Object | 0          | 0         | 0       | 0        |
| 100,000 population                          | 4207.3 | Fondling                | 0          | 0         | 0       | 0        |
|   |        | Incest                  | 0          | 0         | 0       | 0        |
|   |        | Statutory Rape          | 0          | 0         | 0       | 0        |
|   |        | Stolen Property         | 1          | 0         | 0       | 0        |
|   |        | Weapon Law Violation    | 0          | 0         | 0       | 0        |
|   |        | Total Group "A"         | 97         | 51        | 31      | 6        |





Total Arrests - 5 year trend




|                           | Arrests |          |  |
|---------------------------|---------|----------|--|
| Group "B" Arrests         | Adult   | Juvenile |  |
| Bad Checks                | 0       | 0        |  |
| Curfew/Vagrancy           | 0       | 0        |  |
| Disorderly Conduct        | 4       | 0        |  |
| DUI                       | 14      | 0        |  |
| Drunkenness               | 3       | 0        |  |
| Family Offense-nonviolent | 4       | 0        |  |
| Liquor Law Violation      | 0       | 0        |  |
| Peeping Tom               | 0       | 0        |  |
| Runaways                  | 0       | 1        |  |
| Trespass                  | 0       | 0        |  |
| All Other Offenses        | 5       | 1        |  |
| Total Group "B"           | 30      | 2        |  |

## **Canyon County Sheriff**

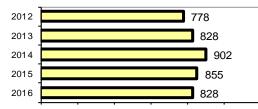
Population: 64,568 County: Canyon

|   |        |                         | Offe       | nses      | Arre  | ests     |
|---|--------|-------------------------|------------|-----------|-------|----------|
|   |        | Group "A" Offenses      | # Reported | # Cleared | Adult | Juvenile |
|   |        | Murder                  | 1          | 1         | 4     | 0        |
| Offense Overview                            |        | Negligent Manslaughter  | 0          | 0         | 0     | 0        |
| <ul> <li>Offense total</li> </ul>           | 1,576  | Rape                    | 13         | 8         | 0     | 0        |
| <ul> <li>% change from 2015</li> </ul>      | -0.4   | Robbery                 | 1          | 1         | 0     | 0        |
| <ul> <li># of cleared offenses</li> </ul>   | 748    | Aggravated Assault      | 78         | 61        | 32    | 3        |
| <ul> <li>Percent cleared</li> </ul>         | 47.5   | Burglary                | 213        | 26        | 14    | 16       |
|   |        | Larceny                 | 285        | 34        | 8     | 5        |
| <ul> <li>Group "A" Crime Rate</li> </ul>    |        | Motor Vehicle Theft     | 47         | 7         | 2     | 0        |
| per 100,000 population                      | 2440.8 | Arson                   | 6          | 5         | 0     | 2        |
|   |        | Simple Assault          | 232        | 192       | 92    | 15       |
| <ul> <li>Summary based reporting</li> </ul> | ng     | Intimidation            | 45         | 30        | 16    | 0        |
| crime rate per 100,000                      |        | Bribery                 | 0          | 0         | 0     | 0        |
| population is calculated                    |        | Counterfeiting/Forgery  | 10         | 4         | 2     | 0        |
| for other state crime                       |        | Vandalism               | 144        | 30        | 9     | 2        |
| comparisons only.                           | 997.4  | Drug/Narcotics          | 161        | 153       | 124   | 33       |
|   |        | Drug Equipment          | 156        | 148       | 52    | 5        |
|   |        | Embezzlement            | 1          | 0         | 0     | 0        |
|   |        | Extortion/Blackmail     | 1          | 0         | 0     | 0        |
| Arrest Overview                             |        | Fraud                   | 120        | 7         | 1     | 2        |
| <ul> <li>Arrest total</li> </ul>            | 828    | Gambling                | 0          | 0         | 0     | 0        |
| <ul> <li>% change from 2015</li> </ul>      | -3.2   | Kidnapping              | 1          | 1         | 0     | 0        |
| <ul> <li>Adult arrest total</li> </ul>      | 655    | Pornography             | 3          | 1         | 0     | 1        |
| <ul> <li>Juvenile arrest total</li> </ul>   | 173    | Prostitution            | 0          | 0         | 0     | 0        |
|   |        | Sodomy                  | 0          | 0         | 0     | 0        |
| <ul> <li>Arrest Rate per</li> </ul>         |        | Sexual Assault w/Object | 1          | 1         | 0     | 0        |
| 100,000 population                          | 1282.4 | Fondling                | 38         | 23        | 5     | 2        |
|   |        | Incest                  | 0          | 0         | 0     | 0        |
|   |        | Statutory Rape          | 2          | 0         | 0     | 0        |
|   |        | Stolen Property         | 12         | 10        | 6     | 0        |
|   |        | Weapon Law Violation    | 5          | 5         | 1     | 2        |
|   |        | Total Group "A"         | 1,576      | 748       | 368   | 88       |

#### Total Offenses - 5 year trend



#### Total Arrests - 5 year trend

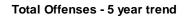


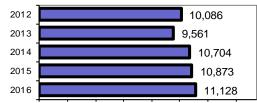
|                           | Arrests |          |  |  |
|---------------------------|---------|----------|--|--|
| Group "B" Arrests         | Adult   | Juvenile |  |  |
| Bad Checks                | 0       | 0        |  |  |
| Curfew/Vagrancy           | 0       | 1        |  |  |
| Disorderly Conduct        | 11      | 1        |  |  |
| DUI                       | 120     | 2        |  |  |
| Drunkenness               | 6       | 8        |  |  |
| Family Offense-nonviolent | 37      | 0        |  |  |
| Liquor Law Violation      | 2       | 0        |  |  |
| Peeping Tom               | 0       | 0        |  |  |
| Runaways                  | 0       | 39       |  |  |
| Trespass                  | 14      | 2        |  |  |
| All Other Offenses        | 97      | 32       |  |  |
| Total Group "B"           | 287     | 85       |  |  |

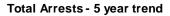
## Canyon County Total

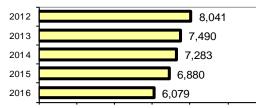
| Population: | 219,449 |
|-------------|---------|
| County:     | Canyon  |

|  |        |                         | Offenses   |           | Arrests |          |
|--|--------|-------------------------|------------|-----------|---------|----------|
|  |        | Group "A" Offenses      | # Reported | # Cleared | Adult   | Juvenile |
|  |        | Murder                  | 7          | 6         | 5       | 0        |
| Offense Overview                           |        | Negligent Manslaughter  | 0          | 0         | 0       | 0        |
| <ul> <li>Offense total</li> </ul>          | 11,128 | Rape                    | 82         | 20        | 1       | 4        |
| <ul> <li>% change from 2015</li> </ul>     | 2.3    | Robbery                 | 28         | 10        | 11      | 2        |
| <ul> <li># of cleared offenses</li> </ul>  | 5,196  | Aggravated Assault      | 429        | 327       | 180     | 15       |
| <ul> <li>Percent cleared</li> </ul>        | 46.7   | Burglary                | 969        | 158       | 135     | 47       |
|  |        | Larceny                 | 2,969      | 606       | 426     | 123      |
| <ul> <li>Group "A" Crime Rate</li> </ul>   |        | Motor Vehicle Theft     | 453        | 83        | 10      | 10       |
| per 100,000 population                     | 5070.9 | Arson                   | 25         | 10        | 2       | 2        |
|  |        | Simple Assault          | 1,468      | 1,127     | 516     | 96       |
| <ul> <li>Summary based reportir</li> </ul> | ng     | Intimidation            | 132        | 69        | 25      | 3        |
| crime rate per 100,000                     |        | Bribery                 | 0          | 0         | 0       | 0        |
| population is calculated                   |        | Counterfeiting/Forgery  | 148        | 33        | 5       | 0        |
| for other state crime                      |        | Vandalism               | 867        | 189       | 59      | 32       |
| comparisons only.                          | 2261.1 | Drug/Narcotics          | 1,193      | 1,100     | 838     | 135      |
|  |        | Drug Equipment          | 1,248      | 1,147     | 522     | 62       |
|  |        | Embezzlement            | 16         | 8         | 1       | 0        |
|  |        | Extortion/Blackmail     | 4          | 1         | 0       | 0        |
| Arrest Overview                            |        | Fraud                   | 710        | 71        | 7       | 5        |
| <ul> <li>Arrest total</li> </ul>           | 6,079  | Gambling                | 0          | 0         | 0       | 0        |
| <ul> <li>% change from 2015</li> </ul>     | -11.6  | Kidnapping              | 20         | 15        | 11      | 0        |
| <ul> <li>Adult arrest total</li> </ul>     | 5,072  | Pornography             | 19         | 5         | 0       | 1        |
| <ul> <li>Juvenile arrest total</li> </ul>  | 1,007  | Prostitution            | 1          | 0         | 0       | 0        |
|  |        | Sodomy                  | 19         | 5         | 0       | 0        |
| <ul> <li>Arrest Rate per</li> </ul>        |        | Sexual Assault w/Object |            | 7         | 1       | 0        |
| 100,000 population                         | 2770.1 | Fondling                | 158        | 63        | 27      | 17       |
|  |        | Incest                  | 4          | 0         | 0       | 0        |
|  |        | Statutory Rape          | 14         | 6         | 0       | 0        |
|  |        | Stolen Property         | 97         | 42        | 28      | 7        |
|  |        | Weapon Law Violation    | 148        | 121       | 37      | 18       |
|  |        | Total Group "A"         | 11,128     | 5,196     | 2,823   | 578      |









|                           | Arrests |          |  |
|---------------------------|---------|----------|--|
| Group "B" Arrests         | Adult   | Juvenile |  |
| Bad Checks                | 7       | 0        |  |
| Curfew/Vagrancy           | 0       | 24       |  |
| Disorderly Conduct        | 325     | 39       |  |
| DUI                       | 623     | 6        |  |
| Drunkenness               | 55      | 19       |  |
| Family Offense-nonviolent | 224     | 2        |  |
| Liquor Law Violation      | 46      | 28       |  |
| Peeping Tom               | 0       | 0        |  |
| Runaways                  | 0       | 234      |  |
| Trespass                  | 48      | 8        |  |
| All Other Offenses        | 921     | 69       |  |
| Total Group "B"           | 2,249   | 429      |  |