Agency 2016 Crime Report

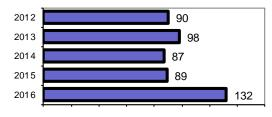
Soda Springs Police Department

Population: 2,921 County: Caribou

			Offe	nses	Arre	ests
		Group "A" Offenses	# Reported	# Cleared	Adult	Juvenile
		Murder	0	0	0	0
Offense Overview		Negligent Manslaughter	0	0	0	0
 Offense total 	132	Rape	1	0	0	0
% change from 2015	48.3	Robbery	0	0	0	0
# of cleared offenses	101	Aggravated Assault	4	4	3	0
 Percent cleared 	76.5	Burglary	6	6	6	0
		Larceny	20	8	7	1
 Group "A" Crime Rate 		Motor Vehicle Theft	1	1	1	1
per 100,000 population	4519.0	Arson	0	0	0	0
		Simple Assault	18	17	9	6
 Summary based reporting 	g	Intimidation	0	0	0	0
crime rate per 100,000		Bribery	0	0	0	0
population is calculated		Counterfeiting/Forgery	1	1	1	0
for other state crime		Vandalism	10	3	2	0
comparisons only.	1095.5	Drug/Narcotics	28	26	27	3
		Drug Equipment	28	27	8	2
		Embezzlement	0	0	0	0
		Extortion/Blackmail	0	0	0	0
Arrest Overview		Fraud	5	1	0	0
 Arrest total 	133	Gambling	0	0	0	0
% change from 2015	-6.3	Kidnapping	0	0	0	0
 Adult arrest total 	116	Pornography	1	1	0	0
 Juvenile arrest total 	17	Prostitution	0	0	0	0
		Sodomy	1	1	0	0
 Arrest Rate per 		Sexual Assault w/Object	0	0	0	0
100,000 population	4553.2	Fondling	3	3	1	0
		Incest	0	0	0	0
		Statutory Rape	4	2	0	0
		Stolen Property	1	0	0	0
		Weapon Law Violation	0	0	0	0

Total Group "A"

Total Offenses - 5 year trend



Agency/County Information

	Arrests		
Group "B" Arrests	Adult	Juvenile	
Bad Checks	0	0	
Curfew/Vagrancy	0	0	
Disorderly Conduct	3	0	
DUI	12	0	
Drunkenness	0	0	
Family Offense-nonviolent	0	0	
Liquor Law Violation	7	2	
Peeping Tom	0	0	
Runaways	0	1	
Trespass	2	0	
All Other Offenses	27	1	
Total Group "B"	51	4	

101

65

page 135

2016 Crime In Idaho

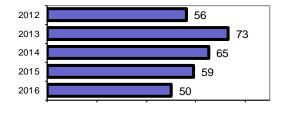
Agency 2016 Crime Report

Caribou County Sheriff

Population: 3,851 County: Caribou

			Offe	nses	Arre	ests
		Group "A" Offenses	# Reported	# Cleared	Adult	Juvenile
		Murder	0	0	0	0
Offense Overview		Negligent Manslaughter	0	0	0	0
 Offense total 	50	Rape	0	0	0	0
% change from 2015	-15.3	Robbery	0	0	0	0
# of cleared offenses	40	Aggravated Assault	1	1	1	0
 Percent cleared 	80.0	Burglary	4	2	0	0
		Larceny	7	3	1	1
 Group "A" Crime Rate 		Motor Vehicle Theft	3	2	2	0
per 100,000 population	1298.4	Arson	0	0	0	0
		Simple Assault	4	4	2	0
 Summary based reportir 	ng	Intimidation	0	0	0	0
crime rate per 100,000		Bribery	0	0	0	0
population is calculated		Counterfeiting/Forgery	0	0	0	0
for other state crime		Vandalism	1	0	0	0
comparisons only.	389.5	Drug/Narcotics	12	12	14	0
		Drug Equipment	15	15	3	0
		Embezzlement	0	0	0	0
		Extortion/Blackmail	0	0	0	0
Arrest Overview		Fraud	0	0	0	0
Arrest total	126	Gambling	0	0	0	0
% change from 2015	-1.6	Kidnapping	0	0	0	0
Adult arrest total	123	Pornography	0	0	0	0
 Juvenile arrest total 	3	Prostitution	0	0	0	0
		Sodomy	0	0	0	0
Arrest Rate per		Sexual Assault w/Object	0	0	0	0
100,000 population	3271.9	Fondling	3	1	0	0
		Incest	0	0	0	0
		Statutory Rape	0	0	0	0
		Stolen Property	0	0	0	0
		Weapon Law Violation	0	0	1	0
		Total Group "A"	50	40	24	1

Total Offenses - 5 year trend



	Total Arrests - 5 year trend	
2012	107	
2013	11	5
2014		127
2015		128
2016		126
-		

	Arrests	
Group "B" Arrests	Adult	Juvenile
Bad Checks	0	0
Curfew/Vagrancy	0	1
Disorderly Conduct	9	0
DUI	7	0
Drunkenness	0	0
Family Offense-nonviolent	0	0
Liquor Law Violation	1	0
Peeping Tom	0	0
Runaways	0	0
Trespass	0	0
All Other Offenses	82	1
Total Group "B"	99	2

Agency/County Information

page 136

Agency 2016 Crime Report

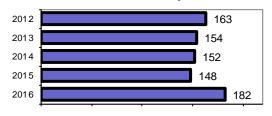
Caribou County Total

Population: 6,772 County: Caribou

			Offe	nses	Arre	ests
		Group "A" Offenses	# Reported	# Cleared	Adult	Juvenile
		Murder	. 0	0	0	0
Offense Overview		Negligent Manslaughter	0	0	0	0
 Offense total 	182	Rape	1	0	0	0
% change from 2015	23.0	Robbery	0	0	0	0
# of cleared offenses	141	Aggravated Assault	5	5	4	0
 Percent cleared 	77.5	Burglary	10	8	6	0
		Larceny	27	11	8	2
 Group "A" Crime Rate 		Motor Vehicle Theft	4	3	3	1
per 100,000 population	2687.5	Arson	0	0	0	0
		Simple Assault	22	21	11	6
 Summary based reportir 	ng	Intimidation	0	0	0	0
crime rate per 100,000		Bribery	0	0	0	0
population is calculated		Counterfeiting/Forgery	1	1	1	0
for other state crime		Vandalism	11	3	2	0
comparisons only.	694.0	Drug/Narcotics	40	38	41	3
		Drug Equipment	43	42	11	2
		Embezzlement	0	0	0	0
		Extortion/Blackmail	0	0	0	0
Arrest Overview		Fraud	5	1	0	0
 Arrest total 	259	Gambling	0	0	0	0
% change from 2015	-4.1	Kidnapping	0	0	0	0
 Adult arrest total 	239	Pornography	1	1	0	0
 Juvenile arrest total 	20	Prostitution	0	0	0	0
		Sodomy	1	1	0	0
 Arrest Rate per 		Sexual Assault w/Object	0	0	0	0
100,000 population	3824.6	Fondling	6	4	1	0
		Incest	0	0	0	0
		Statutory Rape	4	2	0	0
		Stolen Property	1	0	0	0
		Weapon Law Violation	0	0	1	0

Total Group "A"

Total Offenses - 5 year trend



2012	24	46
2013	194	
2014		256
2015		270

Total Arrests - 5 year trend

	Arrests	
Group "B" Arrests	Adult	Juvenile
Bad Checks	0	0
Curfew/Vagrancy	0	1
Disorderly Conduct	12	0
DUI	19	0
Drunkenness	0	0
Family Offense-nonviolent	0	0
Liquor Law Violation	8	2
Peeping Tom	0	0
Runaways	0	1
Trespass	2	0
All Other Offenses	109	2
Total Group "B"	150	6

182

Agency/County Information

2016

page 137

259

89