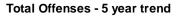
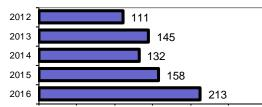
#### Agency 2016 Crime Report

# Orofino Police Department

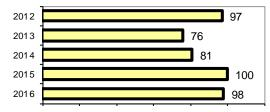
Population: 3,056 County: Clearwater

	•				-	<u> </u>
			Offenses		Arrests	
		Group "A" Offenses	# Reported	# Cleared	Adult	Juvenile
		Murder	0	0	0	0
Offense Overview		Negligent Manslaughter	0	0	0	0
<ul> <li>Offense total</li> </ul>	213	Rape	1	0	0	0
<ul> <li>% change from 2015</li> </ul>	34.8	Robbery	0	0	0	0
<ul> <li># of cleared offenses</li> </ul>	76	Aggravated Assault	5	3	1	1
<ul> <li>Percent cleared</li> </ul>	35.7	Burglary	31	4	2	0
		Larceny	67	12	12	1
<ul> <li>Group "A" Crime Rate</li> </ul>		Motor Vehicle Theft	9	3	1	2
per 100,000 population	6969.9	Arson	1	0	0	0
		Simple Assault	23	15	8	1
<ul> <li>Summary based reporting</li> </ul>	ng	Intimidation	4	1	1	0
crime rate per 100,000		Bribery	0	0	0	0
population is calculated		Counterfeiting/Forgery	0	0	0	0
for other state crime		Vandalism	27	3	2	0
comparisons only.	3730.4	Drug/Narcotics	19	15	11	1
		Drug Equipment	17	15	8	2
		Embezzlement	0	0	0	0
		Extortion/Blackmail	0	0	0	0
Arrest Overview		Fraud	3	1	2	0
<ul> <li>Arrest total</li> </ul>	98	Gambling	0	0	0	0
<ul> <li>% change from 2015</li> </ul>	-2.0	Kidnapping	0	0	0	0
<ul> <li>Adult arrest total</li> </ul>	86	Pornography	0	0	0	0
<ul> <li>Juvenile arrest total</li> </ul>	12	Prostitution	0	0	0	0
		Sodomy	0	0	0	0
<ul> <li>Arrest Rate per</li> </ul>		Sexual Assault w/Object	0	0	0	0
100,000 population	3206.8	Fondling	0	0	0	0
		Incest	0	0	0	0
		Statutory Rape	0	0	0	0
		Stolen Property	6	4	5	0
		Weapon Law Violation	0	0	0	0
		Total Group "A"	213	76	53	8





Total Arrests - 5 year trend



Agency/County Information

	Arrests		
Group "B" Arrests	Adult	Juvenile	
Bad Checks	0	0	
Curfew/Vagrancy	0	0	
Disorderly Conduct	9	0	
DUI	10	0	
Drunkenness	1	0	
Family Offense-nonviolent	0	0	
Liquor Law Violation	1	3	
Peeping Tom	0	0	
Runaways	0	0	
Trespass	2	0	
All Other Offenses	10	1	
Total Group "B"	33	4	

page 140

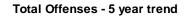
2016 Crime In Idaho

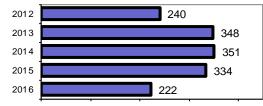
## Agency 2016 Crime Report

## **Clearwater County Sheriff**

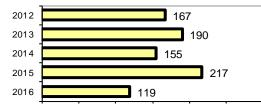
Population: 5,466 County: Clearwater

			Offenses		Arrests	
		Group "A" Offenses	# Reported	# Cleared	Adult	Juvenile
		Murder	1	0	0	0
Offense Overview		Negligent Manslaughter	1	0	0	0
<ul> <li>Offense total</li> </ul>	222	Rape	0	0	0	0
<ul> <li>% change from 2015</li> </ul>	-33.5	Robbery	0	0	0	0
<ul> <li># of cleared offenses</li> </ul>	100	Aggravated Assault	13	9	7	0
<ul> <li>Percent cleared</li> </ul>	45.0	Burglary	19	2	1	2
		Larceny	35	6	5	0
<ul> <li>Group "A" Crime Rate</li> </ul>		Motor Vehicle Theft	7	3	1	0
per 100,000 population	4061.5	Arson	4	1	1	0
		Simple Assault	48	38	26	1
<ul> <li>Summary based reporting</li> </ul>	ig	Intimidation	12	3	1	0
crime rate per 100,000		Bribery	0	0	0	0
population is calculated		Counterfeiting/Forgery	1	0	0	0
for other state crime		Vandalism	20	6	5	2
comparisons only.	1445.3	Drug/Narcotics	28	17	16	0
		Drug Equipment	19	13	3	0
		Embezzlement	0	0	0	0
		Extortion/Blackmail	0	0	0	0
Arrest Overview		Fraud	6	0	0	0
<ul> <li>Arrest total</li> </ul>	119	Gambling	0	0	0	0
<ul> <li>% change from 2015</li> </ul>	-45.2	Kidnapping	4	0	0	0
<ul> <li>Adult arrest total</li> </ul>	112	Pornography	0	0	0	0
<ul> <li>Juvenile arrest total</li> </ul>	7	Prostitution	0	0	0	0
		Sodomy	0	0	0	0
<ul> <li>Arrest Rate per</li> </ul>		Sexual Assault w/Object	0	0	0	0
100,000 population	2177.1	Fondling	2	1	1	0
		Incest	0	0	0	0
		Statutory Rape	0	0	0	0
		Stolen Property	1	0	0	0
		Weapon Law Violation	1	1	0	0
		Total Group "A"	222	100	67	5





Total Arrests - 5 year trend



Agency/County Information

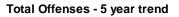
	Arrests		
Group "B" Arrests	Adult	Juvenile	
Bad Checks	1	0	
Curfew/Vagrancy	0	0	
Disorderly Conduct	2	0	
DUI	11	0	
Drunkenness	2	0	
Family Offense-nonviolent	1	0	
Liquor Law Violation	1	0	
Peeping Tom	0	0	
Runaways	0	0	
Trespass	2	0	
All Other Offenses	25	2	
Total Group "B"	45	2	

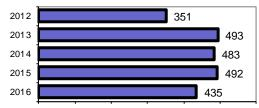
#### Agency 2016 Crime Report

## **Clearwater County Total**

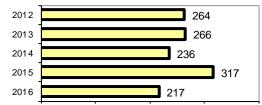
Population:	8,522
County:	Clearwater

			Offe	nses	Arre	ests
		Group "A" Offenses	# Reported	# Cleared	Adult	Juvenile
		Murder	1	0	0	0
Offense Overview		Negligent Manslaughter	1	0	0	0
<ul> <li>Offense total</li> </ul>	435	Rape	1	0	0	0
<ul> <li>% change from 2015</li> </ul>	-11.6	Robbery	0	0	0	0
<ul> <li># of cleared offenses</li> </ul>	176	Aggravated Assault	18	12	8	1
<ul> <li>Percent cleared</li> </ul>	40.5	Burglary	50	6	3	2
		Larceny	102	18	17	1
<ul> <li>Group "A" Crime Rate</li> </ul>		Motor Vehicle Theft	16	6	2	2
per 100,000 population	5104.4	Arson	5	1	1	0
		Simple Assault	71	53	34	2
<ul> <li>Summary based reportin</li> </ul>	g	Intimidation	16	4	2	0
crime rate per 100,000		Bribery	0	0	0	0
population is calculated		Counterfeiting/Forgery	1	0	0	0
for other state crime		Vandalism	47	9	7	2
comparisons only.	2264.7	Drug/Narcotics	47	32	27	1
		Drug Equipment	36	28	11	2
		Embezzlement	0	0	0	0
		Extortion/Blackmail	0	0	0	0
Arrest Overview		Fraud	9	1	2	0
<ul> <li>Arrest total</li> </ul>	217	Gambling	0	0	0	0
<ul> <li>% change from 2015</li> </ul>	-31.5	Kidnapping	4	0	0	0
<ul> <li>Adult arrest total</li> </ul>	198	Pornography	0	0	0	0
<ul> <li>Juvenile arrest total</li> </ul>	19	Prostitution	0	0	0	0
		Sodomy	0	0	0	0
<ul> <li>Arrest Rate per</li> </ul>		Sexual Assault w/Object	0	0	0	0
100,000 population	2546.4	Fondling	2	1	1	0
		Incest	0	0	0	0
		Statutory Rape	0	0	0	0
		Stolen Property	7	4	5	0
		Weapon Law Violation	1	1	0	0
		Total Group "A"	435	176	120	13





Total Arrests - 5 year trend



Agency/County Information

	Ar	rests
Group "B" Arrests	Adult	Juvenile
Bad Checks	1	0
Curfew/Vagrancy	0	0
Disorderly Conduct	11	0
DUI	21	0
Drunkenness	3	0
Family Offense-nonviolent	1	0
Liquor Law Violation	2	3
Peeping Tom	0	0
Runaways	0	0
Trespass	4	0
All Other Offenses	35	3
Total Group "B"	78	6

page 142

2016 Crime In Idaho