Crimes Against Persons

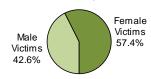


Statewide Profile

Data counts represent the number of victims within a reported incident.

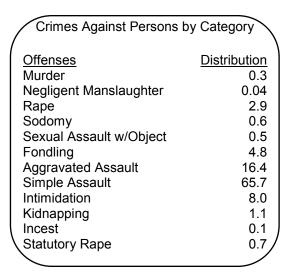
Crimes Against Po	ersons
Offenses Reported Change from 2015	17,876 3.7%
Rate per 100,000*	1057.8
Total Arrests	6,813

Crimes Against Persons in 2016 Gender Comparison

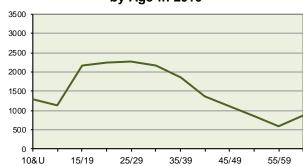


21.2% of victims of crimes against persons were under 18 years of age.

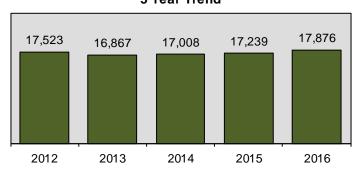
Most frequent month of crime occurrence was July; least frequent was November.



Victims of Crimes Against Persons by Age in 2016



Total Crimes Against Persons 5 Year Trend



2016 Crimes Against Persons

Victims by Age and Gender

		Neg. Man-			Sex. Asslt.			Agg.	Simple	Intimi-		Stat.	
Age	Murder	Slaughter	Rape	Sodomy	w/Object	Fondle	Kidnan	Assault			Incest		Total
10 & Under	IVIGIGEI	Oldagriter	rape	Codony	W/Object	TOTICIO	rtiariap	7100001	7100001	dation	110000	rape	Total
Female	4	0	14	15	20	255	12	40	243	20	7	3	633
Male	3	0	1	25	2	102	9	91	408	15	3		659
11/12				20		102		01	700	10			000
Female	0	0	10	2	1	59	2	10	96	6	0	3	189
Male		0	0	1	0	20	7	40	153	14	0		235
13/14	0	U	U	1	U	20	,	40	100	14	0	0	255
Female	0	0	48	8	10	108	8	16	154	27	2	33	414
Male		0	1	2	0	20	4	40	199	15	0		284
15	U	U	- 1		U	20	4	40	199	10	0	3	204
Female	0	0	45	3	3	83	4	22	129	16	2	33	340
	1			2	0	10		24	97	10	0		145
Male	1	0	1		0	10	0		97	10	U	0	145
16			- 4					4.0	4.40	4.0			004
Female	0	0	51	3	6	47	3	19	149	19	1	23	321
Male	0	0	2	1	0	6	2	27	101	15	0	3	157
17											_		
Female	1	0	37	2	4	39	2	13	112	14	0	18	242
Male	0	1	1	2	0	4	2	33	106	12	0	4	165
18/19													
Female	3	0	52	2	3	20	14	70	304	44	0	0	512
Male	0	0	3	3	0	7	1	81	176	19	0	0	290
20/24													
Female	1	2	86	3	11	20	17	211	912	120	0	0	1,383
Male	1	1	0	6	2	5	4	208	575	55	0	0	857
25/29													
Female	0	0	52	3	5	17	23	204	899	151	1	0	1,355
Male	4	0	0	5	0	2	5	223	645	37	0	0	921
30/34													
Female	0	0	39	7	2	5	17	184	886	117	1	0	1,258
Male	6	1	l ol	3	0	2	3	201	628	53	0	l o	897
35/39													
Female	2	1	30	1	1	4	12	156	757	115	1	0	1,080
Male	3	o	o	1	0	1	2	182	517	57	0	0	763
40/44													
Female	1	0	17	2	0	4	6	115	537	85	0	0	767
Male	4	0	l ol	0	0	1	5	132	404	47	0		593
45/49	-												
Female	4	0	14	2	4	2	6	87	413	71	0	0	603
Male		0	0	1	0	0	3	116	359	29	o		509
50/54	'		J	·					000				
Female	1	0	12	0	2	1	4	71	303	55	0	0	449
Male		0	0	2	0	Ö		78	286	33	0		399
55/59	J	U	J		0			, , ,	200	- 55	J	J	555
Female	0	0	4	0	1	4	1	36	209	35	0	0	290
Male	1	0	0	1	0	0	1	65	195	33	0		290
60/Over	1	U	U	ı	U	0	4	00	193	- 33	U	U	299
Female			F	_	2	_	_	20	074	FO	0	_	272
	0	0	5	0	2	2		39	271	52			373
Male	3	0	2	2	1	0	3	74	263	44	1	0	393
Unk Age					_	_	_	_	00	_	_	_	
Female	1	1	0	0	0	3		8	36	0	0		51
Male	2	0	0	0	0	0	1	10	37	0	0	0	50
Total													
Female	18	4	516	53	75	673		1,301	6,410	947	15		10,260
Male	29	3	11	57	5	180	55	1,625	5,149	488	4	10	7,616

Victim Injury by Type

Up to five different types of injuries can be entered for each victim.

			Severe	Other			
Offense	Broken Bones	Internal	Lacerations	Major	Loss of Teeth	Unconscious	Minor
Rape	3	37	1	9	0	6	76
Sodomy	0	2	0	0	0	1	16
Sexual Assault w/Object	1	5	0	1	0	0	14
Fondling	1	23	0	3	0	2	63
Aggravated Assault	150	210	234	276	24	107	850
Kidnapping/Abduction	1	3	4	13	0	3	50
Total	156	280	239	302	24	119	1,069

Type of Weapon Used in Commission of Crime

Up to three different types of weapons can be entered for each offense.

	Hand	Rifle/	Other	Firearm		Blunt			Fire/			
Offense	Gun	Shotgun	Firearm	(unk type)	Knife	Object	Vehicle	Personal	Explosive	Drug	Asphyx.	Other
Murder	12	2	0	3	5	1	3	5	0	2	1	5
Neg. Manslaughter	0	1	0	0	0	0	2	0	0	0	1	1
Rape	0	0	1	0	1	2	0	470	0	6	1	5
Sodomy	0	0	0	0	0	0	0	92	0	0	0	1
Sexual Assault w/Obj	0	0	0	0	0	2	0	70	0	0	0	4
Fondling	0	0	0	0	2	0	0	660	0	2	0	13
Aggravated Assault	257	53	40	78	395	257	160	941	4	14	189	154
Kidnapping/Abduction	8	4	0	4	6	3	5	90	0	0	0	11
Total	277	60	41	85	409	265	170	2,328	4	24	192	194

Idaho Victims by Race/Ethnicity

			American					
			Indian/				Non	
Offense	White	Black	Alaskan Native	Asian	Unk	Hispanic	Hispanic	Unk
Murder	38	2	0	1	6	3	36	8
Negligent Manslaughter	6	0	0	0	1	1	5	1
Rape	435	10	5	3	74	36	398	93
Sodomy	86	1	2	1	20	6	81	23
Sexual Assault w/Object	57	1	0	0	22	3	54	23
Fondling	668	9	4	3	169	97	564	192
Aggravated Assault	2,484	46	36	16	344	320	2,222	384
Simple Assault	9,607	176	168	55	1,553	1,165	8,682	1,712
Intimidation	1,124	24	9	8	270	112	1,027	296
Kidnapping/Abduction	148	5	0	2	35	20	130	40
Incest	16	0	0	0	3	0	15	4
Statutory Rape	103	0	2	2	16	16	88	19
Total	14,772	274	226	91	2,513	1,779	13,302	2,795

Relationship of Victim to Offender(s) by Offense

Count represents the victim's relationship to single or multiple offenders within each incident.

Relationship	Murder	Neg. Man- Slaughter	Rape	Sodomy	Sex. Asslt. w/Object	Fondle	Kidnap	Agg. Asslt.	Simple Asslt.	Intimi- dation	Incest	Stat. Rape
Aquaintance	17	0	186	21	23	157	57	633	2,163	371	1	30
·	0	0	1	0	0	12	0	2	15	0	0	0
Babysittee (the baby)	5	0										
Boy/Girlfriend Child of Boy/Girlfriend	0		75 1	0	9	46 21	51	513 17		209	0	45
		0			1		0		69			0
Child	7	1	16	12	10	112	17	133	764	35	3	4
Common-Law Spouse	0	0	2	0	1	0	2	17	133	7	0	0
Employee	0	0	0	0	0	3	0	8	29	2	0	1
Employer	0	0	0	0	0	0	0	0	10	7	0	0
Friend	5	2	60	10	9	60	1	150	360	30	0	19
Grandchild	0	0	1	0	1	39	1	2	23	0	2	0
Grandparent	0	0	0	0	0	0	0	8	43	2	0	0
Homosexual Relation	0	0	0	4	0	2	0	9	65	7	0	0
Inlaw	1	0	3	0	0	1	0	18	91	9	0	0
Neighbor	0	0	1	4	1	7	3	102	213	54	0	0
Other Family Member	0	0	13	19	2	96	7	41	220	18	3	1
Otherwise Known	2	1	42	11	7	87	17	389	1,232	239	0	13
Parent	0	1	0	0	0	0	3	96	599	27	0	2
Unknow n	6	15	58	5	1	56	22	263	596	136	0	10
Sibling (Brother or Sister)	1	0	6	7	2	80	2	48	420	14	6	1
Stephchild	1	0	4	1	4	46	2	28	110	3	1	1
Spouse	2	0	18	1	0	1	13	291	1,628	111	0	0
Stepparent	0	0	4	0	2	11	1	16	93	6	0	1
Stepsibling	0	0	3	2	4	25	0	6	16	1	0	0
Stranger	15	0	31	6	5	25	37	745	1,104	174	0	3
Victim is Offender	0	0	1	1	0	14	2	177	1,771	38	2	2
Ex-Spouse	0	0	2	1	0	1	11	35	266	112	0	0

Relational Category

Intimate Partner Violence up 2015 2016 3.8% 5,860 6,084

Data counts indicate those relationships in which two individuals now have or have had an intimate relationship with one another.

Intimate Partner Violence							
Victim Type	Reported	<u>Distribution</u>					
Spouse	2,066	33.9					
Boy/Girlfriend	3,338	54.9					
Common-law Spouse	162	2.7					
Ex-Spouse	431	7.1					
Homosexual Relation	87	1.4)					

 Violence Against Children
 up

 2015
 2016

 1,484
 1,526

Data counts indicate those relationships in which the offender is identified as having a parental, guardian, or caretaker role with the victim.

Violence Against Children								
Victim Type	Reported	Distribution						
Child	1,114	73.0						
Stepchild	201	13.2						
Child of Boy/Girlfriend	112	7.3						
Grandchild	69	4.5						
Babysittee	30	2.0						
('								

Family Violence up 2015 2,059 2,108

Data counts indicate those relationships in which the victim and the offender are related by blood or marriage. Excluded are those relationships listed in another category.

F	amily Violence	
Victim Type Parent Sibling Other Family In-Law Stepparent Stepsibling Grandparent	Reported 730 587 422 123 135 58 53	Distribution 34.6 27.8 20.0 5.9 6.4 2.8 2.5
_		

Other Relational Violence up 2015 2.5% 4,775 4,893

Data counts indicate those relationships that are not classified under the other categories listed above.

Other Relational Violence							
Victim Type	Reported	Distribution					
Acquaintance	3,732	76.3					
Friend	716	14.6					
Neighbor	385	7.9					
Employee/Employer	60	1.2					
` ' ' ' ' '		/					

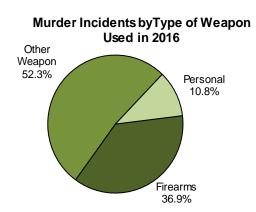
Definition - The willful killing of one human being by another -

<u>Murder</u>	
Offenses Reported	47
Change from 2015	56.7%
Rate per 100,000*	2.8
Total Arrests	27

The classification of this offense is based solely on police investigation as opposed to the determination of a court, medical examiner, coroner, jury, or other judicial body. Deaths caused by negligence, suicide, accident, or justifiable homicide are not included in the offense of murder. Attempts and assaults to murder are classified as aggravated assaults and not as murder.

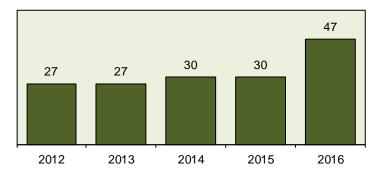
1	Relationship of Victim to Offender	(s)	`
	Acquaintance	36.2%	
	Stranger	31.9%	
	Family Relationship	21.3%	
	(excluding relationships identified in another category)	14.9%	
	Intimate Partner		

53% of murder incidents occurred at a residence.



Arrestee Information				
(Adult		Juvenile	
Race	Male	Female	Male	Female
White	21	4	0	0
Black	0	0	0	0
Indian	0	0	0	0
Asian	0	0	0	0
Unknown	3	1	0	0
Ethnicity				
Non Hispanic	18	3	0	0
Hispanic	3	1	0	0
Unknown	1	1	0	0 /
		ı		' /

Murder 5 Year Trend



Non-Consensual Sex Offenses

Definition

 Any sexual act directed against another person, forcible and/or against that person's will; or not forcible or against the person's will where the victim is incapable of giving consent -

Non-Consensual Offenses

Offenses Reported	1,570
Change from 2015	-0.001%
Rate per 100,000*	92.9
Total Arrests	332

27.1% of non-consensual sex offense arrestees were juveniles.

Relationship of Victim to Offender(s)

Family Relationship (excluding relationships identified in another category)	33.5%
Acquaintance	24.6%
Intimate Partner	10.6%
Otherwise Known	9.3%
Friend	8.9%
Stranger	4.3%

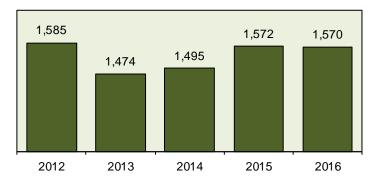
Non-Consensual Sex Offenses Category

28.1% of victims of non-consensual sex offenses were 10 years of age or younger.

Arrestee Information

	A	dult	Ju	venile
D	N 4 - 1 -	F	N 4 - 1 -	Familia
Race	Male	Female		Female
White	200	14	73	5
Black	9	0	3	0
Indian	3	0	0	0
Asian	0	1	0	0
Unknown	15	0	9	0
Ethnicity				
Non Hispanic	164	10	59	4
Hispanic	36	2	12	1
Unknown	27	3	14	%

Total Non-Consensual Sex Offenses 5 Year Trend



2016 Sex Offenses


Rape

Definition

- The carnal knowledge of a person, forcible and/or against that person's will; or not forcible or against the person's will where the victim is incapable of giving consent

Rape	
Offenses Reported	527
Change from 2015	-1.9%
Rate per 100,000*	31.2
Total Arrests	106,

Attempts to rape are included in this category. Statutory rape (without force) is not included, having a classification of its own.



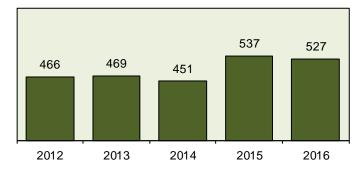


40.0% of rape victims were under 18 years of age.

Relationship of Victim to Offend	ler(s)
Acquaintance	35.3%
Intimate Partner	18.4%
Friend	11.4%
Family Relationship	9.5%
(excluding relationships identified in another category))
Otherwise Known	7.9%
(

20.8% of rape 69.3% of rapes arrestees were occurred at a juveniles.

Rape 5 Year Trend



2016 Idaho Group "A" Crime

Sodomy

Definition - The oral or anal sexual intercourse with another person, forcible and/or against that person's will; or not forcible or against the person's will where the victim is incapable of giving consent -

Sodom	<u>ıy</u>
Offenses Reported	d 110
Change from 2019 Rate per 100,000	5 25%
Rate per 100,000*	° 6.5
Total Arrests	21)

42.9% of sodomy offense arrestees were juveniles.

1	Relationship of Victim to	Offender(s)
	Family Relationship	37.3%
ı	Acquaintance	19.1%
ı	Friend	9.1%
ı	Intimate Partner	9.1%
l	Stranger	5.5%
١,	\	/

Arrestee Information					
	Α	Adult		Juvenile	
Race White Black Indian Asian Unknown	Male 6 0 1 0 3	Female 2 0 0 0 0 0	Male 7 0 0 0	Female 1 0 0 0 0 0 0	
Ethnicity Non Hispanic Hispanic Unknown	5 1 4	2 0 0	7 0 1	0 1 0	

60% of sodomy victims were under 10 years old.

Sexual Assault with an Object

Definition - To use an object or instrument (anything other than the offender's genitalia) to unlawfully penetrate the genital or anal opening of the body of another person, forcible and/or against that person's will; or not forcible or against the person's will where the victim is incapable of giving consent -

Sexual Assault w/	<u>Object</u>
Offenses Reported	80
Change from 2015	-3.6%
Change from 2015 Rate per 100,000*	4.7
Total Arrests	18
\	,

27.8% of sexual assault with an object arrestees were juveniles.

Relationship of Victim to 0	Offender(s)
Family Relationship Acquaintance	31.3%
Acquaintance	28.8%
Intimate Partner	12.5%
Friend	11.3%

Arrestee Information					
	Α	dult	Juvenile		
Race	Male	Female	_	Female	
White Black	11 1	0	2 0	0	
Indian Asian	0	0	0	0	
Unknown	1	ő	3	0	
Ethnicity Non Hispanic Hispanic Unknown	9 3 1	0 0 0	1 1 3	0 0 0	
	'	•		' /	

57.5% of sexual assault with an object victims were under 18 years old.

^{*} Adjusted population base: 1,689,968.

Fondling

Definition - The touching of the private body parts of another person for the purpose of sexual gratification, forcible and/or against that person's will; or not forcible or against the person's will where the victim is incapable of giving consent -

1	<u>Fondling</u>	
	Offenses Reported	853
	Change from 2015	-1.3%
	Change from 2015 Rate per 100,000*	50.5
	Total Arrests	187

This offense is an element of rape, sodomy, and sexual assault with an object; therefore, only reported when it is the sole sex offense committed against a victim.

Relationship of Victim to Offender(s)			
Family Relationship	47.9%		
Acquaintance	18.4%		
Otherwise Known	10.2%		
Friend	7.0%		
Intimate Partner	5.9%		
\			

41.9% of fondling victims were 10 years of age or younger.

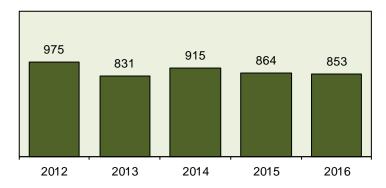
28.9% of fondling arrestees were juveniles.

Juvenile Victims of Fondling
by Age in 2016



Arrestee Information					
	Α	dult	Ju	venile	
Race White Black Indian Asian Unknown	Male 111 5 1 0 6	Female 9 0 0 1 1 0	Male 46 1 0 0 3	Female 4 0 0 0 0 0 0	
Ethnicity Non Hispanic Hispanic Unknown	94 16 13	6 2 2	34 8 8	4 0 0	

Fondling 5 Year Trend



^{*} Adjusted population base: 1,689,968.

Aggravated Assault

Definition

- An unlawful attack by one person upon another wherein the offender uses a weapon or displays it in a threatening manner, or the victim suffers obvious severe or aggravated bodily injury involving apparent broken bones, loss of teeth, possible internal injury, severe laceration, or loss of consciousness -

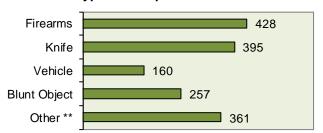
Aggravated Assault

Offenses Reported	2,926
Change from 2015	11.7%
Rate per 100,000*	173.1
Total Arrests	1,346
\	

50.4% of aggravated assault incidents occurred at a residence.

Arrestee Information Adult Juvenile Race Male Female Male Female White 901 173 72 15 Black 39 3 4 2 2 Indian 16 10 1 Asian 10 1 0 0 Unknown 63 15 8 2 Ethnicity Non Hispanic 791 62 152 16 Hispanic 159 27 12 3 Jnknown 2 79 22 13

Aggravated Assault Incidents by Type of Weapons Used in 2016

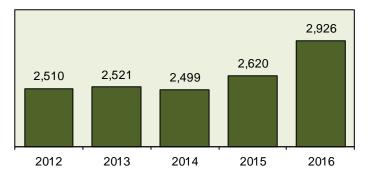


It is not necessary that a victim sustain an injury from an aggravated assault when the weapon used has the potential to cause serious personal injury. Attempted murders are included in this category.

Relationship of Victim to Offender(s)	
Intimate Partner	29.6%
Stranger	25.6%
Acquaintance	21.6%
Otherwise Known	13.3%
Family Relationship	12.9%
(excluding relationships identified in another category))

7.8% of aggravated assault arrestees were juveniles.

Aggravated Assault 5 Year Trend



^{*} Adjusted population base: 1,689,968. **Other excludes personal (hand, fist, feet, etc.) weapon.

Simple Assault

Definition

- An unlawful physical attack by one person upon another where neither the offender displays a weapon, nor the victim suffers obvious severe or aggravated bodily injury involving apparent broken bones, loss of teeth, possible internal injury, severe laceration, or loss of consciousness -

Simple Assault Offenses Reported 11,559 Change from 2015 2.0% Rate per 100,000* 684.0 Total Arrests 4,688

54.7% of simple assaults occurred at a residence.

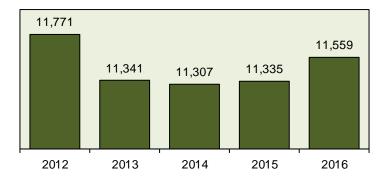
Simple Assault Victims by Age in 2016					
2500					
2000					
1500					
1000	f				
500					
10&U	15/19	25/29	35/39	45/49	55/59

Relationship of Victim to Offender(s) \
Intimate Partner	38.6%
Family Relationship	19.8%
(excluding relationships identified in another category)	
Acquaintance	18.7%
Victim/Offender	15.3%
Otherwise Known	10.6%

16.2% of simple assault arrestees were juveniles.

/ Ar	restee Ir	ntormation	1	
	Ad	dult	Ju	enile /
Race White Black Indian Asian Unknown	Male 2406 82 71 18 191	Female 992 18 27 10 92	Male 393 22 15 2 53	Female 207 11 13 2 40
Ethnicity Non Hispanic Hispanic Unknown	2150 381 237	924 107 108	367 55 63	199 32 42

Simple Assault 5 Year Trend



Intimidation

Definition

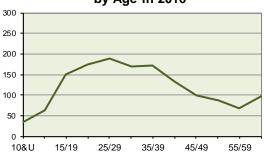
- To unlawfully place another person in reasonable fear of bodily harm through the use of threatening words and/or other conduct, but without displaying a weapon or subjecting the victim to actual physical attack -

<u>Intimidation</u>	
Offenses Reported Change from 2015 Rate per 100,000*	1,435
Change from 2015	1.9%
Rate per 100,000*	84.9
Total Arrests	327
•	

Intimidation can be made in person, by telephone, or in writing. Stalking incidents and bomb threats are included in this category.

Arro	estee I	nformatio	n	
	А	dult	Ju	venile
Race	Male	Female		_
White Black	202 10	32	37 0	6 0
Indian	3 3	1	3	0
Asian Unknown	20	2	4	2
Ethnicity				
Non Hispanic	186	27	38	4
Hispanic Unknown	26 26	6 2	1 6	2
(3.11.13.111	20	-	U	l <i>5</i> /

Victims of Intimidation by Age in 2016

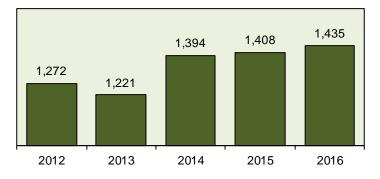


Relationship of Victim to Offender(s)	
Intimate Partner	31.1%
Acquaintance	25.9%
Otherwise Known	16.7%
Stranger	12.1%
Family Relationship	7.4%
(excluding relationships identified in another category)	

32.4% of intimidation arrestees were juveniles.

54.4% of intimidation incidents occurred at a residence.

Intimidation 5 Year Trend



Kidnapping/Abduction

Definition

- The unlawful seizure, transportation, and/or detention of a person against his/her will, or a minor without the consent of his/her custodial parent(s) or legal guardian -

Kidnapping/Abduction

Reported Offenses	190
Change from 2015	35.7%
Rate per 100,000*	11.2
Total Arrests	53

28.9% of kidnapping/ abduction victims were under 18 years old. Although the object of a kidnapping may be to obtain money or property, kidnapping is a crime against persons. This offense includes not only kidnapping and abduction, but hostage taking as well. This category is intended to capture information on only the persons actually kidnapped or abducted, not those persons or organizations paying ransoms. Therefore, for each offense of kidnapping, the victims are only the persons taken or detained against their will.

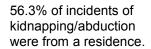
Kidnapping/Abduction Victims by Age in 2016

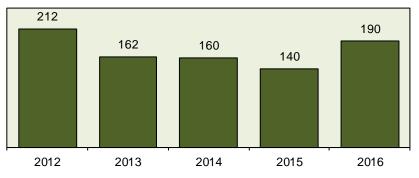
		-	· , · .g-		•	
40						
35						
30						
25		\wedge	\wedge			
20						
15				$\overline{}$		
10				_		
5					_	
0	ļ.,	-				
10	&U	15/19	25/29	35/39	45/49	55/59

Relationship of Victim to Off	ender(s)
Intimate Partner	40.5%
Acquaintance	30.0%
Stranger	19.5%
Child/Stepchild/Grandchild	10.5%
Otherwise Known	8.9%

Arrestee Information Adult Juvenile Female Male Female Race Male White 40 3 1 0 Black 2 0 1 0 1 Indian 1 0 0 0 0 0 0 Asian 3 Unknown 0 1 0 **Ethnicity** Non Hispanic 35 2 2 0 Hispanic 8 1 0 0 Unknown 3 1 1

Kidnapping/Abduction 5 Year Trend





Consensual Sex Offenses

<u>Incest</u>	`
Offenses Reported	19
Change from 2015	35.7%
Rate per 100,000*	1.1
Total Arrests	7

Definition - Non-forcible sexual intercourse with persons who are related to each other within the degrees wherein marriage is prohibited by law -

Incest

Relationship of Victim to	Offender(s)
Child Sibling Other Family Member	31.6% 31.6% 15.8%
(

Ar	Arrestee Information			
/	Α	Adult		venile \
Race	Male	Female	Male	Female
White	2	1	3	0
Black	0	0	0	0
Indian	0	0	0	0
Asian	0	0	0	0
Unknown	1	0	0	0
Ethnicity Non Hispanic Hispanic	2	1 0	3	0
Unknown	1	0	0	l <i>y</i>

Statutory RapeOffenses Reported123Change from 20157.9%Rate per 100,000*7.3Total Arrests32

Statutory age of consent in Idaho is 18 years of age.

Statutory Rape

Definition - Non-forcible sexual intercourse with a person who is under the statutory age of consent -

Arrestee Information					
(Adult		Juvenile		
Race	Male	Female	Male	Female	
White	21	0	5	0	
Black	2	0	0	0	
Indian	1	0	0	0	
Asian	0	0	0	0	
Unknown	2	0	1	0	
Ethnicity					
Non Hispanic	18	0	4	0	
Hispanic	3	0	1	0	
\Unknown	5	0	1	0	

^{*} Adjusted population base: 1,689,968.