Crimes Against Society



Malad, ID Submitted by Gary Walker

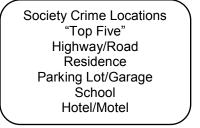
Statewide Profile

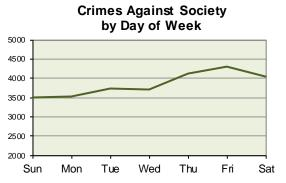
Data counts represent each offense within a reported crime incident.

Crimes Against Society

Offenses Reported	22,775
Change from 2015	14.6%
Rate per 100,000*	1,347.7
Total Arrests	13,013
	· /

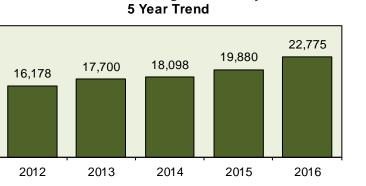
"Crimes Against Society" represent society's prohibition against engaging in certain types of activity. For reporting purposes under the UCR/NIBRS rules and guidelines, all victims of crimes against society are classified as "society" victims. Individual data on persons directly and/or indirectly affected by a crime against society, such as pornography, are not collected.





Crimes Against Society Cate	egory
<u>Offenses</u>	Distribution
Drug/Narcotic Violation	49.6
Drug Equipment Violation	45.1
Weapon Law Violations	4.3
Pornography/Obscene Material	0.9
Prostitution Offenses	0.1
Gambling Offenses	0.0

Type of Criminal Ac	ctivity
Activity Possessing/Concealing Using/Consuming Distributing/Selling Transporting/Importing Buying/Receiving Cultivation/Manufacturing Operating/Promoting Exploiting Children	Distribution 57.6 36.1 7.8 3.1 1.4 0.8 0.6 0.5
Exploiting children	0.0



Total Crimes Against Society

Most frequent month of crime occurrence was March; least frequent was August.

70.6% of society crime incidents indicated suspect(s) used alcohol and/or drugs during commission of crime.

* Adjusted population base: 1,689,968.

Crimes Against Society

2016 Crimes Against Society •

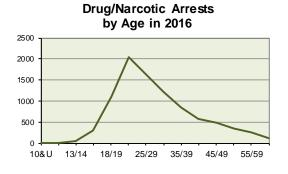
Drug/Narcotic Violations

Definition - The unlawful cultivation, manufacture, distribution, sale, purchase, use, possession, transportation, or importation of any controlled drug or narcotic substance -

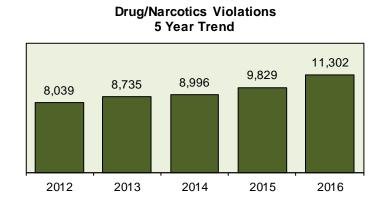
Drug/Narcotic Vio	lations
Offenses Reported Change from 2015	11,302
Change from 2015	15%
Rate per 100,000*	668.8
Total Arrests	9,561

74.2% of drug/narcotic violation incidents indicated suspect(s) used alcohol and/or drugs during commission of crime.

Type of Criminal Ad	ctivity
Activity	Distribution
Possessing/Concealing	58.6
Using/Consuming	37.1
Distributing/Selling	12.5
Transporting/Importing	3.4
Buying/Receiving	1.9
Cultivating/Manufacturing	0.9
Operating/Promoting	0.3
Exploiting Children	0.06



A	Arrestee	Informatio	n	
	Adult		Juvenile	
<u>Race</u> White Black Indian Asian Unknown	Male 4948 159 72 28 906	Female 2037 32 50 7 319	Male 549 17 9 1 78	Female 265 2 5 1 35
<u>Ethnicity</u> Non Hispanic Hispanic Unknown	4408 719 986	1887 164 394	435 128 91	213 50 45



28.7% of drug/narcotic arrestees were juveniles.

32.6% of adult drug/narcotic arrestees were 18-24 years of age.



Crimes Against Society



2016 Drug/Narcotic Violations

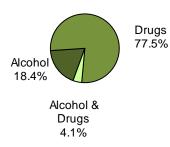
Usage of Drugs and/or Alcohol

•

23.4% of the total Group "A" incidents reported in 2016 indicated drug and/or alcohol usage during the commission of a crime.

2.3% increase from last year's suspected drug and/or alcohol usage during the commission of Group "A" incidents.

Drug/Alcohol Usage in 2016




Reported Group "A" Incidents in which the Offender(s) was Suspected of Using Drugs and/or Alcohol in the Commission of the Crime

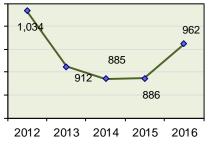
	Suspected of	Suspected of	Suspected of Using	Total Incidents of	Suspected
Group "A" Offenses	Using Alcohol	-	Drugs and Alcohol	Suspected Usage	Usage %
Murder	6	8	1	15	50.0%
Rape	73	30	7	110	20.5%
Robbery	5	13	0	18	9.4%
Aggravated Assault	441	134	21	596	22.7%
Burglary/B & E	77	113	5	195	3.4%
Larceny/Theft Offenses	212	229	13	454	2.1%
Motor Vehicle Theft	27	32	6	65	3.4%
Arson	4	2	1	7	2.9%
Simple Assault	1,440	260	53	1,753	15.5%
Intimidation	52	9	4	65	4.6%
Bribery	0	0	0	0	0.0%
Counterfeiting/Forgery	1	18	0	19	2.8%
Destruction of Property	236	79	13	328	3.8%
Drug/Narcotic	478	7,553	359	8,390	85.4%
Drug Equipment	409	6,712	303	7,424	84.4%
Embezzlement	1	0	0	1	0.7%
Extortion/Blackmail	1	3	0	4	23.5%
Fraud Offenses	17	24	5	46	1.1%
Gambling Offenses	0	0	0	0	0.0%
Kidnapping/Abduction	15	12	2	29	20.7%
Pornography	2	4	1	7	3.4%
Prostitution	1	4	1	6	17.6%
Sodomy	10	3	2	15	17.0%
Sexual Assault w/Obj.	12	3	2	17	20.5%
Fondling	23	11	2	36	4.2%
Incest	0	0	0	0	0.0%
Statutory Rape	3	4	2	9	7.9%
Stolen Property	20	47	3	70	14.0%
Weapon Law	96	157	11	264	25.9%

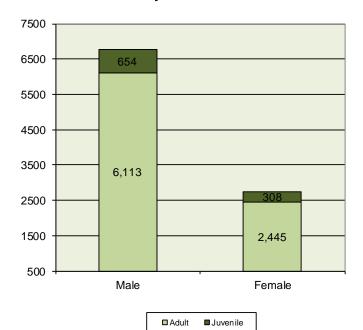
Crimes Against Society

2016 Drug/Narcotic Violations



Juvenile Drug/Narcotics Arrests 5 Year Trend





Drug/Narcotic Arrests by Gender in 2016

Drugs Seized in Idaho

Type of Drug	2016 Measurements	2015 Measurements
"Crack"	294.9 grams	439.1 grams
Cocaine	11.1 lbs	1.2 lbs
Hashish	5.6 lbs	2277.7 grams
Heroin	15.4 lbs	10.9 oz; 8.6 lbs
Marijuana	1208.7 lbs, 6913 plants	773.8 lbs; 6000 plants
LSD	313.5 grams, 129 du	35.7 grams; 141 du
Amphetamines &		
Methamphetamines	123.9 lbs	97.9 lbs; 3776.2 du
Morphine	173 du	10.3 grams; 347.1 du
Opium	76.9 grams, 440.5 du, 19 plants	21.9 grams; 160.0 du; 13 plants
Barbituates	21.5 du	140.8 du
Other Hallucinogens	3 lbs, 349 du	1211.3 grams; 593.8 du
Other Narcotics	4567.2 du	535.3 grams; 7633.1 du
Other Stimulants	62.8 grams, 260 du	192.3 grams; 332.5 du
Other Depressants	56.3 grams, 716 du	8.7 grams; 829.6 du
Other Drugs	3.2 lbs, 8234 du	5.2 lbs; 9133.5 du
Unknown Drug Type	7.6 lbs, 1245 du	8.5 lbs; 1821.0 du

Crimes Against Society

Drug Equipment Violations

Definition

-The unlawful manufacture, sale, purchase, possession, or transportation of equipment or devices utilized in preparing and/or using drugs or narcotics -

(Drug Equipment Vi	olations
Offenses Reported Change from 2015 Rate per 100,000* Total Arrests	10,262 16.7% 607.2 3,013
\	

This offense includes the operation of "meth labs." Seized materials used to produce any illegal controlled substance would be classified under drug equipment violation.

	ted Value of ipment Seized
2012	\$105,831
2013	\$67,494
2014	\$78,905
2015	\$109,838
2016	\$103,303
\mathbf{i}	

Type of Criminal Ac	tivity
Activity Possessing/Concealing Using/Consuming Transporting/Importing Distributing/Selling Buying/Receiving Cultivating/Manufacturing	Distribution 55.7 35.7 2.8 2.6 0.8 0.3
Operating/Promoting	0.2
Exploiting Children	0.0

69.9% of drug equipment incidents indicated suspect(s) used alcohol and/or drugs during commission of crime.

A	rrestee	Informatio	n		
(Adult		Juvenile		
Race White Black Indian Asian Unknown	Male 1570 48 27 4 258	Female 609 12 15 2 122	Male 204 6 11 1 26	Female 69 0 4 1 12	
<u>Ethnicity</u> Non Hispanic Hispanic Unknown	1375 243 289	560 64 136	179 39 30	65 8 13	

11.1% of drug equipment arrestees were juveniles.

Gambling Offenses

Definition

 Unlawfully bet or wager money or something else of value; assist, promote, or operate a game of chance for money or some other stakes; possess or transmit wagering information; manufacture, sell, purchase, possess, or transport gambling equipment, devices, or goods; or tamper with the outcome of a sporting event or contest to gain a gambling advantage -

Gambling Offenses

Offenses Reported2Change from 2015200%Rate per 100,000*0.1Total Arrests0

Gambling Offenses by Category				
<u>Classification</u>	Reported			
Operating/Promoting/Assisting	0			
Gambling Equipment	0			
Betting/Wagering	2			

* Adjusted population base: 1,689,968.

Pornography/Obscene Material

Definition

- The violation of laws or ordinances prohibiting the manufacturing, publishing, sale, purchase, or possession of sexually explicit material, i.e., literature, photographs, etc. -

Pornography/Obscene Material

Offenses Reported	196
Change from 2015	-3.9%
Rate per 100,000*	11.6
Total Arrests	50,

Type of Criminal Activity					
Activity	Distribution				
Possessing/Concealing	86.7				
Exploiting Children	54.6				
Distributing/Selling	44.9				
Cultivating	22.4				
Transporting	13.3				
Using/Consuming	10.2				
Buying/Receiving	4.6				
Operating/Promoting	4.6				

Arrestee Information					
	Adult		Juvenile		
<u>Race</u> White	Male	Female		Female	
Black	27 1	0	14 0	4 0	
Indian Asian	0	0 0	0	0 0	
Unknown	1	0	1	1	
<u>Ethnicity</u>					
Non Hispanic Hispanic	28 0	1 0	12	3 0	
Unknown	1	0	2	2	

27% of pornography/obscene material incidents were classified as computer crime.

Prostitution Offenses by Category

Reported

24

6

Classification

Assisting/Promote

Prostitution

Prostitution Offense

- To unlawfully engage in or promote sexual activities for profit -

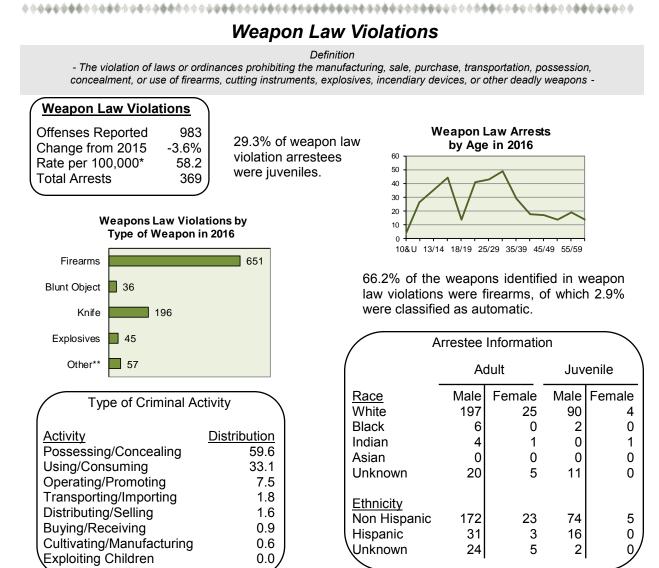
Prostitution Offenses

Offenses Reported30Change from 2015-11.8%Rate per 100,000*1.8Total Arrests20

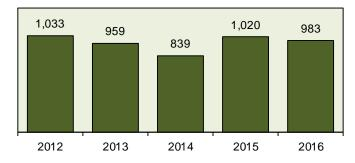
These offenses are categorized under two types of criminal activity: 1) Prostitution, which is to unlawfully engage in sexual relations for profit. 2) Assisting/promoting prostitution, which is defined as to solicit customers or transport persons for prostitution purposes; to own, manage, or operate a dwelling or other establishment for the purpose of providing a place where prostitution is performed; or to otherwise assist or promote prostitution.

Assisting/Promote 6						
Arrestee Information						
(Adult		Juv	enile		
Race White Black Indian Asian Unknown	Male 4 3 0 0 1	Female 3 7 0 1 1	Male 0 0 0 0 0	Female 0 0 0 0 0		
<u>Ethnicity</u> Non Hispanic Hispanic Unknown	7 0 1	11 0 1	0 0 0	0		

* Adjusted population base: 1,689,968.



Weapon Law Violations 5 Year Trend



* Adjusted population base: 1,689,968. ** Other excludes personal (hand, fist, feet, etc.) weapon.

Crimes Against Society

page 55