## Agency 2016 Crime Report

# Mountain Home Police Department

Population: 13,627 County: Elmore

Arrests

|   |        | Gloup A Ollelises      |
|---|--------|------------------------|
|   |        | Murder                 |
| Offense Overview                            |        | Negligent Manslaughter |
| <ul> <li>Offense total</li> </ul>           | 763    | Rape                   |
| <ul><li>% change from 2015</li></ul>        | 5.7    | Robbery                |
| <ul><li># of cleared offenses</li></ul>     | 286    | Aggravated Assault     |
| <ul> <li>Percent cleared</li> </ul>         | 37.5   | Burglary               |
|   |        | Larceny                |
| <ul> <li>Group "A" Crime Rate</li> </ul>    |        | Motor Vehicle Theft    |
| per 100,000 population                      | 5599.2 | Arson                  |
|   |        | Simple Assault         |
| <ul> <li>Summary based reporting</li> </ul> | g      | Intimidation           |
| crime rate per 100,000                      |        | Bribery                |
| population is calculated                    |        | Counterfeiting/Forgery |
| for other state crime                       |        | Vandalism              |
| comparisons only.                           | 2106.1 | Drug/Narcotics         |
|   |        | Drug Equipment         |
|   |        | Embezzlement           |
|   |        | Extortion/Blackmail    |
| Arrest Overview                             |        | Fraud                  |
| <ul> <li>Arrest total</li> </ul>            | 459    | Gambling               |

-11.0

3368.3

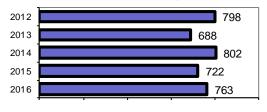
429

30

| Group "A" Offenses      | # Reported | # Cleared | Adult | Juvenile |
|-------------------------|------------|-----------|-------|----------|
| Murder                  | 0          | 0         | 0     | 0        |
| Negligent Manslaughter  | 0          | 0         | 0     | 0        |
| Rape                    | 6          | 4         | 4     | 1        |
| Robbery                 | 3          | 2         | 0     | 0        |
| Aggravated Assault      | 13         | 9         | 9     | 0        |
| Burglary                | 43         | 7         | 6     | 1        |
| Larceny                 | 214        | 20        | 14    | 0        |
| Motor Vehicle Theft     | 5          | 1         | 1     | 0        |
| Arson                   | 3          | 0         | 0     | 0        |
| Simple Assault          | 192        | 134       | 64    | 2        |
| Intimidation            | 6          | 3         | 3     | 0        |
| Bribery                 | 0          | 0         | 0     | 0        |
| Counterfeiting/Forgery  | 4          | 1         | 0     | 0        |
| Vandalism               | 99         | 12        | 3     | 2        |
| Drug/Narcotics          | 51         | 37        | 31    | 0        |
| Drug Equipment          | 55         | 44        | 17    | 0        |
| Embezzlement            | 0          | 0         | 0     | 0        |
| Extortion/Blackmail     | 0          | 0         | 0     | 0        |
| Fraud                   | 42         | 1         | 0     | 0        |
| Gambling                | 0          | 0         | 0     | 0        |
| Kidnapping              | 4          | 1         | 0     | 0        |
| Pornography             | 0          | 0         | 0     | 0        |
| Prostitution            | 0          | 0         | 0     | 0        |
| Sodomy                  | 0          | 0         | 0     | 0        |
| Sexual Assault w/Object | 0          | 0         | 0     | 0        |
| Fondling                | 14         | 6         | 5     | 0        |
| Incest                  | 2          | 0         | 0     | 0        |
| Statutory Rape          | 2          | 1         | 2     | 0        |
| Stolen Property         | 0          | 0         | 0     | 0        |
| Weapon Law Violation    | 5          | 3         | 1     | 0        |
| Total Group "A"         | 763        | 286       | 160   | 6        |

Offenses

#### Total Offenses - 5 year trend



# Total Arrests - 5 year trend 2012 2013 2014 2015 516 2016 459

|                           | Arrests |          |  |
|---------------------------|---------|----------|--|
| Group "B" Arrests         | Adult   | Juvenile |  |
| Bad Checks                | 0       | 0        |  |
| Curfew/Vagrancy           | 0       | 0        |  |
| Disorderly Conduct        | 27      | 0        |  |
| DUI                       | 45      | 0        |  |
| Drunkenness               | 0       | 0        |  |
| Family Offense-nonviolent | 3       | 0        |  |
| Liquor Law Violation      | 14      | 4        |  |
| Peeping Tom               | 0       | 0        |  |
| Runaways                  | 0       | 4        |  |
| Trespass                  | 4       | 1        |  |
| All Other Offenses        | 176     | 15       |  |
| Total Group "B"           | 269     | 24       |  |

Agency/County Information

• % change from 2015

• Juvenile arrest total

Adult arrest total

 Arrest Rate per 100,000 population

page 146

2016 Crime In Idaho

## Agency 2016 Crime Report

# **Elmore County Sheriff**

Population: 12,170 County: Elmore

Arrests

I

| Offense Overview     Offense total     % change from 2015     # of cleared offenses     Percent cleared  | 270<br><b>21.1</b><br>126<br>46.7 |  |
|--|-----------------------------------|--|
| Group "A" Crime Rate<br>per 100,000 population   | 2218.6                            |  |
| <ul> <li>Summary based reportin<br/>crime rate per 100,000<br/>population is calculated<br/>for other state crime<br/>comparisons only.</li> </ul> | g<br>616.3                        |  |

| Group "A" Offenses      | # Reported | # Cleared | Adult | Juvenile |
|-------------------------|------------|-----------|-------|----------|
| Murder                  | 0          | 0         | 0     | 0        |
| Negligent Manslaughter  | 0          | 0         | 0     | 0        |
| Rape                    | 1          | 1         | 1     | 0        |
| Robbery                 | 1          | 1         | 1     | 0        |
| Aggravated Assault      | 12         | 8         | 6     | 0        |
| Burglary                | 14         | 1         | 1     | 0        |
| Larceny                 | 41         | 3         | 2     | 0        |
| Motor Vehicle Theft     | 6          | 1         | 0     | 0        |
| Arson                   | 0          | 0         | 0     | 0        |
| Simple Assault          | 47         | 40        | 29    | 3        |
| Intimidation            | 7          | 3         | 2     | 0        |
| Bribery                 | 0          | 0         | 0     | 0        |
| Counterfeiting/Forgery  | 2          | 1         | 1     | 0        |
| Vandalism               | 47         | 8         | 2     | 0        |
| Drug/Narcotics          | 32         | 25        | 24    | 2        |
| Drug Equipment          | 31         | 24        | 5     | 1        |
| Embezzlement            | 0          | 0         | 0     | 0        |
| Extortion/Blackmail     | 0          | 0         | 0     | 0        |
| Fraud                   | 16         | 1         | 1     | 0        |
| Gambling                | 0          | 0         | 0     | 0        |
| Kidnapping              | 1          | 1         | 0     | 0        |
| Pornography             | 2          | 1         | 0     | 0        |
| Prostitution            | 0          | 0         | 0     | 0        |
| Sodomy                  | 0          | 0         | 0     | 0        |
| Sexual Assault w/Object | 0          | 0         | 0     | 0        |
| Fondling                | 3          | 2         | 1     | 0        |
| Incest                  | 0          | 0         | 0     | 0        |
| Statutory Rape          | 2          | 0         | 0     | 0        |
| Stolen Property         | 3          | 3         | 2     | 2        |
| Weapon Law Violation    | 2          | 2         | 1     | 0        |
| Total Group "A"         | 270        | 126       | 79    | 8        |

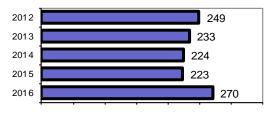
Offenses

#### **Arrest Overview**

| Arrest total                              | 1/3   |
|---|-------|
| <ul><li>% change from 2015</li></ul>      | -25.1 |
| <ul> <li>Adult arrest total</li> </ul>    | 161   |
| <ul> <li>Juvenile arrest total</li> </ul> | 12    |

Arrest Rate per 100,000 population 1421.5

#### Total Offenses - 5 year trend



#### Total Arrests - 5 year trend



|                           | Arrests |          |  |
|---------------------------|---------|----------|--|
| Group "B" Arrests         | Adult   | Juvenile |  |
| Bad Checks                | 0       | 0        |  |
| Curfew/Vagrancy           | 0       | 0        |  |
| Disorderly Conduct        | 2       | 0        |  |
| DUI                       | 35      | 0        |  |
| Drunkenness               | 0       | 0        |  |
| Family Offense-nonviolent | 1       | 0        |  |
| Liquor Law Violation      | 8       | 4        |  |
| Peeping Tom               | 0       | 0        |  |
| Runaways                  | 0       | 0        |  |
| Trespass                  | 0       | 0        |  |
| All Other Offenses        | 36      | 0        |  |
| Total Group "B"           | 82      | 4        |  |

Agency/County Information

page 147

## Agency 2016 Crime Report

# Elmore County Total

Population: 25,797 County: Elmore

|  |        |                         | Offenses   |           | Arrests |          |
|--|--------|-------------------------|------------|-----------|---------|----------|
|  |        | Group "A" Offenses      | # Reported | # Cleared | Adult   | Juvenile |
|  |        | Murder                  | 0          | 0         | 0       | 0        |
| Offense Overview                           |        | Negligent Manslaughter  | 0          | 0         | 0       | 0        |
| <ul> <li>Offense total</li> </ul>          | 1,033  | Rape                    | 7          | 5         | 5       | 1        |
| <ul><li>% change from 2015</li></ul>       | 9.3    | Robbery                 | 4          | 3         | 1       | 0        |
| <ul><li># of cleared offenses</li></ul>    | 412    | Aggravated Assault      | 25         | 17        | 15      | 0        |
| <ul> <li>Percent cleared</li> </ul>        | 39.9   | Burglary                | 57         | 8         | 7       | 1        |
|  |        | Larceny                 | 255        | 23        | 16      | 0        |
| <ul> <li>Group "A" Crime Rate</li> </ul>   |        | Motor Vehicle Theft     | 11         | 2         | 1       | 0        |
| per 100,000 population                     | 4004.3 | Arson                   | 3          | 0         | 0       | 0        |
|  |        | Simple Assault          | 239        | 174       | 93      | 5        |
| <ul> <li>Summary based reportir</li> </ul> | ng     | Intimidation            | 13         | 6         | 5       | 0        |
| crime rate per 100,000                     |        | Bribery                 | 0          | 0         | 0       | 0        |
| population is calculated                   |        | Counterfeiting/Forgery  | 6          | 2         | 1       | 0        |
| for other state crime                      |        | Vandalism               | 146        | 20        | 5       | 2        |
| comparisons only.                          | 1403.3 | Drug/Narcotics          | 83         | 62        | 55      | 2        |
|  |        | Drug Equipment          | 86         | 68        | 22      | 1        |
|  |        | Embezzlement            | 0          | 0         | 0       | 0        |
|  |        | Extortion/Blackmail     | 0          | 0         | 0       | 0        |
| Arrest Overview                            |        | Fraud                   | 58         | 2         | 1       | 0        |
| <ul> <li>Arrest total</li> </ul>           | 632    | Gambling                | 0          | 0         | 0       | 0        |
| <ul><li>% change from 2015</li></ul>       | -15.4  | Kidnapping              | 5          | 2         | 0       | 0        |
| <ul> <li>Adult arrest total</li> </ul>     | 590    | Pornography             | 2          | 1         | 0       | 0        |
| <ul> <li>Juvenile arrest total</li> </ul>  | 42     | Prostitution            | 0          | 0         | 0       | 0        |
|  |        | Sodomy                  | 0          | 0         | 0       | 0        |
| <ul> <li>Arrest Rate per</li> </ul>        |        | Sexual Assault w/Object | 0          | 0         | 0       | 0        |
| 100,000 population                         | 2449.9 | Fondling                | 17         | 8         | 6       | 0        |
|  |        | Incest                  | 2          | 0         | 0       | 0        |
|  |        | Statutory Rape          | 4          | 1         | 2       | 0        |
|  |        | Stolen Property         | 3          | 3         | 2       | 2        |
|  |        | Weapon Law Violation    | 7          | 5         | 2       | 0        |

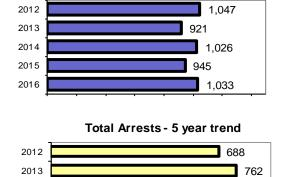
#### Total Offenses - 5 year trend

Total Group "A"

677

632

747



|                           | Arrests |          |  |
|---------------------------|---------|----------|--|
| Group "B" Arrests         | Adult   | Juvenile |  |
| Bad Checks                | 0       | 0        |  |
| Curfew/Vagrancy           | 0       | 0        |  |
| Disorderly Conduct        | 29      | 0        |  |
| DUI                       | 80      | 0        |  |
| Drunkenness               | 0       | 0        |  |
| Family Offense-nonviolent | 4       | 0        |  |
| Liquor Law Violation      | 22      | 8        |  |
| Peeping Tom               | 0       | 0        |  |
| Runaways                  | 0       | 4        |  |
| Trespass                  | 4       | 1        |  |
| All Other Offenses        | 212     | 15       |  |
| Total Group "B"           | 351     | 28       |  |

1,033

2014

2015

2016

239

14