Agency 2016 Crime Report

Preston Police Department

Population: Co

5 21/

ulation:	5,214
ounty:	Franklin

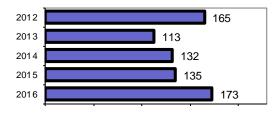
		Group "A
		Murder
Offense Overview		Neglige
 Offense total 	173	Rape
% change from 2015	28.1	Robbery
# of cleared offenses	104	Aggrava
 Percent cleared 	60.1	Burglary
		Larceny
 Group "A" Crime Rate 		Motor Ve
per 100,000 population	3318.0	Arson
		Simple /
 Summary based reportin 	g	Intimida
crime rate per 100,000		Bribery
population is calculated		Counter
for other state crime		Vandalis
comparisons only.	1534.3	Drug/Na
		Drug Eq
		Embezz
		Extortion
Arrest Overview		Fraud
 Arrest total 	150	Gamblin

• % change from 2015 11.1 Adult arrest total 119 • Juvenile arrest total 31

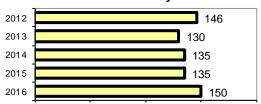
• Arrest Rate per 100,000 population 2876.9

	Offenses		Arrests	
Group "A" Offenses	# Reported	# Cleared	Adult	Juvenile
Murder	0	0	0	0
Negligent Manslaughter	0	0	0	0
Rape	0	0	0	0
Robbery	0	0	0	0
Aggravated Assault	3	3	3	0
Burglary	29	3	1	6
Larceny	46	20	22	5
Motor Vehicle Theft	2	2	1	1
Arson	0	0	0	0
Simple Assault	16	15	13	1
Intimidation	4	3	2	1
Bribery	0	0	0	0
Counterfeiting/Forgery	0	0	0	0
Vandalism	15	8	2	3
Drug/Narcotics	23	23	25	3
Drug Equipment	14	14	0	2
Embezzlement	1	1	1	0
Extortion/Blackmail	0	0	0	0
Fraud	7	2	2	0
Gambling	0	0	0	0
Kidnapping	0	0	0	0
Pornography	2	2	0	1
Prostitution	0	0	0	0
Sodomy	1	1	1	0
Sexual Assault w/Object	0	0	0	0
Fondling	9	6	2	4
Incest	0	0	0	0
Statutory Rape	1	1	1	0
Stolen Property	0	0	0	0
Weapon Law Violation	0	0	0	0
Total Group "A"	173	104	76	27

Total Offenses - 5 year trend



Total Arrests - 5 year trend



	Arrests		
Group "B" Arrests	Adult	Juvenile	
Bad Checks	0	0	
Curfew/Vagrancy	0	0	
Disorderly Conduct	4	2	
DUI	7	0	
Drunkenness	1	0	
Family Offense-nonviolent	0	0	
Liquor Law Violation	7	0	
Peeping Tom	0	0	
Runaways	0	1	
Trespass	1	0	
All Other Offenses	23	1	
Total Group "B"	43	4	

Agency/County Information

page 149

2016 Crime In Idaho

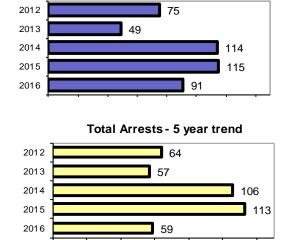
Agency 2016 Crime Report

Franklin County Sheriff

Population: 7,999 County: Franklin

				nses		ests
		Group "A" Offenses	# Reported	# Cleared	Adult	Juvenile
		Murder	0	0	0	0
Offense Overview		Negligent Manslaughter	0	0	0	0
 Offense total 	91	Rape	0	0	0	0
% change from 2015	-20.9	Robbery	0	0	0	0
# of cleared offenses	27	Aggravated Assault	2	2	1	1
 Percent cleared 	29.7	Burglary	4	2	2	2
		Larceny	43	4	1	3
 Group "A" Crime Rate 		Motor Vehicle Theft	3	1	0	0
per 100,000 population	1137.6	Arson	0	0	0	0
		Simple Assault	3	3	3	0
 Summary based reporting 	ıg	Intimidation	0	0	0	0
crime rate per 100,000		Bribery	0	0	0	0
population is calculated		Counterfeiting/Forgery	0	0	0	0
for other state crime		Vandalism	12	5	4	1
comparisons only.	650.1	Drug/Narcotics	5	5	7	1
		Drug Equipment	2	2	0	0
		Embezzlement	0	0	0	0
		Extortion/Blackmail	0	0	0	0
Arrest Overview		Fraud	16	2	1	0
 Arrest total 	59	Gambling	0	0	0	0
% change from 2015	-47.8	Kidnapping	0	0	0	0
Adult arrest total	48	Pornography	0	0	0	0
 Juvenile arrest total 	11	Prostitution	0	0	0	0
		Sodomy	0	0	0	0
 Arrest Rate per 		Sexual Assault w/Object	0	0	0	0
100,000 population	737.6	Fondling	0	0	0	0
		Incest	0	0	0	0
		Statutory Rape	0	0	0	0
		Stolen Property	0	0	0	0
		Weapon Law Violation	1	1	1	0
		Total Group "A"	91	27	20	8

Total Offenses - 5 year trend



	Arrests		
Group "B" Arrests	Adult	Juvenile	
Bad Checks	1	0	
Curfew/Vagrancy	0	0	
Disorderly Conduct	0	0	
DUI	13	0	
Drunkenness	0	0	
Family Offense-nonviolent	3	0	
Liquor Law Violation	10	3	
Peeping Tom	0	0	
Runaways	0	0	
Trespass	0	0	
All Other Offenses	1	0	
Total Group "B"	28	3	

page 150

Agency 2016 Crime Report

Franklin County Total

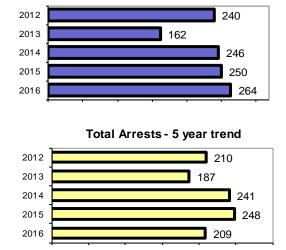
Population: 13,213 County: Franklin

			Offe	nses	Arre	ests
		Group "A" Offenses	# Reported	# Cleared	Adult	Juvenile
		Murder	0	0	0	0
Offense Overview		Negligent Manslaughter	0	0	0	0
 Offense total 	264	Rape	0	0	0	0
% change from 2015	5.6	Robbery	0	0	0	0
# of cleared offenses	131	Aggravated Assault	5	5	4	1
 Percent cleared 	49.6	Burglary	33	5	3	8
		Larceny	89	24	23	8
 Group "A" Crime Rate 		Motor Vehicle Theft	5	3	1	1
per 100,000 population	1998.0	Arson	0	0	0	0
		Simple Assault	19	18	16	1
 Summary based reporting 	ng	Intimidation	4	3	2	1
crime rate per 100,000		Bribery	0	0	0	0
population is calculated		Counterfeiting/Forgery	0	0	0	0
for other state crime		Vandalism	27	13	6	4
comparisons only.	999.0	Drug/Narcotics	28	28	32	4
		Drug Equipment	16	16	0	2
		Embezzlement	1	1	1	0
		Extortion/Blackmail	0	0	0	0
Arrest Overview		Fraud	23	4	3	0
 Arrest total 	209	Gambling	0	0	0	0
% change from 2015	-15.7	Kidnapping	0	0	0	0
 Adult arrest total 	167	Pornography	2	2	0	1
 Juvenile arrest total 	42	Prostitution	0	0	0	0
		Sodomy	1	1	1	0
 Arrest Rate per 		Sexual Assault w/Object	0	0	0	0
100,000 population	1581.8	Fondling	9	6	2	4
		Incest	0	0	0	0
		Statutory Rape	1	1	1	0
		Stolen Property	0	0	0	0
		' '				

Weapon Law Violation

Total Group "A"

Total Offenses - 5 year trend



	Arrests		
Group "B" Arrests	Adult	Juvenile	
Bad Checks	1	0	
Curfew/Vagrancy	0	0	
Disorderly Conduct	4	2	
DUI	20	0	
Drunkenness	1	0	
Family Offense-nonviolent	3	0	
Liquor Law Violation	17	3	
Peeping Tom	0	0	
Runaways	0	1	
Trespass	1	0	
All Other Offenses	24	1	
Total Group "B"	71	7	

0