## Agency 2016 Crime Report

# St. Anthony Police Department

100

Population: 3,423 County: Fremont

Offense Overview	
<ul> <li>Offense total</li> </ul>	

% change from 2015# of cleared offensesPercent cleared41.0

• Group "A" Crime Rate per 100,000 population 2921.4

 Summary based reporting crime rate per 100,000 population is calculated for other state crime comparisons only. 1460.7

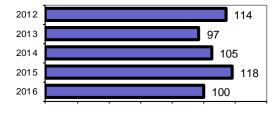
#### **Arrest Overview**

Arrest total
% change from 2015
Adult arrest total
Juvenile arrest total

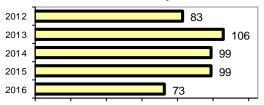
Arrest Rate per 100,000 population 2132.6

	Offe	enses	Arre	ests
Group "A" Offenses	# Reported	# Cleared	Adult	Juvenile
Murder	0	0	0	0
Negligent Manslaughter	0	0	0	0
Rape	0	0	0	0
Robbery	0	0	0	0
Aggravated Assault	5	5	3	0
Burglary	3	1	1	0
Larceny	39	10	6	0
Motor Vehicle Theft	3	0	0	0
Arson	0	0	0	0
Simple Assault	7	7	4	0
Intimidation	0	0	0	0
Bribery	0	0	0	0
Counterfeiting/Forgery	2	0	0	0
Vandalism	12	1	1	0
Drug/Narcotics	10	6	6	1
Drug Equipment	10	9	2	0
Embezzlement	0	0	0	0
Extortion/Blackmail	0	0	0	0
Fraud	6	0	0	0
Gambling	0	0	0	0
Kidnapping	0	0	0	0
Pornography	0	0	0	0
Prostitution	0	0	0	0
Sodomy	0	0	0	0
Sexual Assault w/Object	0	0	0	0
Fondling	0	0	0	0
Incest	0	0	0	0
Statutory Rape	0	0	0	0
Stolen Property	3	2	0	0
Weapon Law Violation	0	0	0	0
Total Group "A"	100	41	23	1

### Total Offenses - 5 year trend



### Total Arrests - 5 year trend



Group "B" Arrests	Adult	Juvenile
Bad Checks	0	0
Curfew/Vagrancy	0	0
Disorderly Conduct	0	0
DUI	8	0
Drunkenness	2	1
Family Offense-nonviolent	0	0
Liquor Law Violation	0	0
Peeping Tom	0	0
Runaways	0	1
Trespass	0	0
All Other Offenses	30	7
Total Group "B"	40	9

Agency/County Information

page 152

2016 Crime In Idaho

Arrests

## Agency 2016 Crime Report

# Fremont County Sheriff

Population: County:

9,393 Fremont

#### Offense Overview

<ul> <li>Offense total</li> </ul>	252
% change from 2015	-10.0
• # of cleared offenses	150
<ul> <li>Percent cleared</li> </ul>	59.5

- Group "A" Crime Rate per 100,000 population 2682.8
- Summary based reporting crime rate per 100,000 population is calculated for other state crime comparisons only.

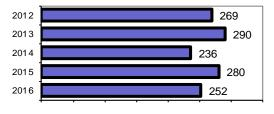
#### **Arrest Overview**

<ul> <li>Arrest total</li> </ul>	220
<ul><li>% change from 2015</li></ul>	-3.9
<ul> <li>Adult arrest total</li> </ul>	168
<ul> <li>Juvenile arrest total</li> </ul>	52

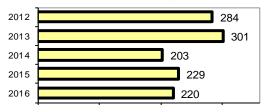
Arrest Rate per 100,000 population 2342.2

	Offe	nses	Arre	ests
Group "A" Offenses	# Reported	# Cleared	Adult	Juvenile
Murder	0	0	0	0
Negligent Manslaughter	0	0	0	0
Rape	3	3	3	0
Robbery	0	0	0	0
Aggravated Assault	3	3	2	0
Burglary	9	8	6	1
Larceny	55	12	5	1
Motor Vehicle Theft	3	1	0	0
Arson	0	0	0	0
Simple Assault	38	36	21	9
Intimidation	0	0	0	0
Bribery	0	0	0	0
Counterfeiting/Forgery	0	0	0	0
Vandalism	38	11	2	1
Drug/Narcotics	44	38	34	4
Drug Equipment	38	34	4	5
Embezzlement	0	0	0	0
Extortion/Blackmail	0	0	0	0
Fraud	17	1	0	1
Gambling	0	0	0	0
Kidnapping	0	0	0	0
Pornography	0	0	0	0
Prostitution	0	0	0	0
Sodomy	0	0	0	0
Sexual Assault w/Object	0	0	0	0
Fondling	0	0	0	0
Incest	0	0	0	0
Statutory Rape	0	0	0	0
Stolen Property	0	0	0	0
Weapon Law Violation	4	3	2	0
Total Group "A"	252	150	79	22

### Total Offenses - 5 year trend



### Total Arrests - 5 year trend



	Arrests		
Group "B" Arrests	Adult	Juvenile	
Bad Checks	0	0	
Curfew/Vagrancy	0	0	
Disorderly Conduct	0	0	
DUI	35	2	
Drunkenness	0	0	
Family Offense-nonviolent	3	1	
Liquor Law Violation	5	4	
Peeping Tom	0	0	
Runaways	0	1	
Trespass	1	0	
All Other Offenses	45	22	
Total Group "B"	89	30	

# Agency 2016 Crime Report

# Fremont County Total

Population: 12,816 County: Fremont

• Offense Overview • Offense total • % change from 2015 • # of cleared offenses • Percent cleared	352 -11.6 191 54.3
Group "A" Crime Rate per 100,000 population	2746.6
<ul> <li>Summary based reportin crime rate per 100,000 population is calculated for other state crime comparisons only.</li> </ul>	g 959.7
Arrest Overview • Arrest total • % change from 2015 • Adult arrest total	293 <b>-10.7</b> 231

• Juvenile arrest total

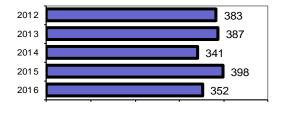
 Arrest Rate per 100,000 population

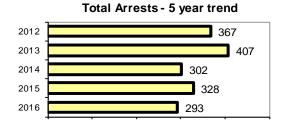
	Offenses		Arre	
Group "A" Offenses	# Reported	# Cleared	Adult	Juvenile
Murder	0	0	0	0
Negligent Manslaughter	0	0	0	0
Rape	3	3	3	0
Robbery	0	0	0	0
Aggravated Assault	8	8	5	0
Burglary	12	9	7	1
Larceny	94	22	11	1
Motor Vehicle Theft	6	1	0	0
Arson	0	0	0	0
Simple Assault	45	43	25	9
Intimidation	0	0	0	0
Bribery	0	0	0	0
Counterfeiting/Forgery	2	0	0	0
Vandalism	50	12	3	1
Drug/Narcotics	54	44	40	5
Drug Equipment	48	43	6	5
Embezzlement	0	0	0	0
Extortion/Blackmail	0	0	0	0
Fraud	23	1	0	1
Gambling	0	0	0	0
Kidnapping	0	0	0	0
Pornography	0	0	0	0
Prostitution	0	0	0	0
Sodomy	0	0	0	0
Sexual Assault w/Object	0	0	0	0
Fondling	0	0	0	0
Incest	0	0	0	0
Statutory Rape	0	0	0	0
Stolen Property	3	2	0	0
Weapon Law Violation	4	3	2	0
Total Group "A"	352	191	102	23

### Total Offenses - 5 year trend

62

2286.2





	Arrests		
Group "B" Arrests	Adult	Juvenile	
Bad Checks	0	0	
Curfew/Vagrancy	0	0	
Disorderly Conduct	0	0	
DUI	43	2	
Drunkenness	2	1	
Family Offense-nonviolent	3	1	
Liquor Law Violation	5	4	
Peeping Tom	0	0	
Runaways	0	2	
Trespass	1	0	
All Other Offenses	75	29	
Total Group "B"	129	39	