Agency 2016 Crime Report

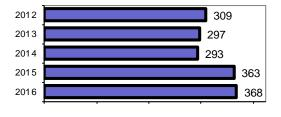
Emmett Police Department

Population: 6,617 County: Gem

| | | | Offenses | | Arrests | |
|--|--------|-------------------------|------------|-----------|---------|----------|
| | | Group "A" Offenses | # Reported | # Cleared | Adult | Juvenile |
| | | Murder | 0 | 0 | 0 | 0 |
| Offense Overview | | Negligent Manslaughter | 0 | 0 | 0 | 0 |
| Offense total | 368 | Rape | 0 | 0 | 0 | 0 |
| % change from 2015 | 1.4 | Robbery | 2 | 0 | 0 | 0 |
| # of cleared offenses | 250 | Aggravated Assault | 23 | 22 | 9 | 0 |
| Percent cleared | 67.9 | Burglary | 21 | 10 | 5 | 0 |
| | | Larceny | 75 | 34 | 7 | 1 |
| Group "A" Crime Rate | | Motor Vehicle Theft | 6 | 4 | 1 | 1 |
| per 100,000 population | 5561.4 | Arson | 4 | 0 | 0 | 0 |
| | | Simple Assault | 70 | 67 | 16 | 11 |
| Summary based reportir | ng | Intimidation | 1 | 1 | 0 | 0 |
| crime rate per 100,000 | | Bribery | 0 | 1 | 0 | 0 |
| population is calculated | | Counterfeiting/Forgery | 9 | 0 | 1 | 0 |
| for other state crime | | Vandalism | 37 | 10 | 1 | 0 |
| comparisons only. | 1979.7 | Drug/Narcotics | 43 | 40 | 15 | 8 |
| | | Drug Equipment | 50 | 44 | 5 | 2 |
| | | Embezzlement | 0 | 0 | 0 | 0 |
| | | Extortion/Blackmail | 0 | 0 | 0 | 0 |
| Arrest Overview | | Fraud | 3 | 1 | 0 | 0 |
| Arrest total | 309 | Gambling | 0 | 0 | 0 | 0 |
| % change from 2015 | -30.7 | Kidnapping | 1 | 0 | 0 | 0 |
| Adult arrest total | 259 | Pornography | 1 | 0 | 0 | 0 |
| Juvenile arrest total | 50 | Prostitution | 0 | 0 | 0 | 0 |
| | | Sodomy | 0 | 0 | 0 | 0 |
| Arrest Rate per | | Sexual Assault w/Object | 0 | 0 | 0 | 0 |
| 100,000 population | 4669.8 | Fondling | 16 | 11 | 0 | 0 |
| | | Incest | 0 | 0 | 0 | 0 |
| | | Statutory Rape | 1 | 1 | 0 | 0 |
| | | Stolen Property | 2 | 2 | 0 | 0 |
| | | Weapon Law Violation | 3 | 2 | 2 | 0 |

Total Group "A"

Total Offenses - 5 year trend



| | Total Arrests - 5 year trend | | | | | |
|------|------------------------------|--|--|--|--|--|
| 2012 | 446 | | | | | |
| 2013 | 467 | | | | | |
| 2014 | 409 | | | | | |
| 2015 | 446 | | | | | |
| 2016 | 309 | | | | | |
| | | | | | | |

Agency/County Information

| | Arrests | | |
|---------------------------|---------|----------|--|
| Group "B" Arrests | Adult | Juvenile | |
| Bad Checks | 0 | 0 | |
| Curfew/Vagrancy | 0 | 0 | |
| Disorderly Conduct | 10 | 2 | |
| DUI | 17 | 1 | |
| Drunkenness | 1 | 0 | |
| Family Offense-nonviolent | 8 | 0 | |
| Liquor Law Violation | 6 | 2 | |
| Peeping Tom | 0 | 0 | |
| Runaways | 0 | 1 | |
| Trespass | 3 | 3 | |
| All Other Offenses | 152 | 18 | |
| Total Group "B" | 197 | 27 | |

368

page 155

2016 Crime In Idaho

Agency 2016 Crime Report

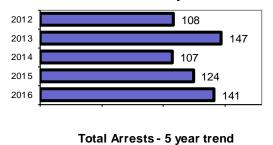
Gem County Sheriff

Population: 10,377 County:

Gem

| | | | Offenses | | Arrests | |
|---|--------|-------------------------|------------|-----------|---------|----------|
| | | Group "A" Offenses | # Reported | # Cleared | Adult | Juvenile |
| | | Murder | 0 | 0 | 0 | 0 |
| Offense Overview | | Negligent Manslaughter | 0 | 0 | 0 | 0 |
| Offense total | 141 | Rape | 3 | 3 | 1 | 0 |
| % change from 2015 | 13.7 | Robbery | 0 | 0 | 0 | 0 |
| # of cleared offenses | 120 | Aggravated Assault | 16 | 15 | 6 | 0 |
| Percent cleared | 85.1 | Burglary | 10 | 3 | 3 | 0 |
| | | Larceny | 19 | 15 | 2 | 0 |
| Group "A" Crime Rate | | Motor Vehicle Theft | 2 | 1 | 1 | 0 |
| per 100,000 population | 1358.8 | Arson | 2 | 2 | 2 | 0 |
| | | Simple Assault | 20 | 19 | 16 | 0 |
| Summary based reporting | ıg | Intimidation | 3 | 2 | 1 | 0 |
| crime rate per 100,000 | | Bribery | 0 | 0 | 0 | 0 |
| population is calculated | | Counterfeiting/Forgery | 1 | 1 | 1 | 0 |
| for other state crime | | Vandalism | 3 | 3 | 2 | 0 |
| comparisons only. | 501.1 | Drug/Narcotics | 25 | 23 | 14 | 0 |
| | | Drug Equipment | 29 | 27 | 14 | 0 |
| | | Embezzlement | 0 | 0 | 0 | 0 |
| | | Extortion/Blackmail | 0 | 0 | 0 | 0 |
| Arrest Overview | | Fraud | 2 | 0 | 0 | 0 |
| Arrest total | 208 | Gambling | 0 | 0 | 0 | 0 |
| % change from 2015 | 17.5 | Kidnapping | 0 | 0 | 0 | 0 |
| Adult arrest total | 204 | Pornography | 0 | 0 | 0 | 0 |
| Juvenile arrest total | 4 | Prostitution | 0 | 0 | 0 | 0 |
| | | Sodomy | 0 | 0 | 0 | 0 |
| Arrest Rate per | | Sexual Assault w/Object | 0 | 0 | 0 | 0 |
| 100,000 population | 2004.4 | Fondling | 1 | 1 | 1 | 0 |
| | | Incest | 0 | 0 | 0 | 0 |
| | | Statutory Rape | 0 | 0 | 0 | 0 |
| | | Stolen Property | 0 | 0 | 0 | 0 |
| | | Weapon Law Violation | 5 | 5 | 3 | 0 |
| | | Total Group "A" | 141 | 120 | 67 | 0 |

Total Offenses - 5 year trend



| | , , , , , , , , , , , , , , , , , , , |
|------|---------------------------------------|
| 2012 | 200 |
| 2013 | 232 |
| 2014 | 181 |
| 2015 | 177 |
| 2016 | 208 |
| | |

| | Arrests | | |
|---------------------------|---------|----------|--|
| Group "B" Arrests | Adult | Juvenile | |
| Bad Checks | 0 | 0 | |
| Curfew/Vagrancy | 0 | 0 | |
| Disorderly Conduct | 0 | 0 | |
| DUI | 26 | 1 | |
| Drunkenness | 0 | 0 | |
| Family Offense-nonviolent | 5 | 0 | |
| Liquor Law Violation | 6 | 0 | |
| Peeping Tom | 0 | 0 | |
| Runaways | 0 | 0 | |
| Trespass | 0 | 0 | |
| All Other Offenses | 100 | 3 | |
| Total Group "B" | 137 | 4 | |

Agency/County Information

page 156

Agency 2016 Crime Report

Gem County Total

Population: 16,994 County: Gem

| | | | Offe | nses | Arre | ests |
|--|--------|-------------------------|------------|-----------|-------|----------|
| | | Group "A" Offenses | # Reported | # Cleared | Adult | Juvenile |
| | | Murder | 0 | 0 | 0 | 0 |
| Offense Overview | | Negligent Manslaughter | 0 | 0 | 0 | 0 |
| Offense total | 509 | Rape | 3 | 3 | 1 | 0 |
| % change from 2015 | 4.5 | Robbery | 2 | 0 | 0 | 0 |
| # of cleared offenses | 370 | Aggravated Assault | 39 | 37 | 15 | 0 |
| Percent cleared | 72.7 | Burglary | 31 | 13 | 8 | 0 |
| | | Larceny | 94 | 49 | 9 | 1 |
| Group "A" Crime Rate | | Motor Vehicle Theft | 8 | 5 | 2 | 1 |
| per 100,000 population | 2995.2 | Arson | 6 | 2 | 2 | 0 |
| | | Simple Assault | 90 | 86 | 32 | 11 |
| Summary based reportir | ng | Intimidation | 4 | 3 | 1 | 0 |
| crime rate per 100,000 | | Bribery | 0 | 1 | 0 | 0 |
| population is calculated | | Counterfeiting/Forgery | 10 | 1 | 2 | 0 |
| for other state crime | | Vandalism | 40 | 13 | 3 | 0 |
| comparisons only. | 1076.9 | Drug/Narcotics | 68 | 63 | 29 | 8 |
| | | Drug Equipment | 79 | 71 | 19 | 2 |
| | | Embezzlement | 0 | 0 | 0 | 0 |
| | | Extortion/Blackmail | 0 | 0 | 0 | 0 |
| Arrest Overview | | Fraud | 5 | 1 | 0 | 0 |
| Arrest total | 517 | Gambling | 0 | 0 | 0 | 0 |
| % change from 2015 | -17.0 | Kidnapping | 1 | 0 | 0 | 0 |
| Adult arrest total | 463 | Pornography | 1 | 0 | 0 | 0 |
| Juvenile arrest total | 54 | Prostitution | 0 | 0 | 0 | 0 |
| | | Sodomy | 0 | 0 | 0 | 0 |
| Arrest Rate per | | Sexual Assault w/Object | 0 | 0 | 0 | 0 |
| 100,000 population | 3042.3 | Fondling | 17 | 12 | 1 | 0 |
| | | Incest | 0 | 0 | 0 | 0 |

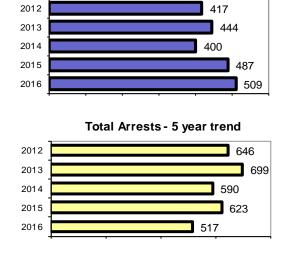
Statutory Rape

Stolen Property

Total Group "A"

Weapon Law Violation

Total Offenses - 5 year trend



| | Arrests | | |
|---------------------------|---------|----------|--|
| Group "B" Arrests | Adult | Juvenile | |
| Bad Checks | 0 | 0 | |
| Curfew/Vagrancy | 0 | 0 | |
| Disorderly Conduct | 10 | 2 | |
| DUI | 43 | 2 | |
| Drunkenness | 1 | 0 | |
| Family Offense-nonviolent | 13 | 0 | |
| Liquor Law Violation | 12 | 2 | |
| Peeping Tom | 0 | 0 | |
| Runaways | 0 | 1 | |
| Trespass | 3 | 3 | |
| All Other Offenses | 252 | 21 | |
| Total Group "B" | 334 | 31 | |

2 7

370

2

8

509

page 157

0

0

5

0