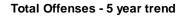
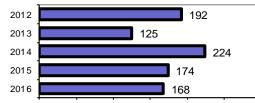
Gooding Police Department

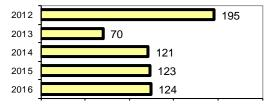
Population: 3,497 County: Gooding

| | | | Offenses | | Arre | ests |
|---|--------|-------------------------|------------|-----------|-------|----------|
| | | Group "A" Offenses | # Reported | # Cleared | Adult | Juvenile |
| | | Murder | 1 | 1 | 1 | 0 |
| Offense Overview | | Negligent Manslaughter | 0 | 0 | 0 | 0 |
| Offense total | 168 | Rape | 2 | 2 | 0 | 0 |
| % change from 2015 | -3.4 | Robbery | 0 | 0 | 0 | 0 |
| # of cleared offenses | 109 | Aggravated Assault | 0 | 0 | 0 | 0 |
| Percent cleared | 64.9 | Burglary | 16 | 5 | 2 | 0 |
| | | Larceny | 29 | 13 | 4 | 6 |
| Group "A" Crime Rate | | Motor Vehicle Theft | 9 | 7 | 6 | 0 |
| per 100,000 population | 4804.1 | Arson | 0 | 0 | 0 | 0 |
| | | Simple Assault | 27 | 22 | 11 | 4 |
| Summary based reporting | g | Intimidation | 0 | 0 | 0 | 0 |
| crime rate per 100,000 | | Bribery | 0 | 0 | 0 | 0 |
| population is calculated | | Counterfeiting/Forgery | 1 | 0 | 0 | 0 |
| for other state crime | | Vandalism | 21 | 5 | 0 | 0 |
| comparisons only. | 1630.0 | Drug/Narcotics | 21 | 21 | 12 | 3 |
| | | Drug Equipment | 16 | 16 | 1 | 0 |
| | | Embezzlement | 0 | 0 | 0 | 0 |
| | | Extortion/Blackmail | 0 | 0 | 0 | 0 |
| Arrest Overview | | Fraud | 14 | 10 | 1 | 0 |
| Arrest total | 124 | Gambling | 0 | 0 | 0 | 0 |
| % change from 2015 | 0.8 | Kidnapping | 0 | 0 | 0 | 0 |
| Adult arrest total | 102 | Pornography | 0 | 0 | 0 | 0 |
| Juvenile arrest total | 22 | Prostitution | 0 | 0 | 0 | 0 |
| | | Sodomy | 0 | 0 | 0 | 0 |
| Arrest Rate per | | Sexual Assault w/Object | 0 | 0 | 0 | 0 |
| 100,000 population | 3545.9 | Fondling | 5 | 2 | 1 | 0 |
| | | Incest | 0 | 0 | 0 | 0 |
| | | Statutory Rape | 0 | 0 | 0 | 0 |
| | | Stolen Property | 4 | 3 | 0 | 0 |
| | | Weapon Law Violation | 2 | 2 | 0 | 2 |
| | | Total Group "A" | 168 | 109 | 39 | 15 |





Total Arrests - 5 year trend

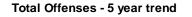


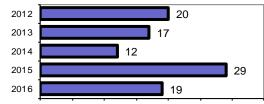
| | Arrests | | |
|---------------------------|---------|----------|--|
| Group "B" Arrests | Adult | Juvenile | |
| Bad Checks | 0 | 0 | |
| Curfew/Vagrancy | 0 | 0 | |
| Disorderly Conduct | 4 | 0 | |
| DUI | 12 | 0 | |
| Drunkenness | 0 | 0 | |
| Family Offense-nonviolent | 0 | 0 | |
| Liquor Law Violation | 0 | 0 | |
| Peeping Tom | 0 | 0 | |
| Runaways | 0 | 0 | |
| Trespass | 4 | 0 | |
| All Other Offenses | 43 | 7 | |
| Total Group "B" | 63 | 7 | |

Hagerman Police Department

Population: 866 County: Gooding

| | | | Offenses | | Arre | ests |
|---|--------|-------------------------|------------|-----------|-------|----------|
| | | Group "A" Offenses | # Reported | # Cleared | Adult | Juvenile |
| | | Murder | 0 | 0 | 0 | 0 |
| Offense Overview | | Negligent Manslaughter | 0 | 0 | 0 | 0 |
| Offense total | 19 | Rape | 0 | 0 | 0 | 0 |
| % change from 2015 | -34.5 | Robbery | 0 | 0 | 0 | 0 |
| # of cleared offenses | 1 | Aggravated Assault | 1 | 0 | 0 | 0 |
| Percent cleared | 5.3 | Burglary | 0 | 0 | 0 | 0 |
| | | Larceny | 7 | 0 | 0 | 0 |
| Group "A" Crime Rate | | Motor Vehicle Theft | 2 | 0 | 0 | 0 |
| per 100,000 population | 2194.0 | Arson | 0 | 0 | 0 | 0 |
| | | Simple Assault | 1 | 0 | 0 | 0 |
| Summary based reporting | ig | Intimidation | 0 | 0 | 0 | 0 |
| crime rate per 100,000 | | Bribery | 0 | 0 | 0 | 0 |
| population is calculated | | Counterfeiting/Forgery | 0 | 0 | 0 | 0 |
| for other state crime | | Vandalism | 3 | 0 | 0 | 0 |
| comparisons only. | 1154.7 | Drug/Narcotics | 4 | 1 | 1 | 0 |
| | | Drug Equipment | 1 | 0 | 0 | 0 |
| | | Embezzlement | 0 | 0 | 0 | 0 |
| | | Extortion/Blackmail | 0 | 0 | 0 | 0 |
| Arrest Overview | | Fraud | 0 | 0 | 0 | 0 |
| Arrest total | 1 | Gambling | 0 | 0 | 0 | 0 |
| % change from 2015 | 0.0 | Kidnapping | 0 | 0 | 0 | 0 |
| Adult arrest total | 1 | Pornography | 0 | 0 | 0 | 0 |
| Juvenile arrest total | 0 | Prostitution | 0 | 0 | 0 | 0 |
| | | Sodomy | 0 | 0 | 0 | 0 |
| Arrest Rate per | | Sexual Assault w/Object | 0 | 0 | 0 | 0 |
| 100,000 population | 115.5 | Fondling | 0 | 0 | 0 | 0 |
| | | Incest | 0 | 0 | 0 | 0 |
| | | Statutory Rape | 0 | 0 | 0 | 0 |
| | | Stolen Property | 0 | 0 | 0 | 0 |
| | | Weapon Law Violation | 0 | 0 | 0 | 0 |
| | | Total Group "A" | 19 | 1 | 1 | 0 |





Total Arrests - 5 year trend

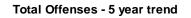


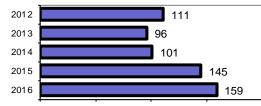
| | Arrests | | |
|---------------------------|---------|----------|--|
| Group "B" Arrests | Adult | Juvenile | |
| Bad Checks | 0 | 0 | |
| Curfew/Vagrancy | 0 | 0 | |
| Disorderly Conduct | 0 | 0 | |
| DUI | 0 | 0 | |
| Drunkenness | 0 | 0 | |
| Family Offense-nonviolent | 0 | 0 | |
| Liquor Law Violation | 0 | 0 | |
| Peeping Tom | 0 | 0 | |
| Runaways | 0 | 0 | |
| Trespass | 0 | 0 | |
| All Other Offenses | 0 | 0 | |
| Total Group "B" | 0 | 0 | |

Wendell Police Department

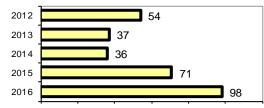
Population: 2,736 County: Gooding

| | | | Offe | nses | Arre | ests |
|---|--------|-------------------------|------------|-----------|-------|----------|
| | | Group "A" Offenses | # Reported | # Cleared | Adult | Juvenile |
| | | Murder | 0 | 0 | 0 | 0 |
| Offense Overview | | Negligent Manslaughter | 0 | 0 | 0 | 0 |
| Offense total | 159 | Rape | 0 | 0 | 0 | 0 |
| % change from 2015 | 9.7 | Robbery | 0 | 0 | 0 | 0 |
| # of cleared offenses | 77 | Aggravated Assault | 6 | 5 | 3 | 0 |
| Percent cleared | 48.4 | Burglary | 8 | 1 | 0 | 0 |
| | | Larceny | 14 | 1 | 0 | 0 |
| Group "A" Crime Rate | | Motor Vehicle Theft | 9 | 0 | 0 | 0 |
| per 100,000 population | 5811.4 | Arson | 0 | 0 | 0 | 0 |
| | | Simple Assault | 20 | 10 | 4 | 2 |
| Summary based reporting | ig | Intimidation | 1 | 0 | 0 | 0 |
| crime rate per 100,000 | | Bribery | 0 | 0 | 0 | 0 |
| population is calculated | | Counterfeiting/Forgery | 1 | 0 | 0 | 0 |
| for other state crime | | Vandalism | 13 | 1 | 0 | 0 |
| comparisons only. | 1352.3 | Drug/Narcotics | 45 | 33 | 22 | 3 |
| | | Drug Equipment | 30 | 24 | 10 | 0 |
| | | Embezzlement | 0 | 0 | 0 | 0 |
| | | Extortion/Blackmail | 0 | 0 | 0 | 0 |
| Arrest Overview | | Fraud | 6 | 0 | 0 | 0 |
| Arrest total | 98 | Gambling | 0 | 0 | 0 | 0 |
| % change from 2015 | 38.0 | Kidnapping | 0 | 0 | 0 | 0 |
| Adult arrest total | 88 | Pornography | 0 | 0 | 0 | 0 |
| Juvenile arrest total | 10 | Prostitution | 0 | 0 | 0 | 0 |
| | | Sodomy | 0 | 0 | 0 | 0 |
| Arrest Rate per | | Sexual Assault w/Object | 0 | 0 | 0 | 0 |
| 100,000 population | 3581.9 | Fondling | 0 | 0 | 0 | 0 |
| | | Incest | 0 | 0 | 0 | 0 |
| | | Statutory Rape | 0 | 0 | 0 | 0 |
| | | Stolen Property | 4 | 1 | 1 | 0 |
| | | Weapon Law Violation | 2 | 1 | 0 | 0 |
| | | Total Group "A" | 159 | 77 | 40 | 5 |





Total Arrests - 5 year trend

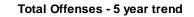


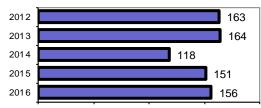
| | Arrests | | |
|---------------------------|---------|----------|--|
| Group "B" Arrests | Adult | Juvenile | |
| Bad Checks | 0 | 0 | |
| Curfew/Vagrancy | 0 | 0 | |
| Disorderly Conduct | 3 | 0 | |
| DUI | 20 | 1 | |
| Drunkenness | 0 | 0 | |
| Family Offense-nonviolent | 0 | 0 | |
| Liquor Law Violation | 0 | 0 | |
| Peeping Tom | 0 | 0 | |
| Runaways | 0 | 0 | |
| Trespass | 1 | 1 | |
| All Other Offenses | 24 | 3 | |
| Total Group "B" | 48 | 5 | |

Gooding County Sheriff

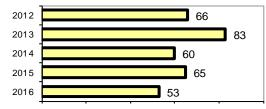
Population: 8,242 County: Gooding

| | | | Offenses | | Arrests | |
|---|--------|-------------------------|------------|-----------|---------|----------|
| | | Group "A" Offenses | # Reported | # Cleared | Adult | Juvenile |
| | | Murder | 0 | 0 | 0 | 0 |
| Offense Overview | | Negligent Manslaughter | 0 | 0 | 0 | 0 |
| Offense total | 156 | Rape | 1 | 1 | 0 | 0 |
| % change from 2015 | 3.3 | Robbery | 0 | 0 | 0 | 0 |
| # of cleared offenses | 54 | Aggravated Assault | 13 | 9 | 4 | 0 |
| Percent cleared | 34.6 | Burglary | 23 | 0 | 0 | 0 |
| | | Larceny | 32 | 4 | 3 | 0 |
| Group "A" Crime Rate | | Motor Vehicle Theft | 9 | 0 | 0 | 0 |
| per 100,000 population | 1892.7 | Arson | 0 | 0 | 0 | 0 |
| | | Simple Assault | 27 | 20 | 11 | 1 |
| Summary based reporting | ng | Intimidation | 0 | 0 | 0 | 0 |
| crime rate per 100,000 | | Bribery | 0 | 0 | 0 | 0 |
| population is calculated | | Counterfeiting/Forgery | 0 | 0 | 0 | 0 |
| for other state crime | | Vandalism | 6 | 0 | 0 | 0 |
| comparisons only. | 946.4 | Drug/Narcotics | 21 | 9 | 8 | 0 |
| | | Drug Equipment | 10 | 7 | 2 | 0 |
| | | Embezzlement | 0 | 0 | 0 | 0 |
| | | Extortion/Blackmail | 0 | 0 | 0 | 0 |
| Arrest Overview | | Fraud | 11 | 3 | 2 | 0 |
| Arrest total | 53 | Gambling | 0 | 0 | 0 | 0 |
| % change from 2015 | -18.5 | Kidnapping | 0 | 0 | 0 | 0 |
| Adult arrest total | 51 | Pornography | 0 | 0 | 0 | 0 |
| Juvenile arrest total | 2 | Prostitution | 0 | 0 | 0 | 0 |
| | | Sodomy | 0 | 0 | 0 | 0 |
| Arrest Rate per | | Sexual Assault w/Object | 0 | 0 | 0 | 0 |
| 100,000 population | 643.0 | Fondling | 2 | 1 | 0 | 0 |
| | | Incest | 0 | 0 | 0 | 0 |
| | | Statutory Rape | 0 | 0 | 0 | 0 |
| | | Stolen Property | 1 | 0 | 0 | 0 |
| | | Weapon Law Violation | 0 | 0 | 0 | 0 |
| | | Total Group "A" | 156 | 54 | 30 | 1 |





Total Arrests - 5 year trend



Agency/County Information

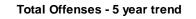
| | Arrests | | |
|---------------------------|---------|----------|--|
| Group "B" Arrests | Adult | Juvenile | |
| Bad Checks | 0 | 0 | |
| Curfew/Vagrancy | 0 | 0 | |
| Disorderly Conduct | 0 | 0 | |
| DUI | 7 | 0 | |
| Drunkenness | 0 | 0 | |
| Family Offense-nonviolent | 0 | 0 | |
| Liquor Law Violation | 2 | 0 | |
| Peeping Tom | 0 | 0 | |
| Runaways | 0 | 0 | |
| Trespass | 0 | 0 | |
| All Other Offenses | 12 | 1 | |
| Total Group "B" | 21 | 1 | |

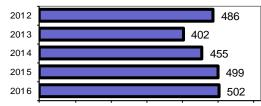
page 161

Gooding County Total

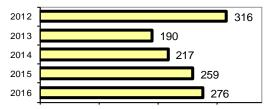
| Population: | 15,341 |
|-------------|---------|
| County: | Gooding |

| | | | Offenses | | Arrests | |
|---|--------|-------------------------|------------|-----------|---------|----------|
| | | Group "A" Offenses | # Reported | # Cleared | Adult | Juvenile |
| | | Murder | 1 | 1 | 1 | 0 |
| Offense Overview | | Negligent Manslaughter | 0 | 0 | 0 | 0 |
| Offense total | 502 | Rape | 3 | 3 | 0 | 0 |
| % change from 2015 | 0.6 | Robbery | 0 | 0 | 0 | 0 |
| # of cleared offenses | 241 | Aggravated Assault | 20 | 14 | 7 | 0 |
| Percent cleared | 48.0 | Burglary | 47 | 6 | 2 | 0 |
| | | Larceny | 82 | 18 | 7 | 6 |
| Group "A" Crime Rate | | Motor Vehicle Theft | 29 | 7 | 6 | 0 |
| per 100,000 population | 3272.3 | Arson | 0 | 0 | 0 | 0 |
| | | Simple Assault | 75 | 52 | 26 | 7 |
| Summary based reporting | ig | Intimidation | 1 | 0 | 0 | 0 |
| crime rate per 100,000 | | Bribery | 0 | 0 | 0 | 0 |
| population is calculated | | Counterfeiting/Forgery | 2 | 0 | 0 | 0 |
| for other state crime | | Vandalism | 43 | 6 | 0 | 0 |
| comparisons only. | 1186.4 | Drug/Narcotics | 91 | 64 | 43 | 6 |
| | | Drug Equipment | 57 | 47 | 13 | 0 |
| | | Embezzlement | 0 | 0 | 0 | 0 |
| | | Extortion/Blackmail | 0 | 0 | 0 | 0 |
| Arrest Overview | | Fraud | 31 | 13 | 3 | 0 |
| Arrest total | 276 | Gambling | 0 | 0 | 0 | 0 |
| % change from 2015 | 6.6 | Kidnapping | 0 | 0 | 0 | 0 |
| Adult arrest total | 242 | Pornography | 0 | 0 | 0 | 0 |
| Juvenile arrest total | 34 | Prostitution | 0 | 0 | 0 | 0 |
| | | Sodomy | 0 | 0 | 0 | 0 |
| Arrest Rate per | | Sexual Assault w/Object | 0 | 0 | 0 | 0 |
| 100,000 population | 1799.1 | Fondling | 7 | 3 | 1 | 0 |
| | | Incest | 0 | 0 | 0 | 0 |
| | | Statutory Rape | 0 | 0 | 0 | 0 |
| | | Stolen Property | 9 | 4 | 1 | 0 |
| | | Weapon Law Violation | 4 | 3 | 0 | 2 |
| | | Total Group "A" | 502 | 241 | 110 | 21 |





Total Arrests - 5 year trend



| | Arrests | | |
|---------------------------|---------|----------|--|
| Group "B" Arrests | Adult | Juvenile | |
| Bad Checks | 0 | 0 | |
| Curfew/Vagrancy | 0 | 0 | |
| Disorderly Conduct | 7 | 0 | |
| DUI | 39 | 1 | |
| Drunkenness | 0 | 0 | |
| Family Offense-nonviolent | 0 | 0 | |
| Liquor Law Violation | 2 | 0 | |
| Peeping Tom | 0 | 0 | |
| Runaways | 0 | 0 | |
| Trespass | 5 | 1 | |
| All Other Offenses | 79 | 11 | |
| Total Group "B" | 132 | 13 | |