## Agency 2016 Crime Report

## Idaho State Police Total

### Offense Overview

<ul> <li>Offense total</li> </ul>	3,560
<ul><li>% change from 2015</li></ul>	39.6
<ul><li># of cleared offenses</li></ul>	3,232
<ul> <li>Percent cleared</li> </ul>	90.8

### **Arrest Overview**

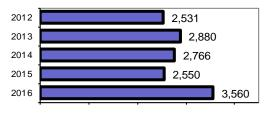
<ul> <li>Arrest total</li> </ul>	3,974
<ul><li>% change from 2015</li></ul>	25.0
<ul> <li>Adult arrest total</li> </ul>	3,844
<ul> <li>Juvenile arrest total</li> </ul>	130

Patrol, Investigations, and Alcohol Beverage Control units of the Idaho State Police only report those incidents where they are designated as the primary investigating agency.

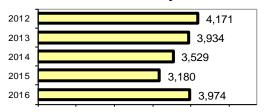
A major volume of reportable incidents involving the Idaho State Police is generated by assisting other law enforcement agencies. When an agency assists another agency, those incidents are reported by the originating jurisdiction where the crime occurred, unless the entire case is referred.

	Offenses		Arrests	
Group "A" Offenses	# Reported # Cleared		Adult	Juvenile
Murder	4	0	0	0
Negligent Manslaughter	1	0	0	0
Rape	1	0	0	0
Robbery	0	0	0	0
Aggravated Assault	9	7	7	0
Burglary	2	1	0	2
Larceny	5	2	3	0
Motor Vehicle Theft	1	0	1	0
Arson	0	0	0	0
Simple Assault	15	12	10	1
Intimidation	4	2	3	0
Bribery	1	0	0	0
Counterfeiting/Forgery	2	1	3	0
Vandalism	4	1	3	0
Drug/Narcotics	1,719	1,537	1,583	49
Drug Equipment	1,737	1,631	292	24
Embezzlement	1	0	0	0
Extortion/Blackmail	0	0	0	0
Fraud	1	0	1	0
Gambling	0	0	0	0
Kidnapping	1	0	0	0
Pornography	1	0	0	0
Prostitution	0	0	0	0
Sodomy	0	0	0	0
Sexual Assault w/Object	0	0	0	0
Fondling	8	2	0	0
Incest	0	0	0	0
Statutory Rape	0	0	0	0
Stolen Property	20	20	15	3
Weapon Law Violation	23	16	15	0
Total Group "A"	3,560	3,232	1,936	79

### Total Offenses - 5 year trend



### Total Arrests - 5 year trend



	Arrests		
Group "B" Arrests	Adult	Juvenile	
Bad Checks	0	0	
Curfew/Vagrancy	0	0	
Disorderly Conduct	0	0	
DUI	1,305	11	
Drunkenness	1	0	
Family Offense-nonviolent	0	0	
Liquor Law Violation	86	12	
Peeping Tom	0	0	
Runaways	0	0	
Trespass	1	0	
All Other Offenses	515	28	
Total Group "B"	1,908	51	

Agency/County Information page 231 2016 Crime In Idaho

# Agency 2016 Crime Report

## Statewide Total

Population: 1,689,968

_				_			
П	ttt0	ns	•	$\alpha$	10	r\/i	A

<ul> <li>Offense total</li> </ul>	85,089
<ul><li>% change from 2014</li></ul>	5.4
<ul><li># of cleared offenses</li></ul>	42,399
<ul> <li>Percent cleared</li> </ul>	49.8

- Group "A" Crime Rate per 100,000 population 5034.9
- Summary based reporting crime rate per 100,000 population is calculated for other state crime comparisons only.

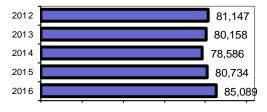
#### **Arrest Overview**

<ul> <li>Arrest total</li> </ul>	59,522
<ul><li>% change from 2014</li></ul>	-2.3
<ul> <li>Adult arrest total</li> </ul>	51,587
<ul> <li>Juvenile arrest total</li> </ul>	7,935

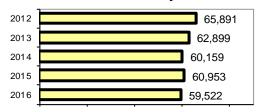
Arrest Rate per 100,000 population 3522.1

	Offenses		Arrests	
Group "A" Offenses	# Reported	# Cleared	Adult	Juvenile
Murder	47	27	27	0
Negligent Manslaughter	7	1	1	0
Rape	527	234	84	22
Robbery	212	97	82	10
Aggravated Assault	2,926	2,155	1,238	108
Burglary	6,071	1,014	745	185
Larceny	21,506	5,388	3,703	1,076
Motor Vehicle Theft	2,090	459	154	71
Arson	192	52	25	23
Simple Assault	11,559	8,698	3,929	759
Intimidation	1,435	767	274	53
Bribery	4	4	0	0
Counterfeiting/Forgery	938	217	134	1
Vandalism	8,148	1,628	572	320
Drug/Narcotics	11,302	9,876	8,599	962
Drug Equipment	10,262	9,256	2,679	334
Embezzlement	137	72	49	5
Extortion/Blackmail	101	17	10	1
Fraud	4,459	634	250	38
Gambling	2	1	0	0
Kidnapping	190	120	50	3
Pornography	196	78	30	20
Prostitution	30	21	20	0
Sodomy	110	55	12	9
Sexual Assault w/Object	80	37	13	5
Fondling	853	392	133	54
Incest	19	10	4	3
Statutory Rape	123	54	26	6
Stolen Property	580	347	234	39
Weapon Law Violation	983	688	261	108
Total Group "A"	85,089	42,399	23,338	4,215

### Total Offenses - 5 year trend



### Total Arrests - 5 year trend



	Arrests		
Group "B" Arrests	Adult	Juvenile	
Bad Checks	45	0	
Curfew/Vagrancy	10	81	
Disorderly Conduct	1,385	273	
DUI	7,251	69	
Drunkenness	240	31	
Family Offense-nonviolent	812	58	
Liquor Law Violation	1,131	410	
Peeping Tom	4	0	
Runaways	0	1,187	
Trespass	811	69	
All Other Offenses	16,560	1,542	
Total Group "B"	28,249	3,720	