Agency 2016 Crime Report

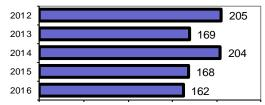
Rigby Police Department

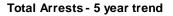
Population: County: Jefferson

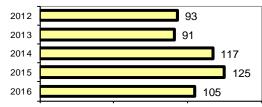
4.040

Offenses Arrests Group "A" Offenses # Reported # Cleared Adult Juvenile Murder **Offense Overview** Negligent Manslaughter Offense total Rape • % change from 2015 -3.6 Robbery • # of cleared offenses Aggravated Assault Percent cleared 36.4 Burglary Larceny • Group "A" Crime Rate Motor Vehicle Theft per 100,000 population 4009.9 Arson Simple Assault Summary based reporting Intimidation crime rate per 100,000 Bribery population is calculated Counterfeiting/Forgery Vandalism for other state crime 1509.9 Drug/Narcotics comparisons only. Drug Equipment Embezzlement Extortion/Blackmail Fraud **Arrest Overview** Gambling Arrest total • % change from 2015 -16.0 Kidnapping Adult arrest total Pornography • Juvenile arrest total Prostitution Sodomy Arrest Rate per Sexual Assault w/Object 100,000 population 2599.0 Fondling Incest Statutory Rape Stolen Property Weapon Law Violation Total Group "A"

Total Offenses - 5 year trend







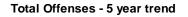
| | Arrests | | |
|---------------------------|----------------|----|--|
| Group "B" Arrests | Adult Juvenile | | |
| Bad Checks | 0 | 0 | |
| Curfew/Vagrancy | 0 | 0 | |
| Disorderly Conduct | 4 | 3 | |
| DUI | 15 | 0 | |
| Drunkenness | 0 | 0 | |
| Family Offense-nonviolent | 0 | 0 | |
| Liquor Law Violation | 0 | 0 | |
| Peeping Tom | 0 | 0 | |
| Runaways | 0 | 0 | |
| Trespass | 2 | 0 | |
| All Other Offenses | 37 | 15 | |
| Total Group "B" | 58 | 18 | |

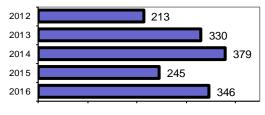
Agency 2016 Crime Report

Jefferson County Sheriff

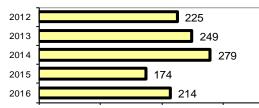
Population: 23,480 County: Jefferson

| | | | Offenses | | Arrests | |
|---|--------|-------------------------|----------------------|-----|---------|----------|
| | | Group "A" Offenses | # Reported # Cleared | | Adult | Juvenile |
| | | Murder | 0 | 0 | 0 | 0 |
| Offense Overview | | Negligent Manslaughter | 0 | 0 | 0 | 0 |
| Offense total | 346 | Rape | 3 | 3 | 1 | 0 |
| % change from 2015 | 41.2 | Robbery | 0 | 0 | 0 | 0 |
| # of cleared offenses | 141 | Aggravated Assault | 14 | 12 | 6 | 1 |
| Percent cleared | 40.8 | Burglary | 32 | 7 | 6 | 3 |
| | | Larceny | 84 | 11 | 3 | 6 |
| Group "A" Crime Rate | | Motor Vehicle Theft | 5 | 1 | 0 | 0 |
| per 100,000 population | 1473.6 | Arson | 0 | 0 | 0 | 0 |
| | | Simple Assault | 39 | 27 | 19 | 4 |
| Summary based reporting | ig | Intimidation | 21 | 6 | 1 | 0 |
| crime rate per 100,000 | | Bribery | 0 | 0 | 0 | 0 |
| population is calculated | | Counterfeiting/Forgery | 0 | 0 | 0 | 0 |
| for other state crime | | Vandalism | 52 | 9 | 3 | 1 |
| comparisons only. | 587.7 | Drug/Narcotics | 33 | 27 | 22 | 7 |
| | | Drug Equipment | 24 | 22 | 1 | 2 |
| | | Embezzlement | 0 | 0 | 0 | 0 |
| | | Extortion/Blackmail | 0 | 0 | 0 | 0 |
| Arrest Overview | | Fraud | 20 | 1 | 0 | 0 |
| Arrest total | 214 | Gambling | 0 | 0 | 0 | 0 |
| % change from 2015 | 23.0 | Kidnapping | 0 | 0 | 0 | 0 |
| Adult arrest total | 161 | Pornography | 0 | 0 | 0 | 0 |
| Juvenile arrest total | 53 | Prostitution | 0 | 0 | 0 | 0 |
| | | Sodomy | 0 | 0 | 0 | 0 |
| Arrest Rate per | | Sexual Assault w/Object | 0 | 0 | 0 | 0 |
| 100,000 population | 911.4 | Fondling | 8 | 7 | 2 | 1 |
| | | Incest | 0 | 0 | 0 | 0 |
| | | Statutory Rape | 0 | 0 | 0 | 0 |
| | | Stolen Property | 1 | 1 | 0 | 0 |
| | | Weapon Law Violation | 10 | 7 | 5 | 1 |
| | | Total Group "A" | 346 | 141 | 69 | 26 |





Total Arrests - 5 year trend



| | Arrests | | |
|---------------------------|----------------|----|--|
| Group "B" Arrests | Adult Juvenile | | |
| Bad Checks | 0 | 0 | |
| Curfew/Vagrancy | 0 | 0 | |
| Disorderly Conduct | 8 | 13 | |
| DUI | 32 | 0 | |
| Drunkenness | 0 | 0 | |
| Family Offense-nonviolent | 0 | 0 | |
| Liquor Law Violation | 7 | 3 | |
| Peeping Tom | 0 | 0 | |
| Runaways | 0 | 0 | |
| Trespass | 0 | 3 | |
| All Other Offenses | 45 | 8 | |
| Total Group "B" | 92 | 27 | |

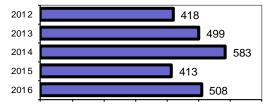
Agency 2016 Crime Report

Jefferson County Total

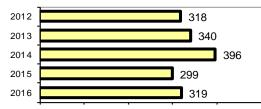
Population: 27,520 County: Jefferson

| | | | Offenses | | Arrests | |
|---|--------|-------------------------|----------------------|-----|---------|----------|
| | | Group "A" Offenses | # Reported # Cleared | | Adult | Juvenile |
| | | Murder | 0 | 0 | 0 | 0 |
| Offense Overview | | Negligent Manslaughter | 0 | 0 | 0 | 0 |
| Offense total | 508 | Rape | 4 | 3 | 1 | 0 |
| % change from 2015 | 23.0 | Robbery | 0 | 0 | 0 | 0 |
| # of cleared offenses | 200 | Aggravated Assault | 17 | 14 | 6 | 2 |
| Percent cleared | 39.4 | Burglary | 38 | 10 | 8 | 5 |
| | | Larceny | 132 | 24 | 11 | 6 |
| Group "A" Crime Rate | | Motor Vehicle Theft | 8 | 1 | 0 | 0 |
| per 100,000 population | 1845.9 | Arson | 0 | 0 | 0 | 0 |
| | | Simple Assault | 58 | 44 | 22 | 8 |
| Summary based reporting | ig | Intimidation | 26 | 8 | 2 | 0 |
| crime rate per 100,000 | | Bribery | 0 | 0 | 0 | 0 |
| population is calculated | | Counterfeiting/Forgery | 0 | 0 | 0 | 0 |
| for other state crime | | Vandalism | 77 | 12 | 4 | 1 |
| comparisons only. | 723.1 | Drug/Narcotics | 41 | 33 | 26 | 7 |
| | | Drug Equipment | 37 | 32 | 2 | 2 |
| | | Embezzlement | 0 | 0 | 0 | 0 |
| | | Extortion/Blackmail | 1 | 0 | 0 | 0 |
| Arrest Overview | | Fraud | 45 | 3 | 2 | 0 |
| Arrest total | 319 | Gambling | 0 | 0 | 0 | 0 |
| % change from 2015 | 6.7 | Kidnapping | 0 | 0 | 0 | 0 |
| Adult arrest total | 241 | Pornography | 0 | 0 | 0 | 0 |
| Juvenile arrest total | 78 | Prostitution | 0 | 0 | 0 | 0 |
| | | Sodomy | 0 | 0 | 0 | 0 |
| Arrest Rate per | | Sexual Assault w/Object | 0 | 0 | 0 | 0 |
| 100,000 population | 1159.2 | Fondling | 8 | 7 | 2 | 1 |
| | | Incest | 0 | 0 | 0 | 0 |
| | | Statutory Rape | 0 | 0 | 0 | 0 |
| | | Stolen Property | 1 | 1 | 0 | 0 |
| | | Weapon Law Violation | 15 | 8 | 5 | 1 |
| | | Total Group "A" | 508 | 200 | 91 | 33 |

Total Offenses - 5 year trend



Total Arrests - 5 year trend



Agency/County Information

| | Arrests | | |
|---------------------------|----------------|----|--|
| Group "B" Arrests | Adult Juvenile | | |
| Bad Checks | 0 | 0 | |
| Curfew/Vagrancy | 0 | 0 | |
| Disorderly Conduct | 12 | 16 | |
| DUI | 47 | 0 | |
| Drunkenness | 0 | 0 | |
| Family Offense-nonviolent | 0 | 0 | |
| Liquor Law Violation | 7 | 3 | |
| Peeping Tom | 0 | 0 | |
| Runaways | 0 | 0 | |
| Trespass | 2 | 3 | |
| All Other Offenses | 82 | 23 | |
| Total Group "B" | 150 | 45 | |