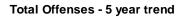
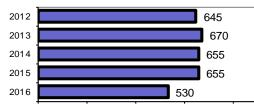
Agency 2016 Crime Report

Jerome Police Department

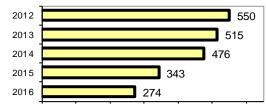
Population: 11,234 County: Jerome

			Offenses		Arrests	
		Group "A" Offenses	# Reported	# Cleared	Adult	Juvenile
		Murder	0	0	0	0
Offense Overview		Negligent Manslaughter	0	0	0	0
 Offense total 	530	Rape	8	4	1	0
 % change from 2015 	-19.1	Robbery	6	3	3	0
 # of cleared offenses 	229	Aggravated Assault	27	22	14	0
 Percent cleared 	43.2	Burglary	46	8	15	0
		Larceny	157	51	42	9
 Group "A" Crime Rate 		Motor Vehicle Theft	18	7	2	2
per 100,000 population	4717.8	Arson	1	0	0	0
		Simple Assault	71	60	25	9
 Summary based reporting 	g	Intimidation	11	6	4	1
crime rate per 100,000		Bribery	0	0	0	0
population is calculated		Counterfeiting/Forgery	3	0	0	0
for other state crime		Vandalism	89	13	7	2
comparisons only.	2341.1	Drug/Narcotics	23	22	15	3
		Drug Equipment	18	18	5	0
		Embezzlement	2	1	0	0
		Extortion/Blackmail	0	0	1	0
Arrest Overview		Fraud	24	2	0	0
 Arrest total 	274	Gambling	0	0	0	0
 % change from 2015 	-20.1	Kidnapping	4	1	0	0
 Adult arrest total 	215	Pornography	2	2	0	1
 Juvenile arrest total 	59	Prostitution	0	0	0	0
		Sodomy	2	1	0	0
 Arrest Rate per 		Sexual Assault w/Object	0	0	0	0
100,000 population	2439.0	Fondling	7	0	1	0
		Incest	0	0	0	0
		Statutory Rape	1	1	0	0
		Stolen Property	2	2	4	0
		Weapon Law Violation	8	5	2	1
		Total Group "A"	530	229	141	28





Total Arrests - 5 year trend



Agency/County Information

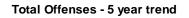
	Arrests		
Group "B" Arrests	Adult	Juvenile	
Bad Checks	0	0	
Curfew/Vagrancy	0	0	
Disorderly Conduct	10	4	
DUI	20	0	
Drunkenness	1	0	
Family Offense-nonviolent	16	6	
Liquor Law Violation	6	7	
Peeping Tom	0	0	
Runaways	0	14	
Trespass	1	0	
All Other Offenses	20	0	
Total Group "B"	74	31	

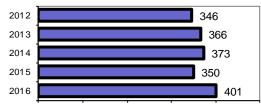
Agency 2016 Crime Report

Jerome County Sheriff

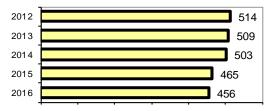
Population: 11,794 County: Jerome

			Offenses		Arrests	
		Group "A" Offenses	# Reported # Cleared		Adult	Juvenile
		Murder	0	0	0	0
Offense Overview		Negligent Manslaughter	0	0	0	0
 Offense total 	401	Rape	2	1	0	0
 % change from 2015 	14.6	Robbery	0	0	0	0
 # of cleared offenses 	197	Aggravated Assault	31	26	13	1
 Percent cleared 	49.1	Burglary	55	4	4	0
		Larceny	50	8	4	0
 Group "A" Crime Rate 		Motor Vehicle Theft	14	0	0	0
per 100,000 population	3400.0	Arson	2	1	1	0
		Simple Assault	58	37	27	0
 Summary based reporting 	ig	Intimidation	0	0	0	0
crime rate per 100,000		Bribery	0	0	0	0
population is calculated		Counterfeiting/Forgery	2	0	0	0
for other state crime		Vandalism	34	9	5	0
comparisons only.	1305.7	Drug/Narcotics	59	51	39	6
		Drug Equipment	59	50	14	1
		Embezzlement	0	0	0	0
		Extortion/Blackmail	0	0	0	0
Arrest Overview		Fraud	13	0	0	0
 Arrest total 	456	Gambling	0	0	0	0
 % change from 2015 	-1.9	Kidnapping	2	2	2	0
 Adult arrest total 	430	Pornography	0	0	0	0
 Juvenile arrest total 	26	Prostitution	0	0	0	0
		Sodomy	0	0	0	0
 Arrest Rate per 		Sexual Assault w/Object		0	0	0
100,000 population	3866.4	Fondling	8	5	2	0
		Incest	0	0	0	0
		Statutory Rape	0	0	0	0
		Stolen Property	9	0	0	0
		Weapon Law Violation	3	3	2	0
		Total Group "A"	401	197	113	8





Total Arrests - 5 year trend



Agency/County Information

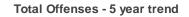
	Arrests		
Group "B" Arrests	Adult	Juvenile	
Bad Checks	0	0	
Curfew/Vagrancy	1	0	
Disorderly Conduct	8	0	
DUI	37	0	
Drunkenness	1	0	
Family Offense-nonviolent	0	0	
Liquor Law Violation	7	1	
Peeping Tom	0	0	
Runaways	0	1	
Trespass	3	0	
All Other Offenses	260	16	
Total Group "B"	317	18	


Agency 2016 Crime Report

Jerome County Total

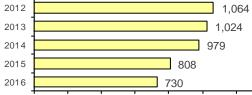
Population:	23,028
County:	Jerome

			Offenses		Arrests	
		Group "A" Offenses	# Reported	# Cleared	Adult	Juvenile
		Murder	0	0	0	0
Offense Overview		Negligent Manslaughter	0	0	0	0
 Offense total 	931	Rape	10	5	1	0
 % change from 2015 	-7.4	Robbery	6	3	3	0
 # of cleared offenses 	426	Aggravated Assault	58	48	27	1
 Percent cleared 	45.8	Burglary	101	12	19	0
		Larceny	207	59	46	9
 Group "A" Crime Rate 		Motor Vehicle Theft	32	7	2	2
per 100,000 population	4042.9	Arson	3	1	1	0
		Simple Assault	129	97	52	9
 Summary based reporting 	ig	Intimidation	11	6	4	1
crime rate per 100,000		Bribery	0	0	0	0
population is calculated		Counterfeiting/Forgery	5	0	0	0
for other state crime		Vandalism	123	22	12	2
comparisons only.	1810.8	Drug/Narcotics	82	73	54	9
		Drug Equipment	77	68	19	1
		Embezzlement	2	1	0	0
		Extortion/Blackmail	0	0	1	0
Arrest Overview		Fraud	37	2	0	0
 Arrest total 	730	Gambling	0	0	0	0
 % change from 2015 	-9.7	Kidnapping	6	3	2	0
 Adult arrest total 	645	Pornography	2	2	0	1
 Juvenile arrest total 	85	Prostitution	0	0	0	0
		Sodomy	2	1	0	0
 Arrest Rate per 		Sexual Assault w/Object	0	0	0	0
100,000 population	3170.1	Fondling	15	5	3	0
		Incest	0	0	0	0
		Statutory Rape	1	1	0	0
		Stolen Property	11	2	4	0
		Weapon Law Violation	11	8	4	1
		Total Group "A"	931	426	254	36









	Arrests		
Group "B" Arrests	Adult	Juvenile	
Bad Checks	0	0	
Curfew/Vagrancy	1	0	
Disorderly Conduct	18	4	
DUI	57	0	
Drunkenness	2	0	
Family Offense-nonviolent	16	6	
Liquor Law Violation	13	8	
Peeping Tom	0	0	
Runaways	0	15	
Trespass	4	0	
All Other Offenses	280	16	
Total Group "B"	391	49	

Agency/County Information