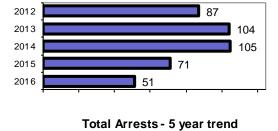
# Agency 2016 Crime Report

# Salmon Police Department

Population: 3,019 County: Lemhi

			Offe	nses	Arre	ests
		Group "A" Offenses	# Reported	# Cleared	Adult	Juvenile
		Murder	0	0	0	0
Offense Overview		Negligent Manslaughter	0	0	0	0
<ul> <li>Offense total</li> </ul>	51	Rape	0	0	0	0
<ul><li>% change from 2015</li></ul>	-28.2	Robbery	0	0	0	0
<ul><li># of cleared offenses</li></ul>	27	Aggravated Assault	0	0	0	0
<ul> <li>Percent cleared</li> </ul>	52.9	Burglary	5	4	1	2
		Larceny	7	1	1	0
<ul> <li>Group "A" Crime Rate</li> </ul>		Motor Vehicle Theft	0	0	0	0
per 100,000 population	1689.3	Arson	0	0	0	0
		Simple Assault	5	1	1	0
<ul> <li>Summary based reporting</li> </ul>	ng	Intimidation	6	4	4	0
crime rate per 100,000		Bribery	0	0	0	0
population is calculated		Counterfeiting/Forgery	0	0	0	0
for other state crime		Vandalism	8	1	1	0
comparisons only.	397.5	Drug/Narcotics	13	11	15	0
		Drug Equipment	5	4	2	1
		Embezzlement	0	0	0	0
		Extortion/Blackmail	0	0	0	0
Arrest Overview		Fraud	1	0	0	0
<ul> <li>Arrest total</li> </ul>	33	Gambling	0	0	0	0
<ul><li>% change from 2015</li></ul>	-29.8	Kidnapping	0	0	0	0
<ul> <li>Adult arrest total</li> </ul>	30	Pornography	0	0	0	0
<ul> <li>Juvenile arrest total</li> </ul>	3	Prostitution	0	0	0	0
		Sodomy	0	0	0	0
<ul> <li>Arrest Rate per</li> </ul>		Sexual Assault w/Object	0	0	0	0
100,000 population	1093.1	Fondling	0	0	0	0
		Incest	0	0	0	0
		Statutory Rape	0	0	0	0
		Stolen Property	0	0	0	0
		Weapon Law Violation	1	1	0	0
		Total Group "A"	51	27	25	3

## Total Offenses - 5 year trend



2012	75
2013	113
2014	76
2015	47
2016	33

	Arrests	
Group "B" Arrests	Adult	Juvenile
Bad Checks	0	0
Curfew/Vagrancy	0	0
Disorderly Conduct	0	0
DUI	4	0
Drunkenness	0	0
Family Offense-nonviolent	1	0
Liquor Law Violation	0	0
Peeping Tom	0	0
Runaways	0	0
Trespass	0	0
All Other Offenses	0	0
Total Group "B"	5	0

Agency/County Information

page 182

2016 Crime In Idaho

## Agency 2016 Crime Report

## Lemhi County Sheriff

Population: County:

4,720 Lemhi

Offense Overview	
<ul> <li>Offense total</li> </ul>	

78 • % change from 2015 21.9 • # of cleared offenses 37 Percent cleared 47.4

• Group "A" Crime Rate per 100,000 population 1652.5

• Summary based reporting crime rate per 100,000 population is calculated for other state crime comparisons only. 762.7

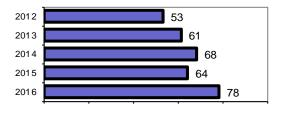
#### **Arrest Overview**

Arrest total	50
<ul><li>% change from 2015</li></ul>	-21.9
<ul> <li>Adult arrest total</li> </ul>	45
<ul> <li>Juvenile arrest total</li> </ul>	5

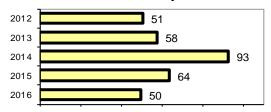
• Arrest Rate per 100,000 population 1059.3

	Offenses		Arrests	
Group "A" Offenses	# Reported	# Cleared	Adult	Juvenile
Murder	1	1	1	0
Negligent Manslaughter	0	0	0	0
Rape	0	0	0	0
Robbery	1	0	0	0
Aggravated Assault	5	4	3	0
Burglary	15	2	2	0
Larceny	10	0	0	0
Motor Vehicle Theft	4	2	0	1
Arson	0	0	0	0
Simple Assault	8	6	3	1
Intimidation	2	0	0	0
Bribery	0	0	0	0
Counterfeiting/Forgery	0	0	0	0
Vandalism	3	0	0	0
Drug/Narcotics	12	11	9	2
Drug Equipment	12	10	1	0
Embezzlement	0	0	0	0
Extortion/Blackmail	1	0	0	0
Fraud	3	0	0	0
Gambling	0	0	0	0
Kidnapping	0	0	0	0
Pornography	0	0	0	0
Prostitution	0	0	0	0
Sodomy	0	0	0	0
Sexual Assault w/Object	0	0	0	0
Fondling	0	0	0	0
Incest	0	0	0	0
Statutory Rape	0	0	0	0
Stolen Property	0	0	0	0
Weapon Law Violation	1	1	0	0
Total Group "A"	78	37	19	4

## Total Offenses - 5 year trend



#### Total Arrests - 5 year trend



	Arrests	
Group "B" Arrests	Adult	Juvenile
Bad Checks	0	0
Curfew/Vagrancy	0	0
Disorderly Conduct	0	0
DUI	26	0
Drunkenness	0	0
Family Offense-nonviolent	0	1
Liquor Law Violation	0	0
Peeping Tom	0	0
Runaways	0	0
Trespass	0	0
All Other Offenses	0	0
Total Group "B"	26	1

## Agency 2016 Crime Report

## Lemhi County Total

Population: 7,739 County: Lemhi

Offense Overview    Offense total    % change from 2015    # of cleared offenses    Percent cleared	129 -4.4 64 49.6
Group "A" Crime Rate per 100,000 population	1666.9
<ul> <li>Summary based reporting crime rate per 100,000 population is calculated for other state crime</li> </ul>	g

49.6	
1666.9	
ng	
620.2	

#### **Arrest Overview**

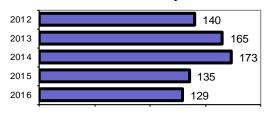
comparisons only.

83	Arrest total
25.2	<ul><li>% change from 2015</li></ul>
75	<ul> <li>Adult arrest total</li> </ul>
8	<ul> <li>Juvenile arrest total</li> </ul>

Arrest Rate per 100,000 population 1072.5

	Offenses		Arre	Arrests	
Group "A" Offenses	# Reported	# Cleared	Adult	Juvenile	
Murder	1	1	1	0	
Negligent Manslaughter	0	0	0	0	
Rape	0	0	0	0	
Robbery	1	0	0	0	
Aggravated Assault	5	4	3	0	
Burglary	20	6	3	2	
Larceny	17	1	1	0	
Motor Vehicle Theft	4	2	0	1	
Arson	0	0	0	0	
Simple Assault	13	7	4	1	
Intimidation	8	4	4	0	
Bribery	0	0	0	0	
Counterfeiting/Forgery	0	0	0	0	
Vandalism	11	1	1	0	
Drug/Narcotics	25	22	24	2	
Drug Equipment	17	14	3	1	
Embezzlement	0	0	0	0	
Extortion/Blackmail	1	0	0	0	
Fraud	4	0	0	0	
Gambling	0	0	0	0	
Kidnapping	0	0	0	0	
Pornography	0	0	0	0	
Prostitution	0	0	0	0	
Sodomy	0	0	0	0	
Sexual Assault w/Object	0	0	0	0	
Fondling	0	0	0	0	
Incest	0	0	0	0	
Statutory Rape	0	0	0	0	
Stolen Property	0	0	0	0	
Weapon Law Violation	2	2	0	0	
Total Group "A"	129	64	44	7	

## Total Offenses -5 year trend



# Total Arrests - 5 year trend 2012 2013 2014 2015 2016 83

	Arrests	
Group "B" Arrests	Adult	Juvenile
Bad Checks	0	0
Curfew/Vagrancy	0	0
Disorderly Conduct	0	0
DUI	30	0
Drunkenness	0	0
Family Offense-nonviolent	1	1
Liquor Law Violation	0	0
Peeping Tom	0	0
Runaways	0	0
Trespass	0	0
All Other Offenses	0	0
Total Group "B"	31	1

Agency/County Information

page 184