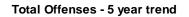
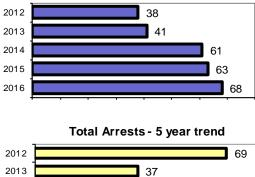
Agency 2016 Crime Report

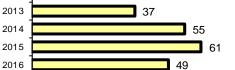
Kamiah Marshal

Population:	1,269
County:	Lewis

			Offe	enses	Arre	ests
		Group "A" Offenses	# Reported	# Cleared	Adult	Juvenile
		Murder	0	0	0	0
Offense Overview		Negligent Manslaughter	0	0	0	0
 Offense total 	68	Rape	0	0	0	0
 % change from 2015 	7.9	Robbery	0	0	0	0
 # of cleared offenses 	34	Aggravated Assault	4	2	2	0
 Percent cleared 	50.0	Burglary	9	3	2	0
		Larceny	14	6	3	0
 Group "A" Crime Rate 		Motor Vehicle Theft	6	0	0	0
per 100,000 population	5358.6	Arson	0	0	0	0
		Simple Assault	9	7	4	2
 Summary based reporting 	ig	Intimidation	3	2	1	0
crime rate per 100,000		Bribery	0	0	0	0
population is calculated		Counterfeiting/Forgery	0	0	0	0
for other state crime		Vandalism	3	1	0	0
comparisons only.	2600.5	Drug/Narcotics	7	7	4	0
		Drug Equipment	4	2	0	0
		Embezzlement	0	0	0	0
		Extortion/Blackmail	0	0	0	0
Arrest Overview		Fraud	2	0	0	0
 Arrest total 	49	Gambling	0	0	0	0
 % change from 2015 	-19.7	Kidnapping	2	1	0	0
 Adult arrest total 	46	Pornography	0	0	0	0
 Juvenile arrest total 	3	Prostitution	0	0	0	0
		Sodomy	0	0	0	0
 Arrest Rate per 		Sexual Assault w/Object	0	0	0	0
100,000 population	3861.3	Fondling	2	1	1	0
		Incest	0	0	0	0
		Statutory Rape	0	0	0	0
		Stolen Property	1	0	0	0
		Weapon Law Violation	2	2	0	0
		Total Group "A"	68	34	17	2







	Arrests		
Group "B" Arrests	Adult	Juvenile	
Bad Checks	0	0	
Curfew/Vagrancy	0	0	
Disorderly Conduct	1	0	
DUI	12	0	
Drunkenness	0	0	
Family Offense-nonviolent	0	0	
Liquor Law Violation	1	0	
Peeping Tom	0	0	
Runaways	0	0	
Trespass	2	0	
All Other Offenses	13	1	
Total Group "B"	29	1	

Agency/County Information

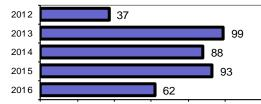
Agency 2016 Crime Report

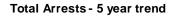
Lewis County Sheriff

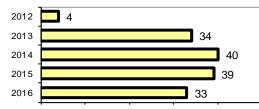
Population:	2,543
County:	Lewis

			Offe	enses	Arre	ests
		Group "A" Offenses	# Reported	# Cleared	Adult	Juvenile
		Murder	0	0	0	0
Offense Overview		Negligent Manslaughter	0	0	0	0
 Offense total 	62	Rape	0	0	0	0
 % change from 2015 	-33.3	Robbery	0	0	0	0
 # of cleared offenses 	28	Aggravated Assault	2	2	1	0
 Percent cleared 	45.2	Burglary	3	0	0	0
		Larceny	12	0	0	0
 Group "A" Crime Rate 		Motor Vehicle Theft	1	0	0	0
per 100,000 population	2438.1	Arson	0	0	0	0
		Simple Assault	13	8	3	0
 Summary based reporting 	ng	Intimidation	1	0	0	0
crime rate per 100,000		Bribery	0	0	0	0
population is calculated		Counterfeiting/Forgery	1	0	0	0
for other state crime		Vandalism	3	0	0	0
comparisons only.	707.8	Drug/Narcotics	11	7	8	0
		Drug Equipment	13	11	6	0
		Embezzlement	0	0	0	0
		Extortion/Blackmail	0	0	0	0
Arrest Overview		Fraud	2	0	0	0
 Arrest total 	33	Gambling	0	0	0	0
 % change from 2015 	-15.4	Kidnapping	0	0	0	0
 Adult arrest total 	33	Pornography	0	0	0	0
 Juvenile arrest total 	0	Prostitution	0	0	0	0
		Sodomy	0	0	0	0
 Arrest Rate per 		Sexual Assault w/Object	0	0	0	0
100,000 population	1297.7	Fondling	0	0	0	0
		Incest	0	0	0	0
		Statutory Rape	0	0	0	0
		Stolen Property	0	0	0	0
		Weapon Law Violation	0	0	0	0
		Total Group "A"	62	28	18	0

Total Offenses - 5 year trend







Agency/County Information

	Arrests		
Group "B" Arrests	Adult	Juvenile	
Bad Checks	0	0	
Curfew/Vagrancy	0	0	
Disorderly Conduct	1	0	
DUI	5	0	
Drunkenness	1	0	
Family Offense-nonviolent	0	0	
Liquor Law Violation	2	0	
Peeping Tom	0	0	
Runaways	0	0	
Trespass	0	0	
All Other Offenses	6	0	
Total Group "B"	15	0	

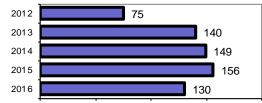
Agency 2016 Crime Report

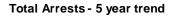
Lewis County Total

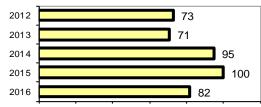
Population:	3,812
County:	Lewis

			Offenses		Arrests	
		Group "A" Offenses	# Reported	# Cleared	Adult	Juvenile
		Murder	0	0	0	0
Offense Overview		Negligent Manslaughter	0	0	0	0
 Offense total 	130	Rape	0	0	0	0
 % change from 2015 	-16.7	Robbery	0	0	0	0
 # of cleared offenses 	62	Aggravated Assault	6	4	3	0
 Percent cleared 	47.7	Burglary	12	3	2	0
		Larceny	26	6	3	0
 Group "A" Crime Rate 		Motor Vehicle Theft	7	0	0	0
per 100,000 population	3410.3	Arson	0	0	0	0
		Simple Assault	22	15	7	2
 Summary based reportin 	g	Intimidation	4	2	1	0
crime rate per 100,000		Bribery	0	0	0	0
population is calculated		Counterfeiting/Forgery	1	0	0	0
for other state crime		Vandalism	6	1	0	0
comparisons only.	1337.9	Drug/Narcotics	18	14	12	0
		Drug Equipment	17	13	6	0
		Embezzlement	0	0	0	0
		Extortion/Blackmail	0	0	0	0
Arrest Overview		Fraud	4	0	0	0
 Arrest total 	82	Gambling	0	0	0	0
 % change from 2015 	-18.0	Kidnapping	2	1	0	0
 Adult arrest total 	79	Pornography	0	0	0	0
 Juvenile arrest total 	3	Prostitution	0	0	0	0
		Sodomy	0	0	0	0
 Arrest Rate per 		Sexual Assault w/Object	0	0	0	0
100,000 population	2151.1	Fondling	2	1	1	0
		Incest	0	0	0	0
		Statutory Rape	0	0	0	0
		Stolen Property	1	0	0	0
		Weapon Law Violation	2	2	0	0
		Total Group "A"	130	62	35	2









Agency/County Information

	Arrests		
Group "B" Arrests	Adult	Juvenile	
Bad Checks	0	0	
Curfew/Vagrancy	0	0	
Disorderly Conduct	2	0	
DUI	17	0	
Drunkenness	1	0	
Family Offense-nonviolent	0	0	
Liquor Law Violation	3	0	
Peeping Tom	0	0	
Runaways	0	0	
Trespass	2	0	
All Other Offenses	19	1	
Total Group "B"	44	1	