Agency 2016 Crime Report

Shoshone Police Department

Population: 1,492 County: Lincoln

- Offense total 75
 % change from 2015 -16.7
 # of cleared offenses 30
- Percent cleared 40.0
- Group "A" Crime Rate per 100,000 population 5026.8
- Summary based reporting crime rate per 100,000 population is calculated for other state crime comparisons only.

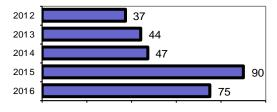
Arrest Overview

 Arrest total 	49
% change from 2015	-30.0
 Adult arrest total 	47
 Juvenile arrest total 	2

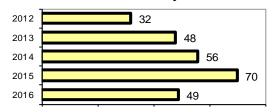
Arrest Rate per 100,000 population 3284.2

	Offenses		Arre	ests
Group "A" Offenses	# Reported	# Cleared	Adult	Juvenile
Murder	0	0	0	0
Negligent Manslaughter	0	0	0	0
Rape	0	0	0	0
Robbery	0	0	0	0
Aggravated Assault	4	3	3	0
Burglary	8	0	0	0
Larceny	8	1	1	0
Motor Vehicle Theft	0	0	0	0
Arson	0	0	0	0
Simple Assault	18	8	4	0
Intimidation	6	0	0	0
Bribery	0	0	0	0
Counterfeiting/Forgery	1	0	0	0
Vandalism	4	0	0	0
Drug/Narcotics	7	5	4	0
Drug Equipment	8	7	4	0
Embezzlement	0	0	0	0
Extortion/Blackmail	0	0	0	0
Fraud	3	1	1	0
Gambling	0	0	0	0
Kidnapping	1	1	1	0
Pornography	0	0	0	0
Prostitution	0	0	0	0
Sodomy	0	0	0	0
Sexual Assault w/Object	0	0	0	0
Fondling	0	0	0	0
Incest	2	2	1	0
Statutory Rape	0	0	0	0
Stolen Property	0	0	0	0
Weapon Law Violation	5	2	1	2
Total Group "A"	75	30	20	2

Total Offenses - 5 year trend



Total Arrests - 5 year trend



	Arrests	
Group "B" Arrests	Adult	Juvenile
Bad Checks	0	0
Curfew/Vagrancy	0	0
Disorderly Conduct	7	0
DUI	4	0
Drunkenness	0	0
Family Offense-nonviolent	0	0
Liquor Law Violation	5	0
Peeping Tom	0	0
Runaways	0	0
Trespass	0	0
All Other Offenses	11	0
Total Group "B"	27	0

Agency/County Information

page 188

Agency 2016 Crime Report

Lincoln County Sheriff

Population: 3,855 County: Lincoln

Offense (Overview
• Offense	total

 Offense total 	62
% change from 2015	-27.9
# of cleared offenses	56
 Percent cleared 	90.3

- Group "A" Crime Rate per 100,000 population 1608.3
- Summary based reporting crime rate per 100,000 population is calculated for other state crime comparisons only. 103.8

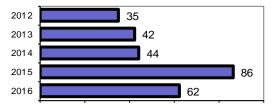
Arrest Overview

-36.5
43
4

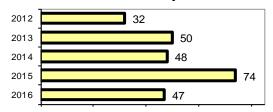
• Arrest Rate per 100,000 population 1219.2

	Offenses		Arre	ests
Group "A" Offenses	# Reported	# Cleared	Adult	Juvenile
Murder	0	0	0	0
Negligent Manslaughter	0	0	0	0
Rape	0	0	0	0
Robbery	0	0	0	0
Aggravated Assault	2	2	4	0
Burglary	0	0	0	0
Larceny	2	2	3	0
Motor Vehicle Theft	0	0	0	0
Arson	0	0	0	0
Simple Assault	19	15	9	1
Intimidation	3	2	1	0
Bribery	0	0	0	0
Counterfeiting/Forgery	0	0	0	0
Vandalism	0	0	0	0
Drug/Narcotics	19	19	19	3
Drug Equipment	15	15	0	0
Embezzlement	0	0	0	0
Extortion/Blackmail	0	0	0	0
Fraud	0	0	0	0
Gambling	0	0	0	0
Kidnapping	0	0	0	0
Pornography	1	0	0	0
Prostitution	0	0	0	0
Sodomy	0	0	0	0
Sexual Assault w/Object	0	0	0	0
Fondling	0	0	0	0
Incest	0	0	0	0
Statutory Rape	0	0	0	0
Stolen Property	0	0	0	0
Weapon Law Violation	1	1	0	0
Total Group "A"	62	56	36	4

Total Offenses - 5 year trend



Total Arrests - 5 year trend



	Arrests	
Group "B" Arrests	Adult	Juvenile
Bad Checks	0	0
Curfew/Vagrancy	0	0
Disorderly Conduct	0	0
DUI	6	0
Drunkenness	0	0
Family Offense-nonviolent	0	0
Liquor Law Violation	0	0
Peeping Tom	0	0
Runaways	0	0
Trespass	0	0
All Other Offenses	1	0
Total Group "B"	7	0

Agency 2016 Crime Report

Lincoln County Total

137

Population: 5,347 County: Lincoln

U	rrense	Overview	
•	Offens	e total	

% change from 2015# of cleared offensesPercent cleared62.8

• Group "A" Crime Rate per 100,000 population 2562.2

 Summary based reporting crime rate per 100,000 population is calculated for other state crime comparisons only.

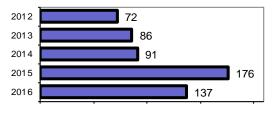
Arrest Overview

Arrest total 96
% change from 2015 -33.3
Adult arrest total 90
Juvenile arrest total 6

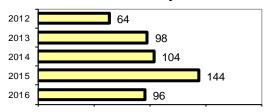
Arrest Rate per 100,000 population 1795.4

	Offenses		Offenses Arre	
Group "A" Offenses	# Reported	# Cleared	Adult	Juvenile
Murder	0	0	0	0
Negligent Manslaughter	0	0	0	0
Rape	0	0	0	0
Robbery	0	0	0	0
Aggravated Assault	6	5	7	0
Burglary	8	0	0	0
Larceny	10	3	4	0
Motor Vehicle Theft	0	0	0	0
Arson	0	0	0	0
Simple Assault	37	23	13	1
Intimidation	9	2	1	0
Bribery	0	0	0	0
Counterfeiting/Forgery	1	0	0	0
Vandalism	4	0	0	0
Drug/Narcotics	26	24	23	3
Drug Equipment	23	22	4	0
Embezzlement	0	0	0	0
Extortion/Blackmail	0	0	0	0
Fraud	3	1	1	0
Gambling	0	0	0	0
Kidnapping	1	1	1	0
Pornography	1	0	0	0
Prostitution	0	0	0	0
Sodomy	0	0	0	0
Sexual Assault w/Object	0	0	0	0
Fondling	0	0	0	0
Incest	2	2	1	0
Statutory Rape	0	0	0	0
Stolen Property	0	0	0	0
Weapon Law Violation	6	3	1	2
Total Group "A"	137	86	56	6

Total Offenses - 5 year trend



Total Arrests - 5 year trend



	Arrests	
Group "B" Arrests	Adult	Juvenile
Bad Checks	0	0
Curfew/Vagrancy	0	0
Disorderly Conduct	7	0
DUI	10	0
Drunkenness	0	0
Family Offense-nonviolent	0	0
Liquor Law Violation	5	0
Peeping Tom	0	0
Runaways	0	0
Trespass	0	0
All Other Offenses	12	0
Total Group "B"	34	0